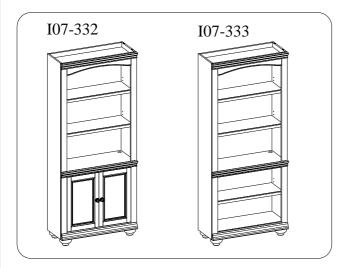


ASSEMBLY INSTRUCTIONS

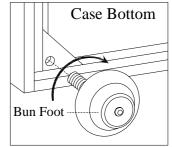
ITEM NO: I07-332-PEP/WBR Door Bookcase I07-333-PEP/WBR Open Bookcase

Thank you for purchasing this quality product. Be sure to check all packing material carefully for small parts that may come loose inside the carton during shipment.

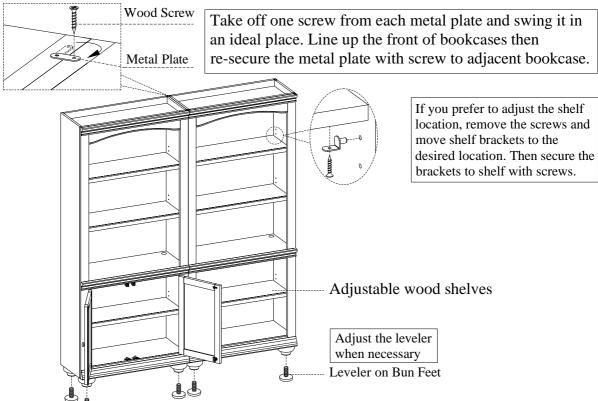


TOOLS REQUIRED (NOT PROVIDED)			
PHILLIPS SCREWDRIVER			
COMPONENTS LIST: I07-332			
No.	Description	Sketch	Quantity
1	Case		1 PC
2	Bun Foot	- ())	4 PCS
COMPONENTS LIST: I07-333			
No.	Description	Sketch	Quantity
1	Case		1 PC
2	Bun Foot	•	4 PCS

<u>STEP 1:</u> Put the bookcase backside down on a soft surface, Attach the bun feet to the bottom of bookcase. Return the bookcase to the upright position.



FUNCTIONALITY INSTRUCTION



BEFORE USING THIS PRODUCT PLEASE READ, UNDERSTAND, AND FOLLOW THESE INSTRUCTIONS. Save these instructions for future reference.

FOR INDOOR USE ONLY