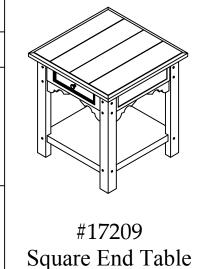


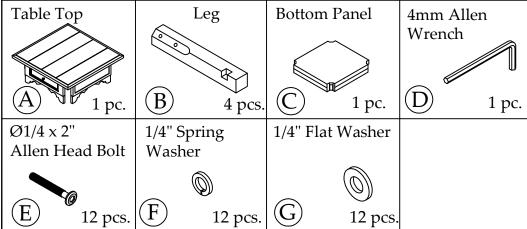
Grand Haven Occasional Tables Assembly Instructions

Page 1 of 2

Made in Viet Nam



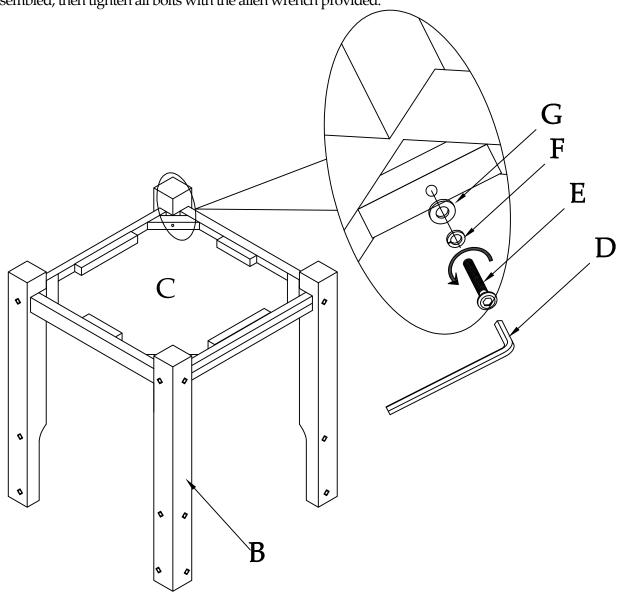
Components and Hardware List



Be sure to check all packing material carefully for small parts, which may have come loose inside the carton during shipment.

To prevent possible scratches and damage, this furniture should be assembled on a soft surface such as a blanket or carpet.

Note: All bolts should be left loose until the table is completely assembled, then tighten all bolts with the allen wrench provided.





Grand Haven Occasional Tables Assembly Instructions Page 2 of 2

Made in Viet Nam

