BALMORAL 77488

PALLISER®



STANDARD PREMIUM FOAM



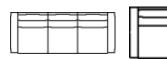
Visit Palliser.com to view all current product spec sheets

LEG	FRAME	SEATING COMFORT	FUNCTION	COVERS
Espresso Wood Leg	All Palliser frames are constructed from engineered wood products, hardwood or softwood; joints are pinned and glued for uniformity and strength.	Semi-attached back cushions with fibre filling Attached pillow top cushions with high resiliency foam core with a high loft fiber pillow top Back Suspension: 100% premium elastic webbing to provide consistent comfort and support. Seat Suspension: 100% premium elastic webbing, engineered to provide consistent comfort and endurance.	N/A	Leather Fabric

Measurements displayed here represent the standard for this series. Some pieces may vary. Options and Add-ons may have an upcharge.

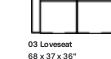
BALMORAL 77488

PALLISER[®]



01 Sofa 94 x 37 x 36" 239 x 93 x 91 cm

02 Chair 42 x 37 x 36" 106 x 93 x 91 cm IA: 26" / 67 cm



171 x 93 x 91 cm

04 Ottoman 27 x 19 x 19" 68 x 47 x 48 cm

_		
	h	
L 1		

07 LHF Loveseat 60 x 37 x 36" 153 x 93 x 91 cm

08 RHF Loveseat

153 x 93 x 91 cm

60 x 37 x 36"



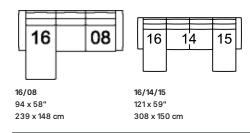
14 Armless Loveseat 53 x 37 x 36" 135 x 93 x 91 cm

15 RHF Chaise 35 x 59 x 36" 87 x 149 x 91 cm



16 LHF Chaise 35 x 59 x 36" 87 x 149 x 91 cm

POPULAR CONFIGURATIONS



DIMENSIONS

Seat Depth: 20" / 52 cm Seat Height: 20" / 52 cm Arm Depth: 36" / 92 cm Arm Height: 25" / 63 cm

Dimensions shown as Width x Depth x Height.

Dimensions are correct at the time of printing and are subject to change without notice. Actual measurements for each item may vary from what is shown here. Please allow up to a +/- 1 inch difference. Availability may vary by region.