





STANDARD FEATURES

- Available in 30", 36", and 42" widths
- MarquiseTM paneled fold-down side shelves for extra work space
- 2-door or 1-door + 2-drawer configurations
- Recessed MarquiseTM accented panels with commercial grade handles






• Full extension drawer slides with soft close capability

- Soft close door hinges with alignment adjustability
- Commercial grade gray casters with 360 degrees of maneuverability for the smoothest cart movement









OPTIONS & ACCESSORIES

- Optional 12" side mount double side burner with DiamondCutTM grate and stainless steel cover with 20,000 Btu/hour brass front burner and 10,000 Btu/hour brass rear burner
- Twelve (12) Hestan signature color finishes
- Carbon Fiber Vinyl Cover





30" Tower Cart Options





36" Tower Cart Options





42" Tower Cart Options



All Models Shown With Side Burners





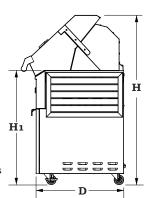


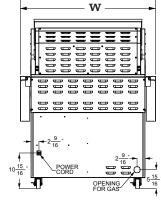




All Models	Description	Overall Dims W(in.) x D(in.) x H(in.)	H1 (in.) cart only	with Side Burner (W in.)	w/ Side Burner and Side Shelf (W in.)
GCD30	30" Double Door Tower Cart	36- ¹³ / ₁₆ 27- ¹³ / ₁₆ 53- ⁵ / ₈	36- ¹ /16	45- ³ /8	48- ³ /4
GCR30	30" Door and Drawer Tower Cart	36- ¹³ / ₁₆ 27- ¹³ / ₁₆ 53- ⁵ / ₈	36- ¹ /16	45-3/8	48- ³ /4
GCD ₃ 6	36" Double Door Tower Cart	42-13/16 27-13/16 53-5/8	36- ¹ /16	51- ³ /8	54- ³ /4
GCR ₃ 6	36" Door and Drawer Tower Cart	42-13/16 27-13/16 53-5/8	36- ¹ /16	51- ³ /8	54- ³ /4
GCR42	42" Door and Drawer Tower Cart	48-13/16 27-13/16 53-5/8	36- ¹ /16	57- ^{3/} 8	60- ³ /4

Hestan Outdoor products are approved for outdoor use only. Hestan Commercial Corporation reserves the right to change materials and specifications without notice.











phone 888.905.7463

3375 E. La Palma Ave., Anaheim, CA 92806