# NZ36K6430RS

## 36" Electric Cooktop

### **Features**

- Wi-Fi Connectivity
- Flexible Cooktop:
  - -Triple Element (12"/9"/6")
  - Dual Element (9"/6" Rapid Boil™)
  - Two Single Elements (7")
  - Single Melt Element (6")
- 10 kW Total Power
- ADA Compliant

## Convenience

- Hot Surface Indicator Light
- Easy-To-Clean Glass, Ceramic Cooktop
- Dishwasher-Safe Knobs









Rapid Boil™

**LED Illuminated Backlit Knobs** 

#### **Available Colors**



Stainless Steel (shown)



Black Stainless Steel

## Signature Features

#### RAPID BOIL™

• Up to 3.3 kW power element offers intense heat and precise control to quickly boil water or maintain a low even simmer.

#### **FLEXIBLE COOKTOP**

• Whether you're boiling water, melting chocolate or simmering sauce, there's an element for your needs.

#### LED ILLUMINATED BACKLIT KNOBS

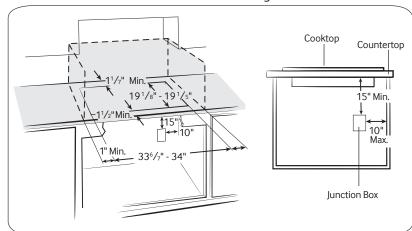
• Visually lets you know your cooktop is on, even at a distance.

# NZ36K6430RS

36" Electric Cooktop

## **Installing Your Cooktop**

Can be installed over a single oven.



#### **Total Power**

10.5 kW

#### **Power Source**

240V / 60 Hz / 40A

### Electric Cooktop

- Left Front: 7", 1.5 kW
- Left Rear: 7", 1.5 kW
- Right Front: 9"/6", 3.3 kW (Rapid Boil™)
- Right Rear: 6", 1.2 kW (Melt)
- Center: 12"/9"/6", 3 kW

## Warranty

One (1) Year All Parts and Labor

Five (5) Years Parts Warranty for Glass Cooktop and Radiant Heater

## Product Dimensions & Weight (WxHxD)

Outside (Max) Cooktop Dimensions:

36" x 5 1/10" x 21 1/4"

Cooktop Cut-Out Dimensions:

33<sup>6</sup>/<sub>7</sub>" 5<sup>1</sup>/<sub>10</sub>" x 19<sup>1</sup>/<sub>8</sub>"

Weight: 41.2 lbs.

## Shipping Dimensions & Weight (WxHxD)

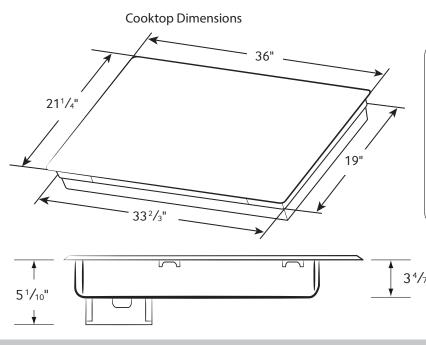
Dimensions:

 $40^{3}/_{16}$ " x  $9^{1}/_{16}$ " x  $25^{1}/_{16}$ "

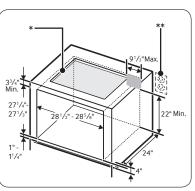
Weight: 50.7 lbs.

Color	Model #	UPC Code
Stainless Steel	NZ36K6430RS	887276183213
Black Stainless Steel	NZ36K6430RG	887276183527

## **Dimensions**



## **Cut-Out Dimensions of Countertop**



- \* See built-in oven installation for complete installation instructions.

  See label on top of approved built-in oven models.
- \*\* Refer to installation manual of oven.