

Regency Page 2 of 3 Riverside Home Office Made in Viet Nam FURNITURE Assembly Instructions email: info@riverside-furniture.com 64332 L-Desk And Return Step 5 (G x 3) (J) Step 6 (Hx2)

Step 7

(Fx8)



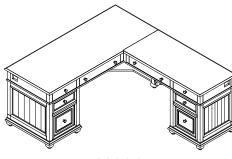
Riverside <u>FURNITURE</u> email: info@riverside-furniture.com

> ⚠ WARNING Pinch Point.

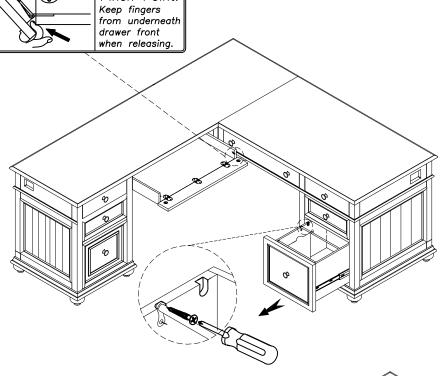
Home Office Assembly Instructions

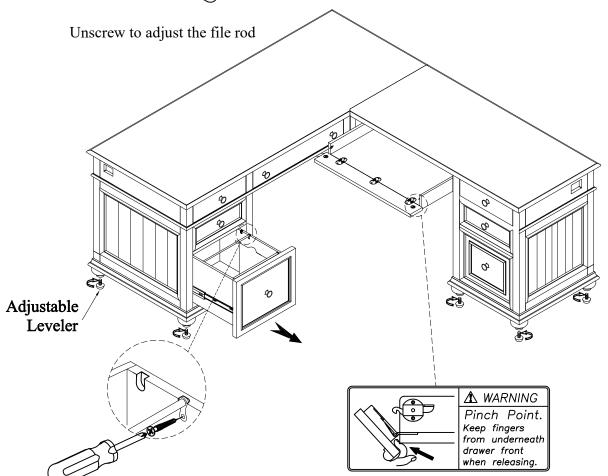
Regency

Made in Viet Nam



64332 L-Desk And Return





Unscrew to adjust the file rod

The levelers in the bottom of the Bun Feet can be adjusted if necessary to compensate for uneven flooring