email: info@riverside-furniture.com

Intrigue Home Office Assembly Instructions

Made in Viet Nam

Page 1 of 1

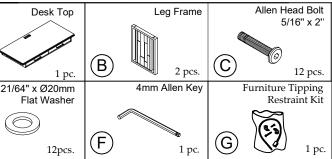
Warning:

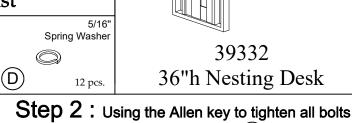
(A)

E)

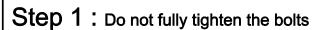
- Be sure to check all packing material carefully for small parts, which may have come loose inside the carton during shipment.
- To prevent possible scratches and damage, this furniture **MUST BE ASSEMBLED BY TWO PEOPLE** on a soft surface such as blanket or carpet.

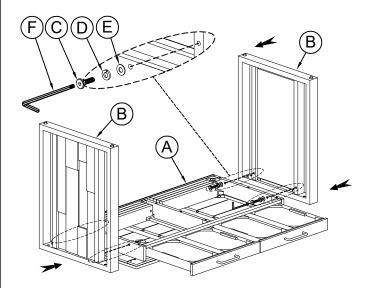
Components and Hardware List

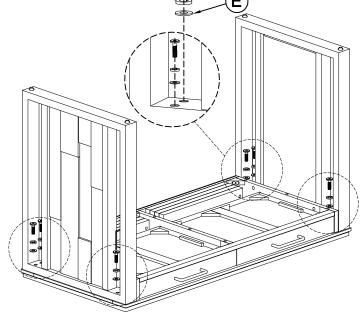




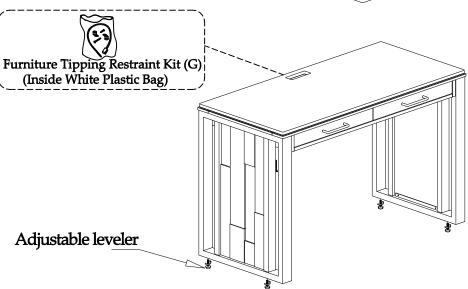








Step 3



For product and personal safety, a Furniture Tipping Restraint kit has been included with this unit which can help to minimize the risk of the unit accidentally tipping forward, if used and properly installed per the kit manufacturer's instructions.