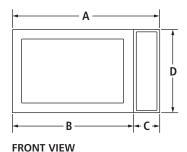
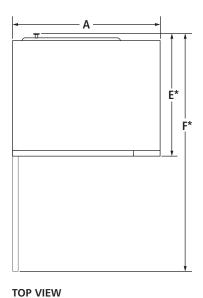
# BUILT-IN/COUNTERTOP MICROWAVE OVEN WITH CONVECTION JMC3415ES – 24%" x 141/4" x 191/8"

## **PRODUCT DIMENSIONS**





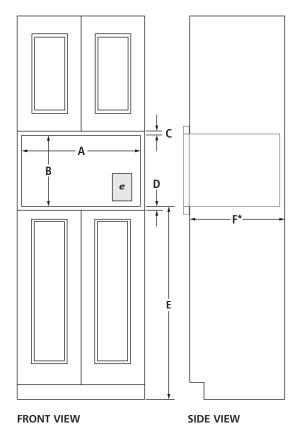
	F*————————————————————————————————————	
		D
SIDE VIEW		

MOI	MODEL # JMC34		15ES	
		in	cm	
Α	Overall width	245/8	62.5	
В	Width of door	201/8	51.1	
C	Width of control panel	43//8	11.1	
D	Overall height Bottom of door to top of housing	141/4	36.2	
	With feet for countertop usage	14%16	37.0	
E*	Overall depth with door	191/8	48.6	
F*	Depth with door open 90°	381//8	96.8	

<sup>\*</sup> Includes 1½" addition for white spacer and back plate emboss. The spacer is used to ensure the oven has adequate space from back wall when installed for airflow purposes.

# BUILT-IN/COUNTERTOP MICROWAVE OVEN WITH CONVECTION JMC3415ES – 245/8" x 141/4" x 191/8"

### OPENING/CLEARANCE DIMENSIONS



MO	DEL#	JMC3415ES			
		30-inch Installation		27-inch Installation	
		in	cm	in	cm
Α	Width of cutout	29½- 29½	74.3- 74.9	26½- 26½	66.7- 67.3
В	Height of cutout (minmax.)	18 <sup>13</sup> / <sub>16</sub> -	47.8- 48.4	18 <sup>13</sup> / <sub>16</sub> -	47.8- 48.4
С	Top of cutout to bottom of upper cabinet (min.)	1	2.5	1	2.5
D	Bottom of cutout to top of single oven (min.)	3	7.6	3	7.6
D	Bottom of cutout to top of cabinet door (min.)	1 1/2	3.8	1 1/2	3.8
E	Minimum height from bottom of cutout to floor	36	91.4	36	91.4
F*	Depth of cutout (min.)	211/2	54.6	211/2	54.6
e	Recommended electrical connection location				

<sup>\*</sup> Depth requirements depend upon receptacle and its location within or outside of recommended region. See installation guide for more details.

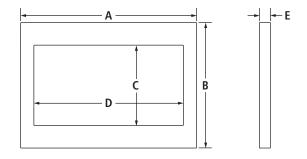
## **ELECTRICAL REQUIREMENTS**

115-120 volt, 60 Hz, AC only, 15- or 20-amp fused, electrical supply is required. A time-delay fuse or dedicated circuit is recommended. Do not use an extension cord.

#### **VENTING REQUIREMENTS**

If microwave oven is built in, a trim kit is required for proper ventilation.

#### TRIM KIT DIMENSIONS



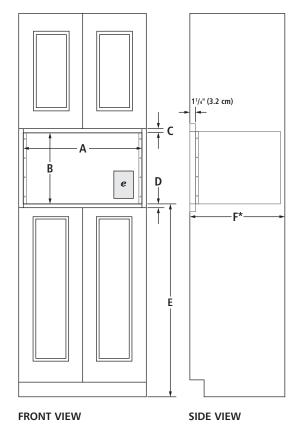
		MKC3150ES		MKC3157ES	
		in	cm	in	cm
Α	Overall width	29¾	75.6	26¾	67.9
В	Overall height	201//8	51.1	201//8	51.1
С	Height of opening	147/16	36.7	147/16	36.7
D	Width of opening	24¾	62.9	243/4	62.9
Е	Depth of frame	1 1/4	3.2	1 1/4	3.2

NOTE: Trim kit frame extends approximately ½"-3½" (1.3-1.9 cm) above and below the cutout opening.



# BUILT-IN/COUNTERTOP MICROWAVE OVEN WITH CONVECTION - FLUSH INSTALLATION JMC3415ES - 245/8" x 141/4" x 191/8"

## OPENING/CLEARANCE DIMENSIONS



MO	DEL#	JMC3415ES			
		30-inch Installation		27-inch Installation	
		in	cm	in	cm
Α	Width of cutout	30- 30 <sup>1</sup> / <sub>4</sub>	76.2- 76.8	27- 27 <sup>1</sup> / <sub>4</sub>	68.6- 69.2
В	Height of cutout (recommended-max.)	22 <sup>1</sup> / <sub>16</sub> - 22 <sup>5</sup> / <sub>8</sub>	57.3- 57.5	22 <sup>9</sup> / <sub>16</sub> - 22 <sup>5</sup> / <sub>8</sub>	57.3- 57.5
С	Top of cutout to bottom of upper cabinet (min.)	1	2.5	1	2.5
D	Bottom of cutout to top of single oven (min.)	3	7.6	3	7.6
D	Bottom of cutout to top of cabinet door (min.)	11/2	3.8	1 1/2	3.8
E	Minimum height from bottom of cutout to floor	36	91.4	36	91.4
F*	Depth of cutout (min.)	23	58.4	23	58.4
e	Recommended electrical connection location				

<sup>\*</sup> Depth requirements depend upon receptacle and its location within or outside of recommended region. See installation guide for more details.

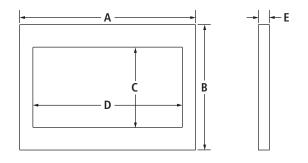
## **ELECTRICAL REQUIREMENTS**

115-120 volt, 60 Hz, AC only, 15- or 20-amp fused, electrical supply is required. A time-delay fuse or dedicated circuit is recommended. Do not use an extension cord.

## **VENTING REQUIREMENTS**

If microwave oven is built in, a trim kit is required for proper ventilation.

### TRIM KIT DIMENSIONS



		MKC4150ES		MKC4	157ES
		in	cm	in	cm
Α	Overall width	29¾	75.6	26¾	67.9
В	Overall height	201//8	51.1	201//8	51.1
C	Height of opening	147/16	36.7	147/16	36.7
D	Width of opening	24¾	62.9	24¾	62.9
Е	Depth of frame	1 1/4	3.2	1 1/4	3.2

