## Café<sup>™</sup> 36" Smart Dual-Fuel Commercial-Style Range with 6 Burners (Natural Gas)

C2Y366P2TS1 / C2Y366P3TD1 / C2Y366P4TW2





#### ALSO AVAILABLE IN

C2Y366P2TS1 Stainless Steel with Brushed Stainless handle and knobs



C2Y366P3TD1 Matte Black with Brushed Stainless handle and knobs



#### **FEATURES & BENEFITS**

Versatile Cooktop - The versatile cooktop on this commercial-style range features an entire arsenal of burners that give you the right amount of heat and control to perfectly cook anything from delicate sauces to expertly seared meats.

Caterer Oven - A large capacity oven fits a full-size catering pan and has three racks, large 8-pass bake and broil elements for even heat coverage and Precision Oven modes to help guarantee results for meals of any size.

Color-Matched Manifold with LCD Control - Get a coordinated look with a manifold that matches the range's finish and an LCD control panel that provides information like oven and probe temperatures and cooking time for perfect cooking results.

Superior Heat Distribution - The industry-exclusive Inspiral burner swirls the cooktop flame under cookware to more evenly spread heat from the center to the edges.

Multi-Ring Burner - A versatile burner offers different-sized flame rings on a single burner element, so it's like having multiple burners in one.

Two Griddle Burners - Cook more at once with two 12,000-BTU powerful burners that can be used together or separately with an optional griddle grill accessory.

Two High-Heat Burners - Boil water quickly with two 18,000-BTU Power Boil burners that give you more cooking power.

Three Baking Racks - Cook more at once with two enamel low-profile racks and one partially extended rack.

#### **WIFI-ENABLED FEATURES**

Built-in WiFi - This smart oven features WiFi connection so you can control oven functions with the SmartHQ app on your smart device.

Precision Oven Modes - Simplify the cooking process with precision oven modes that automatically track progress, make time and temperature adjustments, and work with the SmartHQ $^{\sim}$  app.

Precision Temperature Probe - An innovative temperature probe that helps you achieve the perfect level of doneness for oven favorites.

No-Preheat Air Fry - Cook healthier, crispier versions of your favorite foods in less time, thanks to an air fryer right in your oven that doesn't require preheating, a basket or a special tray.

Enhanced Shabbos Mode – The Shabbos Keeper connects to your range to automatically enable Shabbos compatible modes each week and before every holiday (Shabbos Keeper sold separately, visit www.zmantechnologies.com for details). WiFi connection via the SmartHQ app required for initial setup.

## **FEATURES**

FEATURES		
Configuration	6 Burners	
Cooking Technology	Convection	
Oven Cleaning Type	Self-Clean with Steam Clean Option	
Burner - Left Front	21,000 BTU Multi-ring Burner	
Burner - Left Rear	18,000 BTU	
Burner - Right Front	10,000 BTU	
Burner - Right Rear	18,000 BTU	
Burner - Center	12,000 BTU Front / 12,000 BTU Rear	
Cooktop Burner Type	Sealed	
Cooktop Surface	Porcelain-Enamel Gray	
Dishwasher Safe Knobs	Yes	
Control Location	Front controls	
Control Type	Digital Temperature Display with Timer Display	
Valves (Degree of Turn)	270	
WiFi-Enabled Features	Remote Oven Control Remote Notifications Scan-to-Cook Voice Control Precision Cooking Modes No Preheat Air Fry Meat Probe (App-Based func)	
Connected Integrations	Amazon Alexa DiGiorno Drop IFTTT Innit Sonos The Google Assistant	
Range Control Features	Audible Preheat Signal Auto Oven Shut-Off	
	Auto Self Clean Chef Connect Delay Clean Option Electronic Timer Front Controls In-Oven Broiling Oven "ON" Light Self-Clean Cool Down Time Display Temperature Probe Sabbath Mode: Shabbos Keeper required, sold separately	
Oven Cooking Modes	Chef Connect Delay Clean Option Electronic Timer Front Controls In-Oven Broiling Oven "ON" Light Self-Clean Cool Down Time Display	
Oven Cooking Modes  Oven Features	Chef Connect Delay Clean Option Electronic Timer Front Controls In-Oven Broiling Oven "ON" Light Self-Clean Cool Down Time Display Temperature Probe Sabbath Mode: Shabbos Keeper required, sold separately Convection Bake Multi/Single Rack Convection Broil Hi/Lo Convection Roast Proof	
	Chef Connect Delay Clean Option Electronic Timer Front Controls In-Oven Broiling Oven "ON" Light Self-Clean Cool Down Time Display Temperature Probe Sabbath Mode: Shabbos Keeper required, sold separately Convection Bake Multi/Single Rack Convection Broil Hi/Lo Convection Roast Proof Warming  8-Pass Broil Element	
Oven Features	Chef Connect Delay Clean Option Electronic Timer Front Controls In-Oven Broiling Oven "ON" Light Self-Clean Cool Down Time Display Temperature Probe Sabbath Mode: Shabbos Keeper required, sold separately Convection Bake Multi/Single Rack Convection Broil Hi/Lo Convection Roast Proof Warming 8-Pass Broil Element Hidden bake	
Oven Features  Cooktop Burner Grate Features	Chef Connect Delay Clean Option Electronic Timer Front Controls In-Oven Broiling Oven "ON" Light Self-Clean Cool Down Time Display Temperature Probe Sabbath Mode: Shabbos Keeper required, sold separately Convection Bake Multi/Single Rack Convection Broil Hi/Lo Convection Roast Proof Warming 8-Pass Broil Element Hidden bake Continuous Grates	
Oven Features  Cooktop Burner Grate Features Cooktop Burner Grate Material	Chef Connect Delay Clean Option Electronic Timer Front Controls In-Oven Broiling Oven "ON" Light Self-Clean Cool Down Time Display Temperature Probe Sabbath Mode: Shabbos Keeper required, sold separately Convection Bake Multi/Single Rack Convection Broil Hi/Lo Convection Roast Proof Warming 8-Pass Broil Element Hidden bake Continuous Grates Heavy Cast	
Oven Features  Cooktop Burner Grate Features Cooktop Burner Grate Material Cleaning Time	Chef Connect Delay Clean Option Electronic Timer Front Controls In-Oven Broiling Oven "ON" Light Self-Clean Cool Down Time Display Temperature Probe Sabbath Mode: Shabbos Keeper required, sold separately Convection Bake Multi/Single Rack Convection Broil Hi/Lo Convection Roast Proof Warming 8-Pass Broil Element Hidden bake Continuous Grates Heavy Cast Variable with Delay Clean Option	
Oven Features  Cooktop Burner Grate Features Cooktop Burner Grate Material Cleaning Time Self-Clean Oven Door Lock	Chef Connect Delay Clean Option Electronic Timer Front Controls In-Oven Broiling Oven "ON" Light Self-Clean Cool Down Time Display Temperature Probe Sabbath Mode: Shabbos Keeper required, sold separately Convection Bake Multi/Single Rack Convection Broil Hi/Lo Convection Roast Proof Warming 8-Pass Broil Element Hidden bake Continuous Grates Heavy Cast Variable with Delay Clean Option Automatic 1 Self-Clean Roller Rack 2 Self-Clean Flat Oven Racks	
Oven Features  Cooktop Burner Grate Features Cooktop Burner Grate Material Cleaning Time Self-Clean Oven Door Lock Oven Rack Features	Chef Connect Delay Clean Option Electronic Timer Front Controls In-Oven Broiling Oven "ON" Light Self-Clean Cool Down Time Display Temperature Probe Sabbath Mode: Shabbos Keeper required, sold separately Convection Bake Multi/Single Rack Convection Broil Hi/Lo Convection Roast Proof Warming 8-Pass Broil Element Hidden bake Continuous Grates Heavy Cast Variable with Delay Clean Option Automatic 1.Self-Clean Roller Rack 2 Self-Clean Flat Oven Racks 5 Rack Positions	
Oven Features  Cooktop Burner Grate Features Cooktop Burner Grate Material Cleaning Time Self-Clean Oven Door Lock Oven Rack Features  Fuel Type	Chef Connect Delay Clean Option Electronic Timer Front Controls In-Oven Broiling Oven "ON" Light Self-Clean Cool Down Time Display Temperature Probe Sabbath Mode: Shabbos Keeper required, sold separately Convection Bake Multi/Single Rack Convection Broil Hil/Lo Convection Roast Proof Warming 8-Pass Broil Element Hidden bake Continuous Grates Heavy Cast Variable with Delay Clean Option Automatic 1 Self-Clean Roller Rack 2 Self-Clean Flat Oven Racks 5 Rack Positions 240V Electric and Natural Gas	
Oven Features  Cooktop Burner Grate Features Cooktop Burner Grate Material Cleaning Time Self-Clean Oven Door Lock Oven Rack Features  Fuel Type Ignition System	Chef Connect Delay Clean Option Electronic Timer Front Controls In-Oven Broiling Oven "ON" Light Self-Clean Cool Down Time Display Temperature Probe Sabbath Mode: Shabbos Keeper required, sold separately Convection Bake Multi/Single Rack Convection Broil Hi/Lo Convection Roast Proof Warming 8-Pass Broil Element Hidden bake Continuous Grates Heavy Cast Variable with Delay Clean Option Automatic 1 Self-Clean Roller Rack 2 Self-Clean Flat Oven Racks 5 Rack Positions 240V Electric and Natural Gas Electronic w/Auto Reignition	

## **CAPACITY**

0.11.10.1.1	
Total Capacity (cubic feet)	5.75 cu ft

# Café<sup>™</sup> 36" Smart Dual-Fuel Commercial-Style Range with 6 Burners (Natural Gas)

C2Y366P2TS1 / C2Y366P3TD1 / C2Y366P4TW2



### **ACCESSORIES**

LP Conversion Kits	Included WB28X39728: High Altitude Natural Gas WB28X39729: High Altitude LP
Griddle	UXPRRGG: Reversible grill/griddle
Backsplash	UX12B36PSS: 12" Backsplash UXADJB36PSS: 36" Backsplash with shelf
Toe Kicks	CXPR6TKPMWS: 36" Matte White toe kick CXPR6TKPMDS: 36" Matte Black toe kick CXPR6TKPMSS: 36" Stainless Steel toe kick

#### **WEIGHTS & DIMENSIONS**

Cabinet Opening	36 in
Depth with Door Open	48-1/4 in
Approximate Shipping Weight	462 lb
Net Weight	417 lb
Overall Height	35-1/4 in
Height to Cooking Surface (in.)	35-1/4 - 36-3/4
Overall Width	35-7/8 in
Cabinet Width	36 in
Overall Depth	31-1/8 in
Depth Without Handle	29-3/8 in
Oven Interior Dimensions (W x H x D) (in.)	28-1/4 x 16-3/8 x 21-3/8

#### **APPEARANCE**

Color Appearance	Matte White
Cooktop Burner Grate Color	Matte Black
Oven Door Features	Big Clear View Oven Window
Handle Design	Café
Control Knobs	Brushed Bronze; Dishwasher Safe; Commercial-Style

#### **POWER / RATINGS**

Amp Rating at 208V	30
Amp Rating at 240V	30
Bake/Broil Wattage - Main Oven	2700/4000W
Top Burner BTU Rating - LP (000's BTU's)	(1) 18.0; (2) 15.0; (2) 12.0; (1) 9.1
Top Burner BTU Rating - Nat. Gas (000's BTU's)	(1) 21.0; (2) 18.0; (2) 12.0; (1) 10.0
Volts/Hertz/Amps	240V; 30A
Power Connection	Power Cord - Included
Convection Wattage	2500W

### WARRANTY

Parts warranty	Limited 1-year entire appliance
Labor warranty	Limited 1-year entire appliance
Warranty notes	See written warranty for full details

#### **DIMENSIONS AND INSTALLATION**

**Electrical Requirements:** Ranges must be hooked up to a 208/240V, 60Hz properly grounded dedicated circuit protected by a 30-amp circuit breaker or time-delay fuse.

**Gas Pressure Regulator:** You must use the gas pressure regulator supplied with this range. For proper operations the inlet pressure to the regulator should be as follows:

Natural Gas:

Minimum pressure: 6" of Water Column Maximum pressure: 13" of Water Column

Propane (LP) Gas:

Minimum pressure: 11" of Water Column Maximum pressure: 13" of Water Column See installation instructions for more details

**Optional Backsplash Accessories:** The range requires a 12" minimum clearance to a vertical combustible surface at the rear. A backsplash is required for installations with less than 12" clearance. The following backsplash accessories are available, or a custom, non-combustible backsplash can be used.

Order one with a 36"-wide range backsplash

UX12B36PSS - 12" backsplash

UXADJB36PSS - 30"-36" adjustable-height backsplash with warming shelf

**NOTE:** Commercial-style ranges offer a number of choices in size and cooktop configurations. All commercial-style ranges ranges are factory set for natural gas. Conversion kits are included with the range. High Altitude Natural Gas: WB28X39728; High Altitude LP: WB28X39729 are also available. The kits must be installed by a qualified service technician at additional cost.

**Installation Information:** Before installing, consult installation instructions packed with product or online at geappliances.com for current dimensional data.

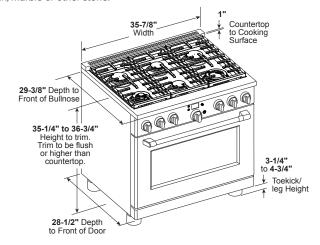
A suitable 36" or wider vent hood is required for installation over ranges with a grill and recommended for all other ranges. Advance Planning: Refer to dimensional drawings for appropriate placement and necessary clearances when planning the installation.

**Advance Planning:** Refer to dimensional drawings for appropriate placement and necessary clearances when planning the installation.

- Working areas adjacent to the range should have 18" minimum clearance between countertop and cabinet bottom.
- Clearance between range and side wall or combustible material must be at least 12" on each side.
- Installation must conform with local codes. In the absence of local codes, the range must comply with the National Fuel Gas Code, ANSI Z223.1-1990.

**WARNING:** Installations without a hood require 48" minimum to combustibles. A custom hood installation with exposed horizontal combustible surfaces must have an Auto-On feature. Refer to hood installation instructions for specific hood clearances.

The surface of the entire back wall above the range and below the hood must be covered with a non-combustible material such as metal, ceramic tile, brick, marble or other stone.



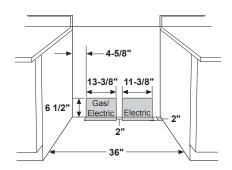
# Café<sup>™</sup> 36" Smart Dual-Fuel Commercial-Style Range with 6 Burners (Natural Gas)

C2Y366P2TS1 / C2Y366P3TD1 / C2Y366P4TW2

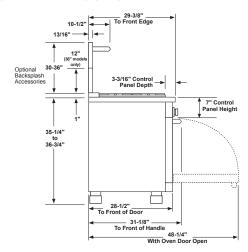


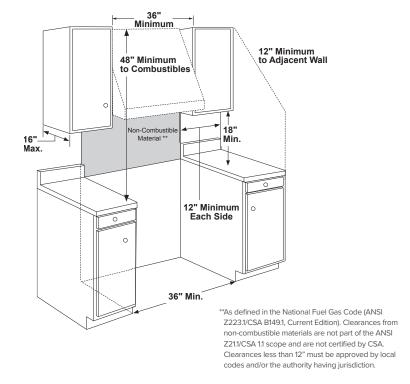
## **DIMENSIONS AND INSTALLATION**

#### UTILITY LOCATIONS



#### SIDE VIEW WITH BACKSPLASH





### **ADDITIONAL CLEARANCES**

Allow 12" minimum clearance to an adjacent wall on each side. Working areas adjacent to the rangetop should have 18" minimum clearance between countertop and the bottom of the wall cabinet.

### **ADDITIONAL ACCESSORIES**



CXPR6HKPTBZ Brushed Bronze 1 handle, 8 knobs (standard on Matte White)



CXPR6HKPTSS Brushed Stainless 1 handle, 8 knobs (standard on Matte Black)



UXADJB36PSS 30"-36"H Stainless Steel Adjustable Height Backsplash with Shelf



UX12B36PSS 12"H Stainless Steel Backsplash



UXPRRGG Grill/Griddle Accessory





CXPR6HKPTBT Brushed Black 1 handle, 8 knobs



CXPR6HKPTCU Brushed Copper 1 handle, 8 knobs



CXPR6TKPMWS Matte White Toe Kick



CXPR6TKPMDS Matte Black Toe Kick



CXPR6TKPMSS Stainless Steel Toe Kick