QUICK REFERENCE GUIDE GAS RANGE WORKTOP

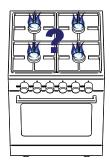


TO COOK BEAUTIFULLY bertazzoni.com

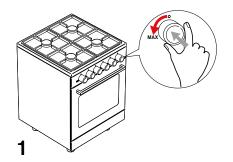
How do I turn on my gas surface burners?



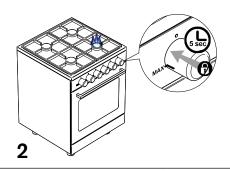
Aim your phone camera to this code and visualize these instructions on your phone

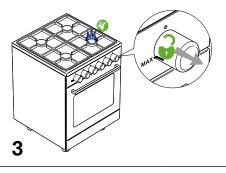


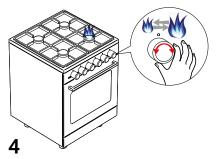
Press knob for desired burner all the way in while rotating to MAX position. Spark plugs will start to tick and gas will flow to the burner selected.



Once burner is lit, continue to keep knob pressed in for 5 seconds.







Rotate knob to desired cooking level.

After 5 seconds, release the knob, flame will

continue to burn.

QUICK REFERENCE GUIDE GAS RANGE OVEN



TO COOK BEAUTIFULLY bertazzoni.com

