MOLF

DF48450DG/S/P



FEATURES

Wolf's patented gas dual-stacked, sealed burner design provides precise high-to-low temperature control and a spark ignition system that reignites the burner automatically

Wolf's Dual VertiCross™ convection system provides reliably even heat, reduces hot and cold spots, and enables consistent multi-rack cooking

Gourmet Mode features nearly 50 presets that automatically control the oven to ensure delicious results

Ten cooking modes, including Bake, Broil, Convection, Convection Roast, Dehydrate, Gourmet, Proof, Roast, Stone, and Warm, were developed by Wolf chefs to maximize the performance of your oven

The redesigned 30,000 Btu double griddle features even, precise heat, handling breakfast with equal finesse as seared burgers and stir-fried vegetables

Four dual-stacked burners produce up to 20,000 Btu for fast boils and intense sears and 300 Btu for true simmers and worry-free melts

For improved temperature control and safety, the spark ignition system reignites burners automatically

The full-color touch screen is intuitive and easy to read, discreetly hiding away when not in use

LED backlit control knobs illuminate when in use, indicating which burners are active

The oven offers self-clean, delayed start, timed cook, and Sabbath features

The temperature probe alerts you when your dish has reached the desired temperature

The oven's Wi-Fi enabled feature lets you remotely preheat, select modes, and adjust oven temperature from your mobile device

Create a cohesive look in your kitchen with the range's stainless steel construction, pro style handles, and choice of iconic red, black, or brushed stainless knobs

ACCESSORIES

18" Broiler Pan

18" Full-Extension Ball-Bearing Oven Rack

18" Standard Oven Rack

2-Burner Wok Grate

22" Cutting Board

30" Broiler Pan

30" Full-Extension Ball-Bearing Oven Rack

30" Premier Baking Sheet

30" Standard Oven Rack

48" and 60" Dual Fuel Black Knobs

48" and 60" Dual Fuel Stainless Steel Knobs

Bake Stone Kit

Filler Trim

Griddle Cleaning Kit

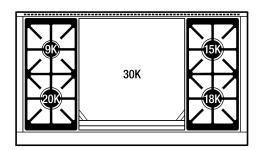








TOP CONFIGURATION



RANGETOP SPECIFICATIONS

- 1 9,200 Btu burner
- 1 15.000 Btu burner
- 1 18,000 Btu burner
- 1 20,000 Btu burner
- 1 30,000 Btu (26,000 Btu LP) Double-wide Griddle
- Stainless-steel griddle cover
- · Stainless-steel island trim riser included

| Griddle Cleaning Pads |
|---|
| Griddle Cleaning Solution |
| Temperature Probe |
| 30" Black Knobs |
| 30" Red Knobs |
| 30" Stainless Steel Knobs |
| 36" Black Knobs |
| 36" Red Knobs |
| 36" Stainless Steel Knobs |
| 48" and 60" Black Knobs |
| 48" and 60" Red Knobs |
| 48" and 60" Stainless Steel Knobs |
| 2 1/2" Rear Caster Covers |
| 3" Rear Caster Covers |
| 3 1/2" Rear Caster Covers |
| 4" Rear Caster Covers |
| 4 1/2" Rear Caster Covers |
| 3 3/4" (95) Front Leg Covers |
| 3 1/2" Front leg covers |
| 4" Front leg covers |
| 4 1/2" Front leg covers |
| 2 1/2" Stainless Steel Kickplate |
| 3" Stainless Steel Kickplate |
| 3 1/2" Stainless Steel Kickplate |
| 4" Stainless Steel Kickplate |
| 4 1/2" Stainless Steel Kickplate |
| 2 1/2" Stainless Steel Kickplate |
| 3" Stainless Steel Kickplate |
| 3 1/2" Stainless Steel Kickplate |
| 4" Stainless Steel Kickplate |
| 4 1/2" Stainless Steel Kickplate |
| 2 1/2" Stainless Steel Kickplate |
| 3" Stainless Steel Kickplate |
| 3 1/2" Stainless Steel Kickplate |
| 4" Stainless Steel Kickplate |
| 4 1/2" Stainless Steel Kickplate |
| 2 1/2" Stainless Steel Kickplate |
| 3" Stainless Steel Kickplate |
| 3 1/2" Stainless Steel Kickplate |
| 4" Stainless Steel Kickplate |
| 4 1/2" Stainless Steel Kickplate |
| 5" and 10" stainless steel risers, and 20" riser with shelf |
| 5" and 10" stainless steel risers, and 20" riser with shelf |

| 5" and 10" stainless steel risers, and 20" riser with shelf | | |
|---|--|--|
| 5" and 10" stainless steel risers, and 20" riser with shelf | | |
| 5" and 10" stainless steel risers, and 20" riser with shelf | | |
| 5" and 10" stainless steel risers, and 20" riser with shelf | | |
| 5" and 10" stainless steel risers, and 20" riser with shelf | | |
| 5" and 10" stainless steel risers, and 20" riser with shelf | | |
| 5" and 10" stainless steel risers, and 20" riser with shelf | | |
| 5" and 10" stainless steel risers, and 20" riser with shelf | | |
| 5" and 10" stainless steel risers, and 20" riser with shelf | | |
| 5" and 10" stainless steel risers, and 20" riser with shelf | | |
| Signature red, black or stainless steel control knobs | | |
| Rear Caster Covers | | |
| Front Leg Extension Covers | | |
| Stainless Steel Kickplates | | |
| 5" and 10" stainless steel risers, and 20" riser with shelf | | |

 $\label{lem:constraint} \mbox{Accessories available through an authorized dealer.} \\ \mbox{For local dealer information, visit $ \underline{ subzero-wolf.com/locator}. } \\$

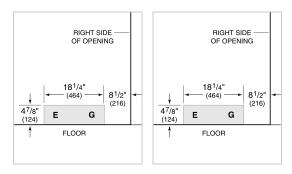
Specifications are subject to change without notice. This information was generated on December 30, 2020. Verify specifications prior to finalizing your cabinetry/enclosures.



PRODUCT SPECIFICATIONS

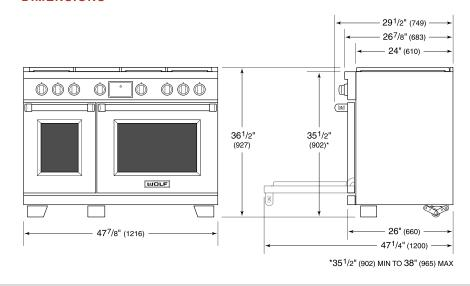
| Model | DF48450DG/S/P |
|-------------------------------|--------------------------------|
| Dimensions | 47 7/8"W x 36 1/2"H x 29 1/2"D |
| Oven 1 Interior Dimensions | 25 1/4"W x 17 1/2"H x 20"D |
| Oven 2 Interior Dimensions | 13 1/4"W x 17 1/2"H x 19 3/4"D |
| Oven 1 Usable Capacity | 1.8 cu. ft. |
| Oven 1 Overall Capacity | 2.7 cu. ft. |
| Oven 2 Usable Capacity | 3.2 cu. ft. |
| Oven 2 Overall Capacity | 5.1 cu. ft. |
| Door Clearance | 19 1/2" |
| Electrical Supply | 240/208 VAC, 60 Hz |
| Electrical Service | 50 amp dedicated circuit |
| Gas Supply | 3/4" ID line |
| Gas Inlet | 1/2" NPT female |

ELECTRICAL GAS

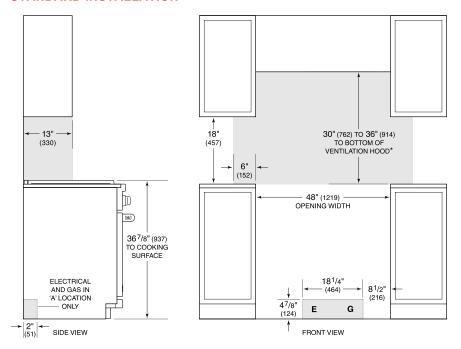


 $\ensuremath{\text{NOTE:}}$ Dimensions in parenthesis are in millimeters unless otherwise specified

DIMENSIONS



STANDARD INSTALLATION



*Without ventilation hood, 36" (914) minimum clearance countertop to combustible materials, 44" (1118) for charbroiler.

NOTE: Shaded area above countertop indicates minimum clearance to combustible surfaces, combustible materials cannot be located within this area.

 $For island\ installation,\ 12" (305)\ minimum\ clearance\ back\ of\ range\ to\ combustible\ rear\ wall\ above\ countertop.$