

40 SERIES DBI664IXXLSSOF



FEATURES

Water softener

Premium height-adjustable upper rack and premium lower rack

Top tray with Instant Lift™

Heavy-duty stainless steel construction

Nylon-coated steel racks

TouchProof™ stainless steel

Turbo Drying™ system

16 place-setting capacity

Quiet operation-42 dB(A)

9Spray™ wash system

Hidden controls

LED display

Delayed start



PROGRAMS

- Normal Wash
- Eco Wash
- Sanitation Wash
- Time Program
- Plastic Wash
- Hygiene Wash
- Crystal Glass
- Lower Half Wash
- Upper Half Wash
- Self-Cleaning
- Rinse and Hold

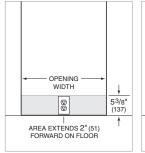


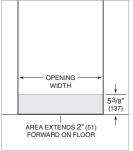
PRODUCT SPECIFICATIONS

Model	DBI664IXXLSSOF
Width	23 ⁷ /8"
Height	34" — 35 ³ /4"
Depth	22"
Door Clearance	24 ⁵ /8"
Weight	115 lb
Electrical Supply	115 VAC, 60 Hz
Service	15 amp dedicated circuit
Receptacle	3-prong grounding-type
Power Cord	4'
Water Connection	6' PEX tubing with ³ /8" NPT female connection
Drain Connection	5' corrugated tubing
Pressure	4.2-140 psi

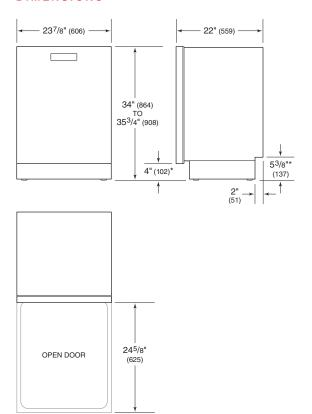
Electrical supply, plumbing supply, and drain should be located in an adjacent cabinet. If not, they must be located within the shaded area shown in the illustrations below.

ELECTRICAL | PLUMBING



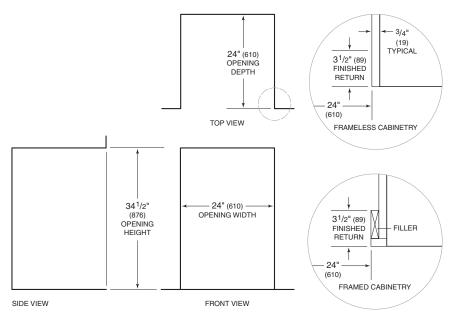


DIMENSIONS



^{*}Dimension will vary with product height.

INSTALLATION



NOTE: $3^{1}/2^{\circ\prime\prime}$ (89) finished returns will be visible and should be finished to match cabinetry.