# Café<sup>™</sup> Professional Series 30" Built-In Single Electric Convection Wall Oven

CTS70DP2NS1







## **FEATURES & BENEFITS**

Precision is the name of your cooking game - Confidently try new recipes and perfectly execute your favorites, using a smart system that automatically tracks progress, modifies temperatures and adjusts cook times

Brighten up life in the kitchen - Easily navigate wall oven settings using a stunning full color display that adds an unexpected touch of style to your kitchen

The perfect bake is now perfectly easy - Achieve unrivaled performance with the only system that delivers top-down true convection for consistent results on special occasion favorites like roasts, chicken, turkey and more

No preheat, no hassle - Save time with a variety of precision cooking modes that eliminate the need for preheating

Fried taste. Crisp texture. Less oil. - Make your favorite "fried" foods healthy, thanks to a mode that crisps without using oil for frying

Enjoy convenient temperature control from anywhere - Preheat while running errands or change oven temperatures while doing yard work with the Cafe Appliances Kitchen app

Create a look that matches your personal style - Select any combination of premium finishes and hardware options to create a stunning look customized to any owner's taste

The oven rack that handles it all - Easily remove heavy dishes with a roller rack that is specially designed to glide smoothly and stay in the oven during the selfclean cycle, so you never have to handle cumbersome racks again

The perfect fit you've always dreamed of - When you're updating your kitchen, attention to detail is a priority. That's why Café wall ovens are guaranteed for an exact fit or Café Appliances will pay up to \$300 toward modifications.

### **APPEARANCE**

Color Appearance	Stainless Steel
Oven Door Features	Big View Oven Window
Handle	Café Pro Style; Brushed Stainless; Customizable
	Above Warming Drawer; Undercounter; Under Cooktop; Side-by-Side; Under Built-In Advantium;
Installation	Under Built-In Microwave

### **FEATURES**

Configuration	Single Oven
Cooking System	True European Convection with Direct Air
Oven Cleaning Type	Self-Clean with Steam Clean Option
Cleaning Time	Variable with Delay Clean Option
Oven Cooking Modes	Convection Bake; Convection bake Multi-Rack Convection Broil Hi/Lo; Convection Roast; Thermal Bake; Thermal Broil Hi/Lo; Hot-Air Frying; Keep Warm; Proof; Precision Cooking Modes; Scan-To-Cook
Self-Clean Oven Door Lock	Automatic
Control Type	7" Full-Color Touch LCD Screen
Oven Features	10-Pass Bake Element; 10-Pass Dual Broil Element; Closed Door Broiling
Oven Rack Features	1 Never Scrub Roller Rack; 1 Never Scrub Flat Rack; 6 Embossed Rack Positions
Oven Control Features	12-Hour Shut-Off Capability; Audible Preheat Signal; Auto Recipe Conversion; C° or F° Programmable; Certified Sabbath Mode; Control Lock Capability; Cook Time; Delay Time; Electronic Clock & Kitchen Timer; Temperature Probe
WiFi Connect	Built-In
Connected Capabilities	Amazon Alexa; The Google Assistant; IFTTT; Nest; Drop; Innit
Cooking Technology	Convection
Oven Interior	2 Halogen Interior Oven Lights; Black Gloss Finish; Hidden Bake

### CAPACITY

|--|

### **POWER / RATINGS**

20
20
2850W
4300W
2400W
3.2
4.2

### WEIGHTS & DIMENSIONS

Approximate Shipping Weight	177 lb		
Net Weight	161 lb		
Overall Height	28-5/8 in		
Overall Width	29-3/4 in		
Overall Depth	26-3/4 in		
Cabinet Width	30 in		
Cutout Dimensions (w x h x d) (in.)	28-5/8 x 27-5/16 x 23-1/2		
Oven Interior Dimensions ( $W \times H \times D$ ) (in.)	25 x 17-3/8 x 20-1/4		

#### **OPTIONAL ACCESSORIES**

OT HOUSE ACCESSORIES		
30" Never Scrub Roller Rack	UXWORXR30	
Large Broiler Pan	WB48X10056	
60" Replacement Electrical Conduit	WB18T10581	
72" Replacement Electrical Conduit	WB18T10578	

# Café<sup>™</sup> Professional Series 30" Built-In Single Electric Convection Wall Oven

CTS70DP2NS1

### WARRANTY

	Parts warranty	Limited 1-year entire appliance
Labor warranty		Limited 1-year entire appliance
	Warranty notes	See written warranty for full details

### DIMENSIONS AND INSTALLATION INFORMATION

Single wall ovens are NOT approved for stacking above or below another single wall oven.

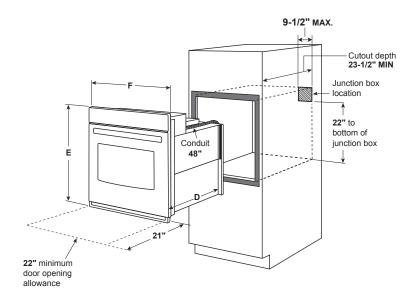
Wall coverings, countertops and cabinets surrounding the wall oven must be able to withstand a temperature of up to  $200^{\circ}$ F (94°C).

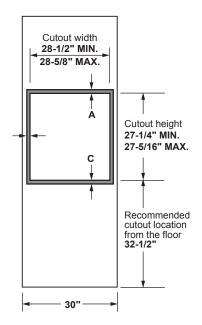
If the cabinet in which the wall oven is installed does not have a solid bottom, two braces or runners must be installed to support the weight of the oven. The runners and braces must support up to 220 lbs (99 kg).

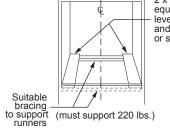
Door handle protrudes 3" from door face. Cabinets and drawers on adjacent  $45^{\circ}$  and  $90^{\circ}$  walls should be placed to avoid interference with the handle.

**ATTENTION INSTALLER:** Electric wall ovens are NOT approved for installation with a plug and receptacle. They must be hard wired into an approved junction box

**IMPORTANT:** Before installing, consult installation instructions packed with product for current dimensional data.







2 x 4 or equivalent runners level with bottom of cutout and flush with sides of cutout or solid bottom floor.

Cabinet	30"
A - Overlap of oven at top of cutout	1-1/4"
B - Overlap of oven other side of edge of cutout	3/4"
C - Overlap of oven at bottom of cutout	1-1/4"
Oven	
D - Install depth	23-1/2"
E - Overall height with trim	28-5/8"
F - Overall width	29-3/4"

Dimension and installation information are shown in inches.



# Café<sup>™</sup> Professional Series 30" Built-In Single Electric Convection Wall Oven

CTS70DP2NS1

### DIMENSIONS AND INSTALLATION INFORMATION

30" Single electric wall ovens are approved for installation below a countertop, and below certain gas and electric cooktops. Refer to the Approved Combinations Matrix available at cafeappliances.com for specific information.

30" Single electric wall ovens are approved for installation above 27" and 30" warming drawers.

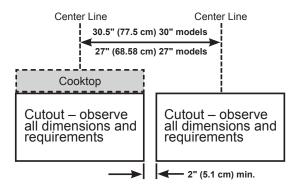
**ATTENTION INSTALLER:** Electric wall ovens are NOT approved for installation with a plug and receptacle. They must be hard wired into an approved junction box.

**IMPORTANT:** Before installing, consult installation instructions packed with ALL products for current dimensional and combination data.



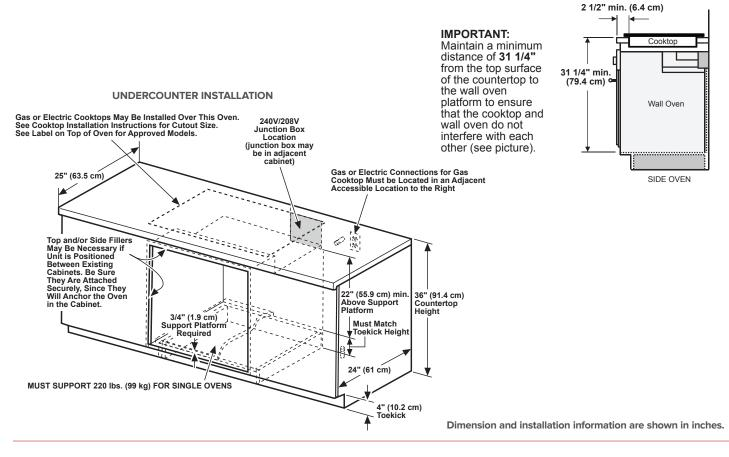
#### DISTINCT BY DESIGN™

SIDE-BY-SIDE INSTALLATION (TWO OVENS IN SEPARATE CUTOUTS)



**NOTE:** One cooktop may be centered over either oven in the side-by-side installation.

### INSTALLATION BELOW A COOKTOP



### **ADDITIONAL ACCESSORIES**



CXWS0H0PMBZ Brushed Bronze 1 handle



CXWS0H0PMSS Brushed Stainless 1 handle





CXWSOHOPMBT Brushed Black 1 handle

CXWS0H0PMCU Brushed Copper 1 handle