30" Electric Slide-in Range

General Properties

800 Series - Black Stainless Steel HEI8046C





HEI8046C Black Stainless Steel

Also available in:

Stainless HEI8056C Steel

Black stainless steel helps guard against scratches and fingerprints to maintain their bold look.

Features & Benefits

The Bosch slide-in range fits in any freestanding range cutout.

Cook with a 6" or a 9" element.

At 4.6 cu. ft., a large oven capacity accommodates most pots and pans.

Genuine European convection for even baking results on multiple levels.

The warming drawer keeps everything you cook warm and ready to serve.

Cooking modes	Bake, Variable Broil (hi & low), Roast, Warm, Proof Dough, Convection Bake, Convection Broil, Convection Roast, Multi-Rack Genuine European Convection, Convection Conversion, Pizza, Fast Preheat, Sabbath	
Cleaning type		Self clean
Knob material		Metal
Interior light		1
Kitchen timer		Yes
Drawer type		Warming drawer
Oven Performance		
Bake / broil element watts (W)		2,400 / 3,800 W
Convection element watts (W)		2,000 W
Element Performance		
Total cooktop elements		5
Power of front left element watts (W)		1,400 / 3,000 W
Power of back left element watts (W)		1,200 W
Power of center element watts (W)		100 W
Power of back right element watts (W)		1,200 W
Power of front right element watts (W)		1,100 / 3,200 W
Element Size	е	
Dimension of front left heating element		6" / 9"
Dimension of back left heating element		6"
Dimension of center heating element		6"
Dimension of back right heating element		6"
Dimension of front right heating element		9.5"

Technical Details		
Watts (W)	11,300 / 14,800 W	
Circuit breaker (A)	40 A	
Volts (V)	208 V / 240 V	
Frequency (Hz)	60 Hz	
Plug type	208/240V - 4 Prong	
Energy source	Electric	
Dimensions & Weight		
Overall appliance dimensions (HxWxD)(in.)	36 1/2"-38" x 31 1/2" x 28 7/8"	
Required cutout size (HxWxD)(in.)	35 1/2"-37" x 30" x 25"	
Adjustable range height (in.)	1 1/2"	
Oven cavity size (cu. ft.)	4.6	
Overall oven interior dimensions (HxWxD)(in.)	17 13/16" x 24 1/8" x 18"	
Usable oven interior dimensions (HxWxD)(in.)	12 5/16" x 23 1/4" x 15 1/4"	
Net weight (lbs)	229 lbs	
Accessories-Included		

Use and care manual, installation guide, 3 standard racks

Accessories-Optional





4" Low backguard

HEZTR301 30" Telescopic rack



(stainless steel)

HEZ390210 8" AutoChef® pan for 6" element

HEZ390220 9" AutoChef® pan for 7" element





Accessories: To purchase Bosch accessories, cleaners & parts please call 1-800-944-2904 (Mon to Fri 5 am to 6 pm PST, Sat 6 am to 3 pm PST).

Notes: All height, width and depth dimensions are shown in inches. BSH reserves the absolute and unrestricted right to change product materials and specifications, at any time, without notice. Consult the product's installation instructions for final dimensional data and other details prior to making cutout.

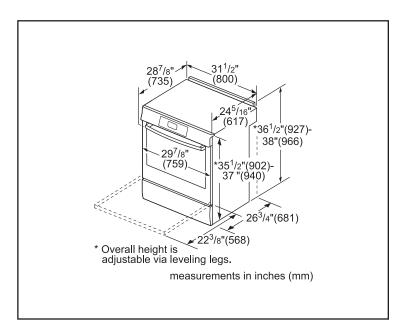
Warranties: Please see Use & Care manual or Bosch website for statement of limited warranty.

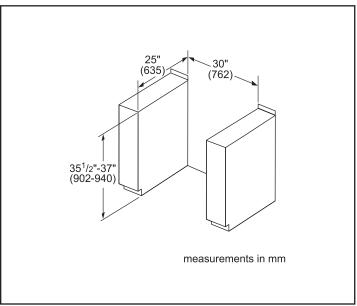
30" Electric Slide-in Range

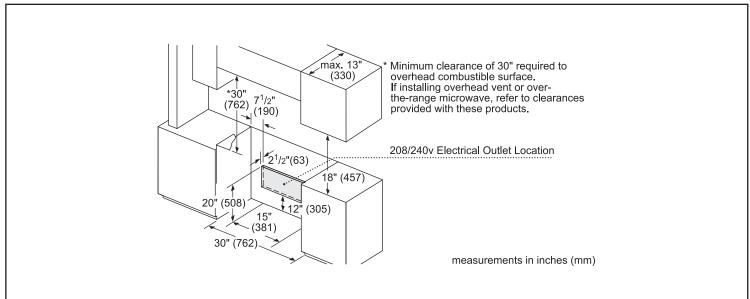
800 Series - Black Stainless Steel HEI8046C



Installation Details







Accessories: To purchase Bosch accessories, cleaners & parts please call 1-800-944-2904 (Mon to Fri 5 am to 6 pm PST, Sat 6 am to 3 pm PST).

Notes: All height, width and depth dimensions are shown in inches. BSH reserves the absolute and unrestricted right to change product materials and specifications, at any time, without notice. Consult the product's installation instructions for final dimensional data and other details prior to making cutout.

Warranties: Please see Use & Care manual or Bosch website for statement of limited warranty.