
### 1 Motor: Power Reclining Button


Press one side of button to open power reclining mechanism other side to close






#### 2 Motor: Power Reclining Button

Press one side of button to open power reclining mechanism other side to close (THIS REQUIRES 2 SINGLE BUTTON CONTROLS AND A Y – CABLE)





## 1 Motor: Power Reclining Button w/USB

Press one side of button to open power reclining mechanism other side to close

When the button is pushed the Blue light will come on USB is for charging only, Max 2000 mA/5V






Transformer: Plugs into wall outlet



**Reclining Motor** 



#### 2 Motor: Power Reclining Button w/USB

Press one side of button to open power reclining mechanism other side to close



When the button is pushed the Blue light will come on USB is for charging only, Max 2000 mA/5V (THIS REQUIRES 2 SINGLE BUTTON CONTROLS AND A Y – CABLE)

Single Button Control

Reclining Motor Extension Cable


**Reclining Motor** 





Y-Cable for 2 Motor ConfigurationTransformer: Plugs into wall outlet

Single Button Control



### 2 Motor: Power Reclining, Head Tilt w/USB




Button with no dimple : One side will tilt Headrest out the other will close

Button with dimple : Smooth side will open the Ottoman Dimple side will return all to home position When the button is pushed the Blue light will come on USB is for charging only – Max 2000mA/5V

2 Button Controller w/USB



Reclining Motor Head Tilt Motor Fransformer: Plugs into wall outlet Extension Cable 5 Pin Plug for Reclining Motor



# 3 Motor: Power Reclining, Head Tilt, Lumbar w/USB



Top Button : Opens and Closes Head Tilt Middle Button : Opens and Closes Lumbar Bottom Button: Smooth side will open the Ottoman Dimple side will return all to home position When the button is pushed the Blue light will come on USB is for charging only – Max 2000mA/5V



3 Button Controller cable:

- 1 8 Pin Connector
- > To Control
- 2 2 Pin Connector :
- > 1 w/Yellow Tap for Head Tilt
- 1 with out for Lumbar)
- 1 5 Pin Connector
- To Reclining Motor
- 3 Button Controller w/USB
  - Extension Cable

Transformer: Plugs into wall outlet



