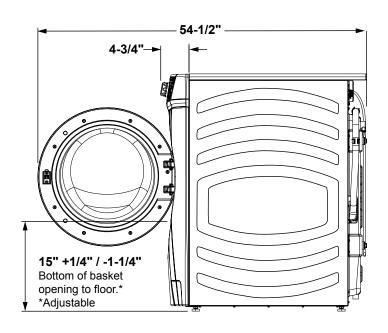
## GFW650SSN/SPN

GE® 4.8 cu. ft. Capacity Front Load ENERGY STAR® Steam Washer with SmartDispense™ and UltraFresh Vent System with OdorBlock™

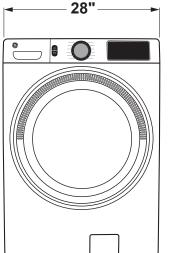
#### **DIMENSIONS AND INSTALLATION INFORMATION (IN INCHES)**

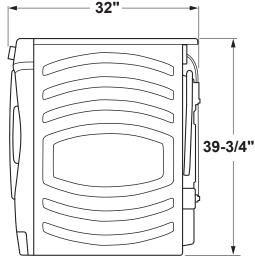
ELECTRIC RATING	
120V	11.0A, 60Hz

**INSTALLATION INFORMATION:** For complete information, see installation instructions packed with your washer.











For answers to your Monogram, GE Café™, GE Profile™ or GE Appliances product questions, visit our website at geappliances.com or call GE Answer Center\* Service, 800.626.2000.



## GFW650SSN/SPN

GE® 4.8 cu. ft. Capacity Front Load ENERGY STAR® Steam Washer with SmartDispense™ and UltraFresh Vent System with OdorBlock™

#### SPECIAL INSTALLATION REQUIREMENTS:

#### STACKED INSTALLATION:

-Brackets for stacking dryer over washer are not included with the washer. Order part no. GFA28KITN.

#### **ALCOVE OR CLOSET INSTALLATION:**

- -If your dryer is approved for installation in an alcove or closet, it will be stated on a label on the dryer back.
- -The dryer MUST be exhausted to the outside.
- -Minimum clearances between dryer cabinet and adjacent walls or other surfaces are: O" all sides and top.\*
- -Closet doors must be louvered or otherwise ventilated and must contain a minimum of 60 sq. in. of open area equally distributed. If this closet contains both a washer and a dryer, doors must contain a minimum of 120 sq. in. of open area equally distributed.
- -No other fuel-burning appliance shall be installed in the same closet with a gas dryer.

#### **BATHROOM OR BEDROOM INSTALLATION:**

- -The dryer MUST be exhausted to the outdoors.
- -The installation must conform with the local codes, or in the absence of local codes, with the National Electric Code and National Fuel Gas Code, ANSI Z223.

## MINIMUM CLEARANCE OTHER THAN ALCOVE OR CLOSET INSTALLATIONS:

-Minimum clearances to combustible surfaces O" all sides and top.\*

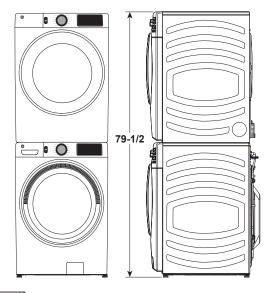
## FOR MORE INFORMATION ON VENTING KITS AND ACCESSORIES, PLEASE CALL 1-800-GE-CARES.

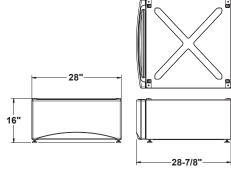
\*For improved performance, a 1/2" clearance is suggested on each side.



For answers to your Monogram, GE Café™, GE Profile™ or GE Appliances product questions, visit our website at geappliances.com or call GE Answer Center® Service, 800.626.2000.

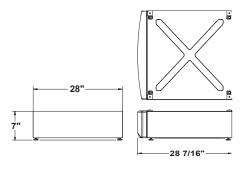
## STACKED DIMENSIONS (IN INCHES)







This optional 16" pedestal raises the door opening and height of the washer or dryer.



# RISER DIMENSIONS (IN INCHES) GFR0728PNSN - SATIN NICKEL GFR0728PTDS - CARBON GRAPHITE GFR0728SNWW - WHITE

This optional 7" riser raises the door opening and height of the washer or dryer while remaining ADA compliant.

### GFW650SSN/SPN

## GE® 4.8 cu. ft. Capacity Front Load ENERGY STAR® Steam Washer with SmartDispense™ and UltraFresh Vent System with OdorBlock™

#### **FEATURES AND BENEFITS**

UltraFresh Vent System With OdorBlock™ - The first and only UltraFresh Vent System with OdorBlock™ eliminates excess moisture to help prevent odors ensuring your washer stays fresh and clean.

Microban\* antimicrobial technology - Built into components including the gasket, dispenser and draining system delivers protection that lives on load after load.

SmartDispense<sup>™</sup> Technology - Save time and make laundry effortless with an intelligent dispenser that holds up to 32 loads of detergent and automatically dispenses the right amount each time.

Built-in WiFi - Start, stop and monitor your laundry from anywhere while receiving real-time notifications and updates.

Dynamic Balancing Technology ( $dBT^{m}$ ) - Our patented, time saving technology senses and re-balances uneven loads during the spin cycle, providing a quiet wash.

Reversible door - Easily reverse your washer and dryer door for superior installation flexibility.

PowerSteam - Safely penetrates deep into fabric fibers, loosening stains to deliver enhanced cleaning performance.

Quick Wash Cycle - Provides a fast 20 minute wash for lightly soiled items.

Sanitize + Allergen - Industry-first cycle sanitizes fabrics to kill 99% of common bacteria and allergens such as dust mites.

Model GFW650SSNWW - White

Model GFW650SPNSN - Satin Nickel









For answers to your Monogram, GE Café™, GE Profile™ or GE Appliances product questions, visit our website at geappliances.com or call GE Answer Center® Service, 800.626.2000.