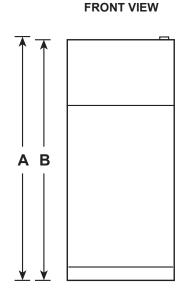
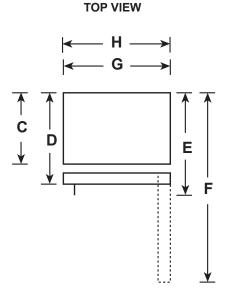
# GTE18GMN/GSN/GTN

GE® ENERGY STAR® 17.5 Cu. Ft. Top-Freezer Refrigerator

#### **DIMENSIONS AND INSTALLATION INFORMATION (IN INCHES)**

OVERALL DIMENSIONS	Height to top of hinge (in.) A	67-3/8
	Height to top of case (in.) <b>B</b>	66-7/8
	Case depth without door (in.) C	26-3/4
	Case depth less door handle (in.) D	30-1/2
	Case depth with door handle (in.) E	32-5/8
	Depth with fresh food door open 90° (in.) <b>F</b>	57
	Width (in.) <b>G</b>	28
	Width with door open 90° with door handle (in.) <b>H</b>	30-5/8
AIR CLEARANCES	Each side (in.)	3/4
	Top (in.)	1
	Back (in.)	2













## GTE18GMN/GSN/GTN

### GE® ENERGY STAR® 17.5 Cu. Ft. Top-Freezer Refrigerator

#### **FEATURES AND BENEFITS**

#1 in Quality and Dependability - Among 14-18 cu. ft. refrigerators based on an independent study of property maintenance personnel.

Source: The Stevenson Company, 2016—Market research company with over 20 years of experience in the appliance industry

LED lighting – Find all your favorite foods under natural-looking light

Edge-to-edge glass shelves - Enjoy a polished look and easy-access cleaning with edge-to-edge shelves that extend the full width of the refrigerator

Sliding deli drawer – Enjoy greater flexibility in your fridge and easily create more space for tall items with an innovative drawer that can be positioned wherever you prefer

Adjustable wire freezer shelf - Easily adjusts between two positions to accommodate items of all shapes and sizes

Upfront temperature controls – Easy-to-use controls regulate both fresh food and freezer sections

Model GTE18GMNRES - Slate

Model GTE18GSNRSS - Stainless steel

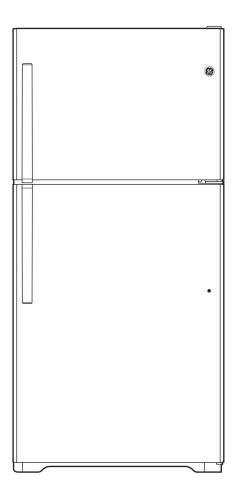
Model GTE18GTNRWW - White

Model GTE18GTNRBB - Black

Model GTE18GTNRCC - Bisque









**ENERGY STAR guidelines** Y STAR for energy efficiency.