

30" Pro-Style Carbon Fiber Dual Fuel Range

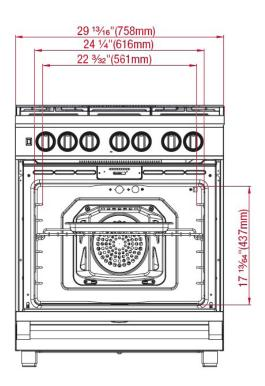
PRDF34550CF

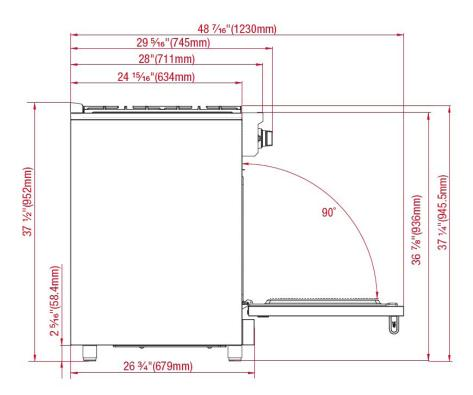


KEY FEATURES

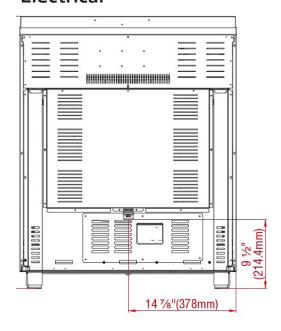
- 5 Gas Burners
 - Dual 20,000 BTU Power Burners Central Oval Burner 10,000 BTU
- Surf Convection
- 5.7 cu. ft. Oven Space
- Full Lower Extension Telescopic Rack
- 3 Wire Heavy Duty Racks with Wrap Around Tines
- XL Cooktop Surface
- Auto Reignition

| ritarige | |
|--|---|
| | GENERAL |
| Туре | Freestanding |
| Size | 30" |
| Side Walls | Graphite |
| Door Material | Scratch Resistant Carbon Fiber on Door |
| Control Type | Knob Control with Multifunctions |
| Illuminated Knobs | Yes |
| ilidifili lated Kilobs | FUNCTIONS |
| Cooking Functions | 5 |
| Multi-dimensional Cooking | Yes |
| SURF Convection | Yes |
| Bottom Heater | Yes |
| Broiler | Yes |
| Broil | Electric |
| Convection Broiler | Yes |
| Convection Roast | Yes |
| True European Convection | Yes |
| | PECIAL FEATURES |
| Cooling Fan | Yes |
| Simmering | Yes |
| Cavity Enameling Color | Black |
| Interior Oven Lights | 1x Round Halogen(rear), 1 Square Halogen (right) |
| Sabbath Mode | Yes |
| Adjustable Feet | Yes |
| Anti-Tip (Tilting) Bracket | Yes |
| Fuel Type | NG + Electric |
| r der rype | OVEN DOOR |
| Oven Glass Window | "O" Shaped Metal + Glass |
| | |
| Door Coolina System | Cool Door 4 Pane Heat-Resistant Glass (Fixed) |
| Door Cooling System ACCES | Cool Door 4 Pane Heat-Resistant Glass (Fixed) SORIES/ OVEN CAVITY |
| | SORIES/ OVEN CAVITY |
| ACCES Rack Positions | SORIES/ OVEN CAVITY Stay In Self-clean—6 Levels |
| ACCES | SORIES/ OVEN CAVITY |
| Rack Positions Telescopic Pull-out Shelf System | SORIES/ OVEN CAVITY Stay In Self-clean—6 Levels 1 Level (Full Lower Extension) |
| Rack Positions Telescopic Pull-out Shelf System Net Capacity cu. ft. | SORIES/ OVEN CAVITY Stay In Self-clean—6 Levels 1 Level (Full Lower Extension) 5.7 cu. ft. |
| Rack Positions Telescopic Pull-out Shelf System Net Capacity cu. ft. Self-cleaning | SORIES/ OVEN CAVITY Stay In Self-clean—6 Levels 1 Level (Full Lower Extension) 5.7 cu. ft. Yes |
| Rack Positions Telescopic Pull-out Shelf System Net Capacity cu. ft. Self-cleaning Broiler Pan | SORIES/ OVEN CAVITY Stay In Self-clean—6 Levels 1 Level (Full Lower Extension) 5.7 cu. ft. Yes Included |
| ACCES Rack Positions Telescopic Pull-out Shelf System Net Capacity cu. ft. Self-cleaning Broiler Pan Wok Adapter | SORIES/ OVEN CAVITY Stay In Self-clean—6 Levels 1 Level (Full Lower Extension) 5.7 cu. ft. Yes Included Included |
| ACCES Rack Positions Telescopic Pull-out Shelf System Net Capacity cu. ft. Self-cleaning Broiler Pan Wok Adapter Chromed Racks | SORIES/ OVEN CAVITY Stay In Self-clean—6 Levels 1 Level (Full Lower Extension) 5.7 cu. ft. Yes Included Included 3 |
| Rack Positions Telescopic Pull-out Shelf System Net Capacity cu. ft. Self-cleaning Broiler Pan Wok Adapter Chromed Racks Side Trim Kit | SORIES/ OVEN CAVITY Stay In Self-clean—6 Levels 1 Level (Full Lower Extension) 5.7 cu. ft. Yes Included Included 3 Optional |
| Rack Positions Telescopic Pull-out Shelf System Net Capacity cu. ft. Self-cleaning Broiler Pan Wok Adapter Chromed Racks Side Trim Kit Meat Probe | SORIES/ OVEN CAVITY Stay In Self-clean—6 Levels 1 Level (Full Lower Extension) 5.7 cu. ft. Yes Included Included 3 Optional Included |
| Rack Positions Telescopic Pull-out Shelf System Net Capacity cu. ft. Self-cleaning Broiler Pan Wok Adapter Chromed Racks Side Trim Kit Meat Probe LPG Conversion Kit | SORIES/ OVEN CAVITY Stay In Self-clean—6 Levels 1 Level (Full Lower Extension) 5.7 cu. ft. Yes Included Included 3 Optional Included Yes |
| Rack Positions Telescopic Pull-out Shelf System Net Capacity cu. ft. Self-cleaning Broiler Pan Wok Adapter Chromed Racks Side Trim Kit Meat Probe LPG Conversion Kit | SORIES/ OVEN CAVITY Stay In Self-clean—6 Levels 1 Level (Full Lower Extension) 5.7 cu. ft. Yes Included Included 3 Optional Included Yes Optional |
| Rack Positions Telescopic Pull-out Shelf System Net Capacity cu. ft. Self-cleaning Broiler Pan Wok Adapter Chromed Racks Side Trim Kit Meat Probe LPG Conversion Kit Griddle | SORIES/ OVEN CAVITY Stay In Self-clean—6 Levels 1 Level (Full Lower Extension) 5.7 cu. ft. Yes Included Included J Optional Included Yes Optional COOKTOP |
| Rack Positions Telescopic Pull-out Shelf System Net Capacity cu. ft. Self-cleaning Broiler Pan Wok Adapter Chromed Racks Side Trim Kit Meat Probe LPG Conversion Kit Griddle Burner Configuration | SORIES/ OVEN CAVITY Stay In Self-clean—6 Levels 1 Level (Full Lower Extension) 5.7 cu. ft. Yes Included Included J Optional Included Yes Optional COOKTOP 5 Gas Burners |
| Rack Positions Telescopic Pull-out Shelf System Net Capacity cu. ft. Self-cleaning Broiler Pan Wok Adapter Chromed Racks Side Trim Kit Meat Probe LPG Conversion Kit Griddle Burner Configuration Front Left | SORIES/ OVEN CAVITY Stay In Self-clean—6 Levels 1 Level (Full Lower Extension) 5.7 cu. ft. Yes Included Included 3 Optional Included Yes Optional COOKTOP 5 Gas Burners 20,000 BTU |
| Rack Positions Telescopic Pull-out Shelf System Net Capacity cu. ft. Self-cleaning Broiler Pan Wok Adapter Chromed Racks Side Trim Kit Meat Probe LPG Conversion Kit Griddle Burner Configuration Front Left Rear Left | SORIES/ OVEN CAVITY Stay In Self-clean—6 Levels 1 Level (Full Lower Extension) 5.7 cu. ft. Yes Included Included 3 Optional Included Yes Optional COOKTOP 5 Gas Burners 20,000 BTU 4,000 BTU |
| Rack Positions Telescopic Pull-out Shelf System Net Capacity cu. ft. Self-cleaning Broiler Pan Wok Adapter Chromed Racks Side Trim Kit Meat Probe LPG Conversion Kit Griddle Burner Configuration Front Left Rear Left Front Right | SORIES/ OVEN CAVITY Stay In Self-clean—6 Levels 1 Level (Full Lower Extension) 5.7 cu. ft. Yes Included Included J Optional Included Yes Optional COOKTOP 5 Gas Burners 20,000 BTU 4,000 BTU 20,000 BTU |
| Rack Positions Telescopic Pull-out Shelf System Net Capacity cu. ft. Self-cleaning Broiler Pan Wok Adapter Chromed Racks Side Trim Kit Meat Probe LPG Conversion Kit Griddle Burner Configuration Front Left Rear Left Front Right Rear Right | SORIES/ OVEN CAVITY Stay In Self-clean—6 Levels 1 Level (Full Lower Extension) 5.7 cu. ft. Yes Included Included 3 Optional Included Yes Optional COOKTOP 5 Gas Burners 20,000 BTU 4,000 BTU 8,000 BTU |
| Rack Positions Telescopic Pull-out Shelf System Net Capacity cu. ft. Self-cleaning Broiler Pan Wok Adapter Chromed Racks Side Trim Kit Meat Probe LPG Conversion Kit Griddle Burner Configuration Front Left Rear Left Front Right Rear Right Central Pan Support Type | SORIES/ OVEN CAVITY Stay In Self-clean—6 Levels 1 Level (Full Lower Extension) 5.7 cu. ft. Yes Included Included 3 Optional Included Yes Optional COOKTOP 5 Gas Burners 20,000 BTU 4,000 BTU 20,000 BTU 10,000 BTU |
| Rack Positions Telescopic Pull-out Shelf System Net Capacity cu. ft. Self-cleaning Broiler Pan Wok Adapter Chromed Racks Side Trim Kit Meat Probe LPG Conversion Kit Griddle Burner Configuration Front Left Rear Left Front Right Rear Right Central Pan Support Type | SORIES/ OVEN CAVITY Stay In Self-clean—6 Levels 1 Level (Full Lower Extension) 5.7 cu. ft. Yes Included Included 3 Optional Included Yes Optional COOKTOP 5 Gas Burners 20,000 BTU 4,000 BTU 20,000 BTU 10,000 BTU 10,000 BTU Cast Iron Continuous Pan Supports |
| Rack Positions Telescopic Pull-out Shelf System Net Capacity cu. ft. Self-cleaning Broiler Pan Wok Adapter Chromed Racks Side Trim Kit Meat Probe LPG Conversion Kit Griddle Burner Configuration Front Left Rear Left Front Right Rear Right Central Pan Support Type | SORIES/ OVEN CAVITY Stay In Self-clean—6 Levels 1 Level (Full Lower Extension) 5.7 cu. ft. Yes Included Included 3 Optional Included Yes Optional COOKTOP 5 Gas Burners 20,000 BTU 4,000 BTU 20,000 BTU 10,000 BTU 10,000 BTU Cast Iron Continuous Pan Supports |
| Rack Positions Telescopic Pull-out Shelf System Net Capacity cu. ft. Self-cleaning Broiler Pan Wok Adapter Chromed Racks Side Trim Kit Meat Probe LPG Conversion Kit Griddle Burner Configuration Front Left Rear Left Front Right Rear Right Central Pan Support Type | SORIES/ OVEN CAVITY Stay In Self-clean—6 Levels 1 Level (Full Lower Extension) 5.7 cu. ft. Yes Included Included Included Included Yes Optional Included COOKTOP 5 Gas Burners 20,000 BTU 4,000 BTU 20,000 BTU B,000 BTU I0,000 BTU Cast Iron Continuous Pan Supports COWER/RATINGS 220-240 V 60 Hz 40 A |
| Rack Positions Telescopic Pull-out Shelf System Net Capacity cu. ft. Self-cleaning Broiler Pan Wok Adapter Chromed Racks Side Trim Kit Meat Probe LPG Conversion Kit Griddle Burner Configuration Front Left Rear Left Front Right Central Pan Support Type KW/Amps rating Required cutout dim (H x W x D) | SORIES/ OVEN CAVITY Stay In Self-clean—6 Levels 1 Level (Full Lower Extension) 5.7 cu. ft. Yes Included Included Included 3 Optional Included Yes Optional COOKTOP 5 Gas Burners 20,000 BTU 4,000 BTU 20,000 BTU 8,000 BTU 10,000 BTU 10,000 BTU Cast Iron Continuous Pan Supports POWER/RATINGS 220-240 V 60 Hz 40 A DIMENSIONS 36" x 30" x 25 ½" |
| Rack Positions Telescopic Pull-out Shelf System Net Capacity cu. ft. Self-cleaning Broiler Pan Wok Adapter Chromed Racks Side Trim Kit Meat Probe LPG Conversion Kit Griddle Burner Configuration Front Left Rear Left Front Right Rear Right Central Pan Support Type KW/Amps rating | SORIES/ OVEN CAVITY Stay In Self-clean—6 Levels 1 Level (Full Lower Extension) 5.7 cu. ft. Yes Included Included 3 Optional Included Yes Optional COOKTOP 5 Gas Burners 20,000 BTU 4,000 BTU 20,000 BTU 8,000 BTU 10,000 BTU 10,000 BTU Cast Iron Continuous Pan Supports POWER/RATINGS 220-240 V 60 Hz 40 A DIMENSIONS |
| Rack Positions Telescopic Pull-out Shelf System Net Capacity cu. ft. Self-cleaning Broiler Pan Wok Adapter Chromed Racks Side Trim Kit Meat Probe LPG Conversion Kit Griddle Burner Configuration Front Left Rear Left Front Right Central Pan Support Type KW/Amps rating Required cutout dim (H x W x D) Product Dim (H x W x D) | SORIES/ OVEN CAVITY Stay In Self-clean—6 Levels 1 Level (Full Lower Extension) 5.7 cu. ft. Yes Included Included Joptional Included Yes Optional COOKTOP 5 Gas Burners 20,000 BTU 4,000 BTU 20,000 BTU 8,000 BTU 10,000 BTU 10,000 BTU Cast Iron Continuous Pan Supports COWER/RATINGS 220-240 V 60 Hz 40 A DIMENSIONS 36" x 29 ¹³ / ₁₆ " x 29 ¹ / ₂ " (91.4 x 75.7 x 75 cm) |

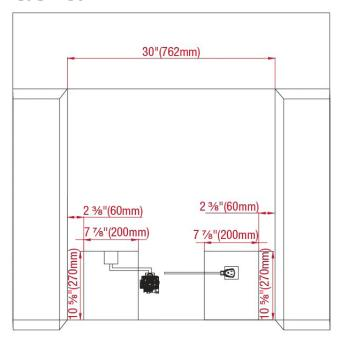




Electrical



Cabinet



NOTE TO THE INSTALLER: All height, width, and depth dimensions are shown in inches (as well as metric). Beko U.S., Inc. reserves the absolute and unrestricted right to change product materials and specifications, at any time, without notice. Please visit our website, www.BekoAppliances.com, or call 888.352.2356 to verify the latest specifications with final dimensional data and other details prior to installation and making a cutout. Applicable product limited warranty information may be found in accompanying product materials, or you may contact your account manager for further details. Proper installation is the responsibility of the installer. Product failure due to improper installation is not covered under the Limited Warranty.

