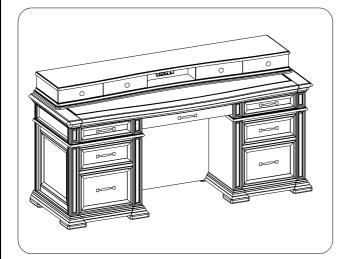


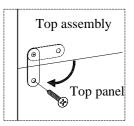
## ITEM NO: I91-318 74" Credenza Desk w/ sliding top

Thank you for purchasing this quality product. Be sure to check all packing material carefully for small parts that may come loose inside the carton during shipment.



## TOOLS REQUIRED (NOT PROVIDED) PHILLIPS SCREWDRIVER

STEP 1: Take off one screw from each metal plate on the back of top assembly and swing it in an ideal place. Then re-secure the metal plate with screw to top panel.



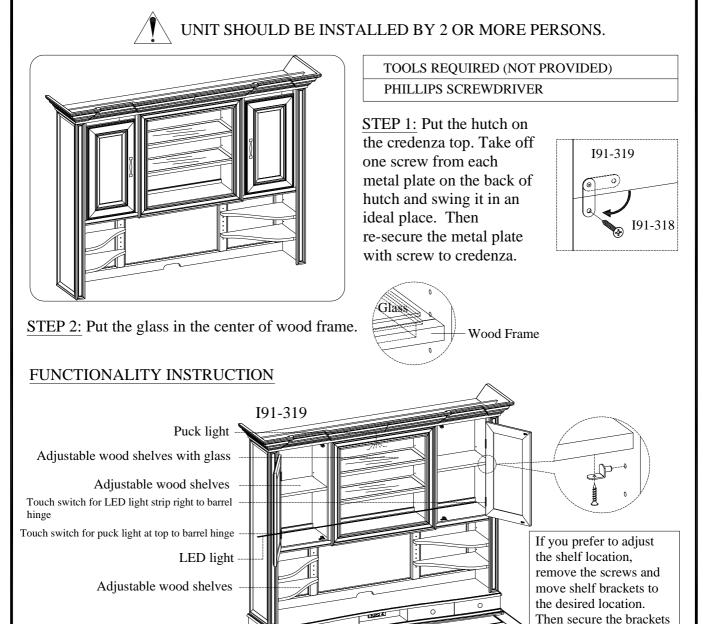
## FUNCTIONALITY INSTRUCTION If you prefer to adjust the shelf location, remove the screws and move shelf 2 AC outlet with 2 USB power pack brackets to the desired location. Then secure the brackets to shelf with screws. Drop in pencil trays Pullout work surface Flip down keyboard tray Adjustable wood shelf Locking file drawers hold letter or legal size files Leveler on base Adjust the leveler Remove the wood screws on the when necessary side of drawer box to remove the rod loops and file rods if necessary. Metal plate Press here to release Hook latch BEFORE USING THIS PRODUCT PLEASE READ, UNDERSTAND, AND FOLLOW THESE INSTRUCTIONS. Save these instructions for future reference. FOR INDOOR USE ONLY

MADE IN VIETNAM



## ITEM NO: I91-319 74" Credenza Hutch

Thank you for purchasing this quality product. Be sure to check all packing material carefully for small parts that may come loose inside the carton during shipment.



BEFORE USING THIS PRODUCT PLEASE READ, UNDERSTAND, AND FOLLOW THESE INSTRUCTIONS. Save these instructions for future reference.

I91-318

FOR INDOOR USE ONLY

MADE IN VIETNAM

to shelf with screws.