

### SPECIFICATIONS

Overall Width	36" (91.4 cm)
Overall Depth	21" (53.3 cm)
Overall Height	7 7/8" (20.0 cm)*
Cut-out Width	33 7/8" (86.0 cm)
Cut-out Depth	19 1/8" (48.6 cm)
Conduit Length	46 1/2" (118.1 cm)
Volts/Hertz/Amps	120 V AC, 60Hz, 15A
Net Weight	59 lbs. (27 kg)*
Approx. Shipping Weight	83 lbs. (38 kg)

\*Including cooking grates, but not including griddle accessory

Accessory – Cast Iron Griddle: Achieve even results with this heavy-duty cast iron griddle, designed to fit over the left-side grates.

#### ATTENTION ELECTRICIAN:

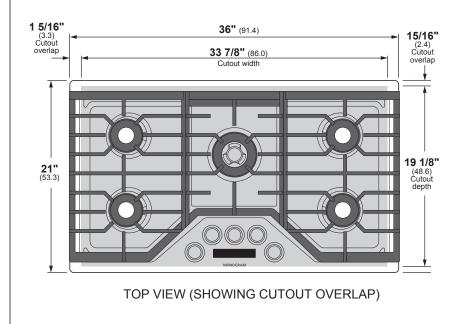
A 120V, 60Hz, 15 Amp circuit is required. An individual properly grounded branch circuit or circuit breaker is required. Hard wired junction box is required for built-in product.

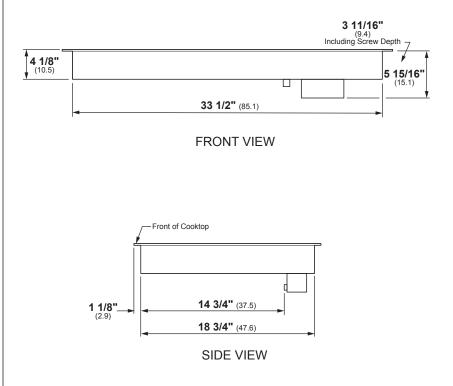
For more details refer to the installation instructions for this product.

#### ELEVATE EVERYTHING



### OVERALL DIMENSIONS

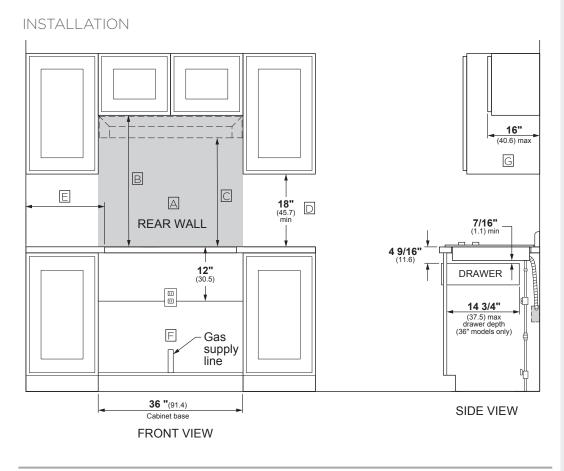




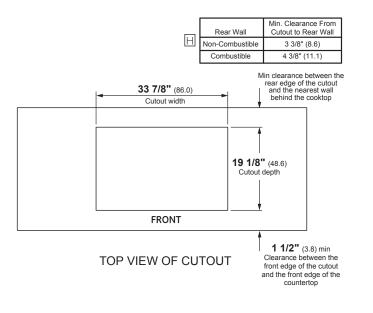
Dimensions in parentheses are in centimeters unless otherwise noted. Actual product dimensions may vary due to manufacturing tolerances.

# MONOGRAM 36" GAS COOKTOP

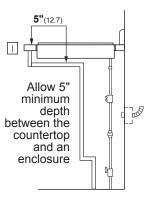
## ZGU36ESLSS



### COUNTERTOP CUT-OUT DIMENSIONS



## ADA INSTALLATION



#### SIDE VIEW

## NOTES

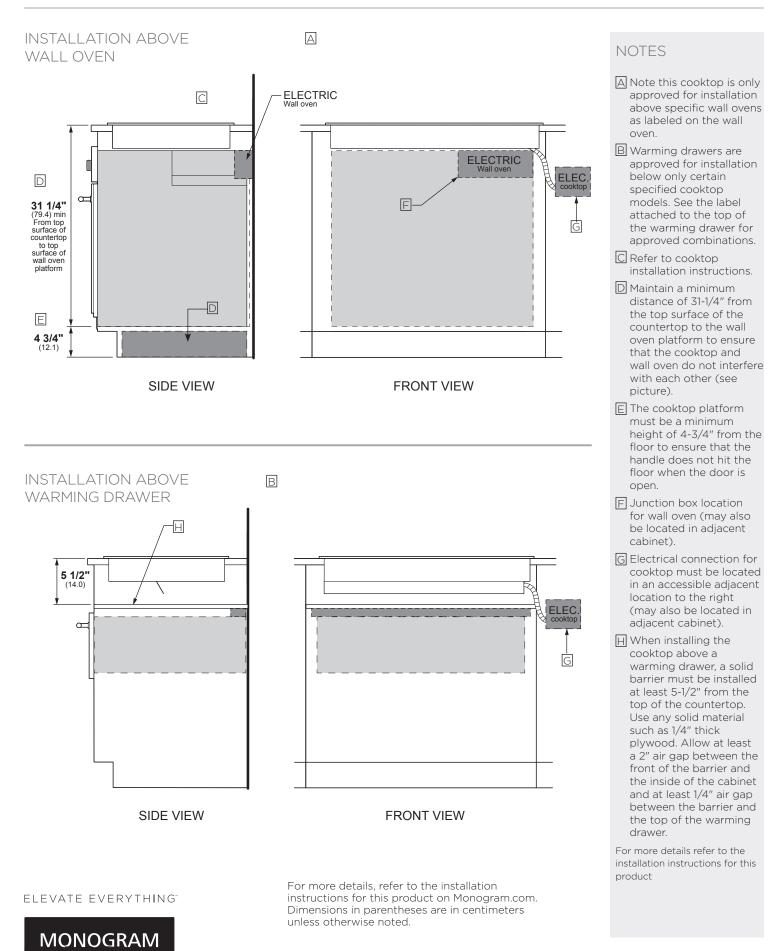
- A Wall coverings, countertop and cabinets surrounding cooktop must be able to withstand temperatures of up to 200°F.
- B Minimum 30" clearance from countertop to unprotected overhead surfaces, when no ventilation hood or microwave oven is installed.
- C When using a ventilation hood or microwave oven above the cooktop, see hood or microwave installation instructions for minimum overhead clearance dimensions.
- Minimum 18" of clearance from countertop to nearest overhead surface on both sides of cooktop. Make sure to include any lighting rail covers in calculation.
- E Minimum 12" distance from edge of cutout to adjacent side wall below upper cabinets.
- F Minimum 12" distance from of countertop to electrical junction box. Gas supply line must be 1" distance from rear wall of cabinet.
- G Maximum 16" depth of unprotected overhead surfaces, when no ventilation hood or microwave oven is installed.
- H Non-Combustible as defined in the National Fuel Gas Code (ANSI Z223.1 Current Edition). Clearances from noncombustible materials are not part of the ANSI Z21.1 scope and are not certified by UL. Clearances less than 4 3/8" must be approved by local codes and/or the authority having jurisdiction.
- For Americans with Disabilities Act (ADA) forward approach installation: Minimum 5" clearance between the top of the countertop and the enclosure. The enclosure must be made of at least 1/4" thick wood material, and must have an access panel installed in order to provide access to the junction box and hold-down brackets, and to allow for service of the cooktop.

For more details refer to the installation instructions for this product.

#### ELEVATE EVERYTHING

Dimensions in parentheses are in centimeters unless otherwise noted.

## MONOGRAM 36" GAS COOKTOP



## FEATURES AND BENEFITS

#### PRECISION KNOBS

With embedded sapphire glass illuminate each knob making it easy to view and select heat settings

BRASS BURNERS ACCENTS For the ultimate in elegant styling

ELECTRONIC KITCHEN TIMER Built in to cooktop for meal preparation

DUAL FLAME STACKED BURNERS Provide 140F simmer-to-rapid-boil flexibility on all burners; the burners are sealed to the cooktop for easy cleaning

TRI-RING BURNER Versatile burner creates 20,000 BTUs of intense heat, perfect for searing, frying and sautéing

HIGH OUTPUT COOKING Delivered by a 20,000 BTU tried-ring burner, total of 62,000 BTUs

REMOTE CONNECTIVITY VIA WIFI Allows you to wirelessly control gas cooktop functions from your smartphone

HEAVY DUTY CAST IRON GRIDDLE Designed to fit the Monogram gas cooktop



#### ELEVATE EVERYTHING

