

24 Inch Speed Oven The all-rounder that fulfils every desire.



- Multicolored TFT touch display with clear text - M Touch
- Easy cleaning cavity with linenweave pattern & PerfectClean
- The simple way to perfect results automatic programs
- Fresh popcorn at your fingertips thanks to the Popcorn button
- Precise temperature control roasting
 - Food probe

EAN: 4002515427583 / material number: 09769650

Construction type	
Built-in wall speed oven	•
Design	
PureLine	•
Appliance color	Clean Touch Steel
Control panel	M Touch
Convenience features	
Precise temperature control	75 – 475 °F
Power levels	80/150/300/450/600/850/1 000
Electronically controlled microwave power	•
Roast probe	•
Keep-warm function	•
Operating modes	
Defrost	•
MasterChef automatic programs	More than 100
Auto roast	•
Gentle bake	•
Broil	•
Convection Bake	•
Intensive bake	•
Slow roast	•
Microwave	•
Combi Auto Roast	•
Micro Broil	•
Combi Bake	•
Combi Broil	•
Surround	•
Bake	•
Convection Broil	•
Special modes	•

More information at www.MieleUSA.com



24 Inch Speed Oven The all-rounder that fulfils every desire.



Control panel	
MultiLingua	-
Search function automatic programs	
Popcorn function	
Polyphonic acoustic signals	
Time of day display	
Polyphonic acoustic signals	
Date display	•
Minute minder	•
Time buffer in h	200
Start-stop programming	•
Automatic switch-off	•
Programmable cooking time	•
Entry via number keypad	•
Actual temperature display	•
Default temperatures	•
Acoustic signal when desired temperature is reached	•
Recommended microwave output for each operating	•
Minute Dhus hutten	•
Minute Plus button	
Sabbath program	•
Individual settings	•
Door	
CleanGlass door	
Door contact switch	•
Door hinge side	Bottom
Cavity	1 50 (40)
Cavity volume in cu.ft(l)	1.52 (43)
Cavity volume in cu.ft(l) No. of rack levels	3
Cavity volume in cu.ft(l) No. of rack levels No. of halogen lamps	
Cavity volume in cu.ft(l) No. of rack levels No. of halogen lamps Cleaning convenience	3
Cavity volume in cu.ft(l) No. of rack levels No. of halogen lamps Cleaning convenience Stainless steel front with Clean Touch Steel surface	3
Cavity volume in cu.ft(l) No. of rack levels No. of halogen lamps Cleaning convenience Stainless steel front with Clean Touch Steel surface Stainless-steel cavity with linen surface structure	3
Cavity volume in cu.ft(l) No. of rack levels No. of halogen lamps Cleaning convenience Stainless steel front with Clean Touch Steel surface Stainless-steel cavity with linen surface structure Foldable broil heater element	3
Cavity volume in cu.ft(l) No. of rack levels No. of halogen lamps Cleaning convenience Stainless steel front with Clean Touch Steel surface Stainless-steel cavity with linen surface structure Foldable broil heater element Efficiency and sustainability	3
Cavity volume in cu.ft(l) No. of rack levels No. of halogen lamps Cleaning convenience Stainless steel front with Clean Touch Steel surface Stainless-steel cavity with linen surface structure Foldable broil heater element Efficiency and sustainability Energy-saving lighting circuit	3
Cavity volume in cu.ft(l) No. of rack levels No. of halogen lamps Cleaning convenience Stainless steel front with Clean Touch Steel surface Stainless-steel cavity with linen surface structure Foldable broil heater element Efficiency and sustainability Energy-saving lighting circuit Residual heat utilization	3
Cavity volume in cu.ft(l) No. of rack levels No. of halogen lamps Cleaning convenience Stainless steel front with Clean Touch Steel surface Stainless-steel cavity with linen surface structure Foldable broil heater element Efficiency and sustainability Energy-saving lighting circuit Residual heat utilization Rapid PreHeat	3
Cavity volume in cu.ft(l) No. of rack levels No. of halogen lamps Cleaning convenience Stainless steel front with Clean Touch Steel surface Stainless-steel cavity with linen surface structure Foldable broil heater element Efficiency and sustainability Energy-saving lighting circuit Residual heat utilization Rapid PreHeat Safety	3
Cavity volume in cu.ft(l) No. of rack levels No. of halogen lamps Cleaning convenience Stainless steel front with Clean Touch Steel surface Stainless-steel cavity with linen surface structure Foldable broil heater element Efficiency and sustainability Energy-saving lighting circuit Residual heat utilization Rapid PreHeat Safety Appliance cooling system with cool touch front	3
Cavity volume in cu.ft(l) No. of rack levels No. of halogen lamps Cleaning convenience Stainless steel front with Clean Touch Steel surface Stainless-steel cavity with linen surface structure Foldable broil heater element Efficiency and sustainability Energy-saving lighting circuit Residual heat utilization Rapid PreHeat Safety Appliance cooling system with cool touch front Safety cut-out	3
Cavity volume in cu.ft(l) No. of rack levels No. of halogen lamps Cleaning convenience Stainless steel front with Clean Touch Steel surface Stainless-steel cavity with linen surface structure Foldable broil heater element Efficiency and sustainability Energy-saving lighting circuit Residual heat utilization Rapid PreHeat Safety Appliance cooling system with cool touch front Safety cut-out System lock	3
Cavity volume in cu.ft(l) No. of rack levels No. of halogen lamps Cleaning convenience Stainless steel front with Clean Touch Steel surface Stainless-steel cavity with linen surface structure Foldable broil heater element Efficiency and sustainability Energy-saving lighting circuit Residual heat utilization Rapid PreHeat Safety Appliance cooling system with cool touch front Safety cut-out System lock Door contact switch	3
Cavity volume in cu.ft(l) No. of rack levels No. of halogen lamps Cleaning convenience Stainless steel front with Clean Touch Steel surface Stainless-steel cavity with linen surface structure Foldable broil heater element Efficiency and sustainability Energy-saving lighting circuit Residual heat utilization Rapid PreHeat Safety Appliance cooling system with cool touch front Safety cut-out System lock Door contact switch Technical data	3 1 • • • • • • • • • • • • •
Cavity volume in cu.ft(l) No. of rack levels No. of halogen lamps Cleaning convenience Stainless steel front with Clean Touch Steel surface Stainless-steel cavity with linen surface structure Foldable broil heater element Efficiency and sustainability Energy-saving lighting circuit Residual heat utilization Rapid PreHeat Safety Appliance cooling system with cool touch front Safety cut-out System lock Door contact switch Technical data Niche depth in in. (mm)	3 1 • • • • • • • • • • • • •
Cavity volume in cu.ft(l) No. of rack levels No. of halogen lamps Cleaning convenience Stainless steel front with Clean Touch Steel surface Stainless-steel cavity with linen surface structure Foldable broil heater element Efficiency and sustainability Energy-saving lighting circuit Residual heat utilization Rapid PreHeat Safety Appliance cooling system with cool touch front Safety cut-out System lock Door contact switch Technical data Niche depth in in. (mm) Appliance width in in.(mm)	3 1 • • • • • • • • • • • • •
Cavity volume in cu.ft(l) No. of rack levels No. of halogen lamps Cleaning convenience Stainless steel front with Clean Touch Steel surface Stainless-steel cavity with linen surface structure Foldable broil heater element Efficiency and sustainability Energy-saving lighting circuit Residual heat utilization Rapid PreHeat Safety Appliance cooling system with cool touch front Safety cut-out System lock Door contact switch Technical data Niche depth in in. (mm) Appliance width in in.(mm)	3 1 • • • • • • • • • • • • •
Cavity volume in cu.ft(l) No. of rack levels No. of halogen lamps Cleaning convenience Stainless steel front with Clean Touch Steel surface Stainless-steel cavity with linen surface structure Foldable broil heater element Efficiency and sustainability Energy-saving lighting circuit Residual heat utilization Rapid PreHeat Safety Appliance cooling system with cool touch front Safety cut-out System lock Door contact switch Technical data Niche depth in in. (mm) Appliance width in in.(mm) Appliance height in in.(mm) Weight in lbs. (kg)	3 1 • • • • • • • • • • • • •
Cavity volume in cu.ft(l) No. of rack levels No. of halogen lamps Cleaning convenience Stainless steel front with Clean Touch Steel surface Stainless-steel cavity with linen surface structure Foldable broil heater element Efficiency and sustainability Energy-saving lighting circuit Residual heat utilization Rapid PreHeat Safety Appliance cooling system with cool touch front Safety cut-out System lock Door contact switch Technical data Niche depth in in. (mm) Appliance width in in.(mm)	3 1 • • • • • • • • • • • • •
Cavity volume in cu.ft(l) No. of rack levels No. of halogen lamps Cleaning convenience Stainless steel front with Clean Touch Steel surface Stainless-steel cavity with linen surface structure Foldable broil heater element Efficiency and sustainability Energy-saving lighting circuit Residual heat utilization Rapid PreHeat Safety Appliance cooling system with cool touch front Safety cut-out System lock Door contact switch Technical data Niche depth in in. (mm) Appliance width in in.(mm) Meight in lbs. (kg) Total connected load in kW Voltage in V	3 1 • • • • • • • • • • • • •
Cavity volume in cu.ft(l) No. of rack levels No. of halogen lamps Cleaning convenience Stainless steel front with Clean Touch Steel surface Stainless-steel cavity with linen surface structure Foldable broil heater element Efficiency and sustainability Energy-saving lighting circuit Residual heat utilization Rapid PreHeat Safety Appliance cooling system with cool touch front Safety cut-out System lock Door contact switch Technical data Niche depth in in. (mm) Appliance width in in.(mm) Meight in lbs. (kg) Total connected load in kW	3 1 • • • • • • • • • • • • •



24 Inch Speed Oven The all-rounder that fulfils every desire.

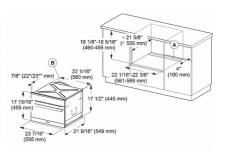


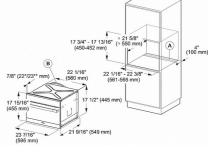
Standard accessories	
PerfectClean baking and roasting rack	1
Glass tray	2
Connection wire with plug	•



24 Inch Speed Oven The all-rounder that fulfils every desire.





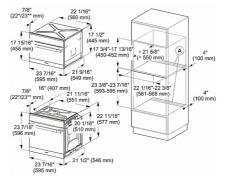


H 6000 BM - 45 cm (Installation drawing) - USA

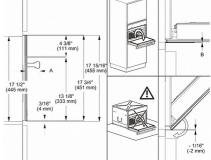
A = Cut-out (4" x 22" / 100 mm x 560 mm) in the bottom of the cabinet for power cord and Ventilation B = Power cord with plug * Oven with glass front ** Oven with metal front

H 6000 BM - 45 cm (Installation drawing) - USA

A = Cut-out (4" x 22" / 100 mm x 560 mm) in the bottom of the cabinet for power cord and Ventilation B = Power cord with plug * Oven with glass front ** Oven with metal front



H 6000 BM - 45 cm (Installation drawing) - USA



H 6000 BM - 45 cm (Installation drawing) - USA

A = H61xx: 2 5/16" (59 mm) H65xx: 1 5/8" (42 mm) H65xx: 2 3/4" (69 mm) H66xx: 1 5/8" (42 mm) H67xx: 2 3/4" (69 mm) H68xx: 1 5/8" (42 mm)

B = Speed oven with glass front: 1/16" (2.2 mm) Speed oven with metal front: 1/16" (1.2 mm)