THE REFERENCE



THE REFERENCE

THE ESSENTIAL FOR ANY AUDIOPHILE.

HAND BUILT BY THE MASTERS WHO SET THE

STANDARD FOR AUDIO QUALITY, THE REFERENCE

HAS BEEN THE BENCHMARK FOR LOUDSPEAKERS

AND SOUND REPRODUCTION. THE REFERENCE IS

AN EMBODIMENT OF KEF'S PHILOSOPHY AND THE

RELENTLESS PURSUIT OF PERFECTION.

NOW WITH KEF'S INNOVATIVE
METAMATERIAL ABSORPTION TECHNOLOGY.

DETAIL REMASTERED

AN ICON REDEFINED FOR TOMORROW



"A description was needed to convey the idea that every loudspeaker is subject to scrutiny at all stages of assembly, culminating in a final test comparison with a laboratory maintained reference standard. Hence the method became the name: Reference."

Raymond Cooke OBE

KEF Founder



REFERENCE 104aB REFERENCE 103 REFERENCE 105 REFERENCE 105.2 REFERENCE 101 REFERENCE 104/2 REFERENCE 107 REFERENCE 105/3 00000 REFERENCE 109 REFERENCE 204C REFERENCE 5

THE BENCHMARK OF BENCHMARKS

The Reference has continually set the benchmark for loudspeakers since its launch in 1973. The perfect reproduction of recorded sound is what The Reference has always stood for.

Pioneering the use of digital technologies to achieve the highest audio accuracy, every pair of The Reference series can be matched within half a decibel to the laboratory-maintained reference standard. Exact pair matching delivers perfect stereo reproduction, so these revolutionary speakers won acclaim for the superior acoustic precision.

Since the first generation, The Reference has been continuously enhanced by new innovations and technological developments. Groundbreaking in its first incarnation, each subsequent iteration of The Reference has added to the world's knowledge of the science of acoustics.

In the latest evolution, The
Reference incorporates our
latest innovation: Metamaterial
Absorption Technology (MAT)
and continues to be the supreme
expression of KEF's philosophy,
where advanced engineering meets
inspired design.

REVOLUTIONARY SOUND ABSORPTION WITH MAT™

A truly revolutionary tool in the KEF acoustic armoury, MAT™ breaks completely new ground in speaker design.

Metamaterial Absorption
Technology (MAT) is a highly
complex maze-like structure, where
each of the intricate channels
efficiently absorbs a specific
frequency. When combined,
the channels act as an acoustic
black hole, absorbing 99% of the
unwanted sound that comes from
the rear of the tweeter, eliminating
the resulting distortion and
providing a purer, more natural
acoustic performance.

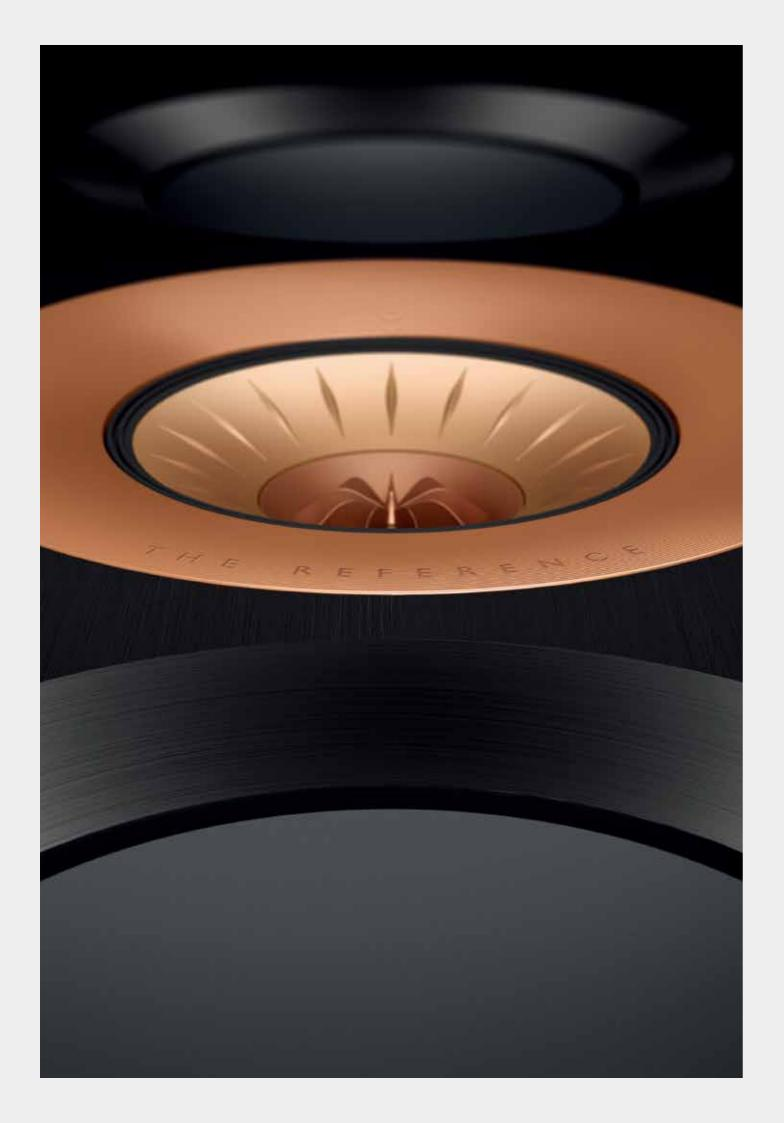
Metamaterials are specially developed structures that use existing materials in such a way that they exhibit new, desirable properties that are simply not found in naturally occurring substances.

A result of joint development with the Acoustic Metamaterials Group, using MAT breaks completely new ground in loudspeaker design, and once again demonstrates KEF's unrelenting passion for developing new technologies to improve your listening experience.



"A clever way of absorbing unwanted sound waves." – What Hi-Fi? Innovation of the Year 2020





A CLASS APART



Every speaker in The Reference range exudes the sense of sheer quality that comes from being handbuilt by KEF's master craftsman in Maidstone, Kent, UK. The Reference speakers are designed to be acoustically exceptional, attractive to look at, and each speaker is meticulously built to KEF's exceptional standards.

The Reference range encompasses two three-way floorstanding speakers, a formidable three-way standmount speaker, and two three-way centre speakers that can be used as Left-Centre-Right (LCR) speakers, and a 1000-watt subwoofer.

The Reference combines phenomenal high-fidelity performance with complete multichannel versatility. And now new technological advances make The Reference range even more impressive. At the heart of The Reference range now sits a bespoke 12th generation Uni-Q with MAT driver array. This new addition truly puts The Reference range in a class of its own.

SIT ANYWHERE, HEAR EVERY DETAIL



Uni-Q technology places the tweeter precisely at the acoustic centre of the bass/midrange cone, so both act together as a single point source to disperse sound more evenly throughout the room. The result is the elimination of the limited 'sweet spot', therefore allowing everybody sitting at different spots in the room to experience and enjoy the same natural, detailed sound.

Refined through iterations, the latest Uni-Q driver array for The Reference is the 12th generation Uni-Q with MAT™. A bespoke driver array engineered to deliver pristine performance, it is the result of decades of accumulated in-house knowledge and the application of cutting-edge simulation and analysis tools.

1 Driver surround

A new driver surround is designed to allow longer excursion without causing diffraction and extending the frequency range of the midfrequency. Plus, the contours of the dome, midrange horn and surround are all computer-optimised to ensure a perfectly smooth transition to the cabinet.

2 Flexible decoupling chassis

A new flexible decoupling chassis is designed to reduce vibration and reduce coloration. It ensures that any vibr ations generated by the mid and high-frequency motor system are not transmitted to the loudspeaker cabinet.

3 Ultra-low distortion MF motor

A new ultra-low distortion

midrange motor design uses
a copper ring embedded into
the motor gap to minimise
inductance and variation of
inductance with coil position.
This lowers the midrange
THD and reduces thermal
compression, leading to improved
efficiency.


4 Tweeter gap damper

The tweeter gap damper is reengineered to maximise the space at the back of the tweeter for the new metamaterial absorber.

5 MAT tweeter absorber

The MAT tweeter absorber is a highly complex maze-like structure, where each of the intricate channels efficiently absorbs a specific frequency.

REFERENCE QUALITY BASS



When combined, the channels absorb 99% of the unwanted sound from the rear of the tweeter.

6 Tweeter dome

The new stiffened aluminium tweeter dome that sits at the centre of the state-of-the-art Uni-Q driver array is capable of delivering consistently sweet, lucid and lyrical treble, irrespective of the volume.

7 Tangerine waveguide

The patented tangerine waveguide technology manages the airflow to recreate the wide, even spread of a natural sound field, dispersing the astonishingly pure high-frequency imaging throughout the room.

Clean, rich and precisely articulated bass adds enormously to the enjoyment of stereo or multichannel sound.

The Reference's 165mm (6.5 inch) low frequency driver perfectly complements the new 12th generation Uni-Q driver array. With a massive vented magnet assembly and a large aluminium wire voice coil driving an exceptionally light, stiff and strong aluminium diaphragm rather than a conventional cone, the dynamics and power handling are outstanding. The distortion performance is also superb. Played loud or soft, in delicate passages or for full-on bass effects, the combination of advanced materials, smart engineering and meticulous attention to detail enables the bass to blend seamlessly with the immaculate midrange and treble.

THE SMALLEST DETAILS, REVEALED

ENGINEERED TO BE FLEXIBLE

The Reference drivers are set in a smooth, strikingly distinctive front baffle. Made from an exceptionally strong laminated aluminium and resin composite, formed in a press under extreme temperatures, it adds tremendous rigidity to the cabinet structure. The baffle also has an acoustic damping function, being connected resiliently to the cabinet via high-loss pads and secured by high tensile bolts. Shadow Flare drastically reduces harmful cabinet diffraction, allowing Uni-Q to work at its highest level. A precision-designed surface extends the waveguide effect of Uni-Q for improved clarity, particularly when it comes to the subtle nuances of plucked strings and other percussive sounds.



The Reference speakers are welcomingly undemanding in terms of positioning and are easy to finetune for your listening area by using KEF's innovative Flexible Port Technology, which can reduce port resonance.

There are two options of port tubes, allowing users to modify the sound to suit their room. Plus, the flare and profile of each port has been calculated by computational fluid dynamics to avoid turbulent air noise that might colour the sound, another part of the complex jigsaw that is The Reference's breath-taking performance.






COMPUTER-MODELLED CABINET

Finished by hand in pair-matched wood veneers or sumptuous high-gloss to complement the sleek composite front baffle, the beauty of The Reference cabinets lies deeper than their purposeful architectural looks.

Expertly engineered using finite element analysis to determine the ideal shape and bracing geometry, the structure is carefully designed to minimise the effect of standing waves, which can otherwise cause irregularity and resonance in driver output. By using constrained layer damping techniques to absorb unwanted vibrations and massive internal bracing to strengthen the entire structure, The Reference enclosures are virtually inert. And with no panel resonance, stray reflections or box coloration effects to muddy the sound, the midrange and bass you hear is exceptionally smooth, clean and pure.







REFERENCE 5 Meta



If you are serious about experiencing the ultimate in sound reproduction, the Reference 5 Meta exemplifies the passion for innovation that underpins The Reference design philosophy.

Each of the three-way floorstanding loudspeakers aligns four powerful 165mm (6.5 inch) bass drivers and the 12th generation Uni-Q point source driver array, with 125mm (5 inch) midrange cone and 25mm (1 inch) aluminium dome tweeter with MAT™.

With KEF's patented tangerine waveguide acting like an acoustic lens to optimise the wave front, the dispersion is wider and more even than is possible with any conventional speaker – and with

no surface discontinuities to muddy the sound, the clarity is exceptional. The bass extension of four potent LF drivers with a combined radiating area equal to a 12-inch subwoofer is as lavish as you would expect, but with far lower distortion. Low frequencies are reproduced with agility and total control, seamlessly integrating with the Uni-Q output to create an allenveloping soundfield of accuracy and depth. The new addition of MAT absorbs 99% of the unwanted sound that comes from the rear of the tweeter, eliminating the resulting distortion and providing a more natural acoustic performance. For music or film, it is quite literally a revelation.

REFERENCE 3 Meta



Sharing the design DNA of Reference 5 Meta, Reference 3 Meta has the same uncanny ability to generate an intricate, emotionally compelling threedimensional soundstage that places you right at the heart of the original
the Reference 3 Meta allows performance.

At its heart sits the 12th generation Uni-Q driver array with Metamaterial Absorption Technology (MAT), the latest technological development from KEF, and one which puts you solidly experience of music or drama like at the hear of the action. The Three-way design with two 165mm (6.5 inch) bass drivers perfectly positioned above and below the Uni-Q point source driver array. Fidelity across the midrange and treble is outstanding, with

a smooth, flat on-axis frequency response and balanced response in other directions.

Together with Uni-Q's broad, inclusive dispersion characteristics, everyone in the room to enjoy the same rich, spatially precise acoustics without being restricted to a conventional 'sweet spot'. Lyrical, finely nuanced and astonishingly powerful when required, the speakers intensify the few other speakers can.





REFERENCE 1 Meta



The one standmount model in the Reference series, Reference 1 Meta characteristics that distinguish could be the only loudspeaker you need to enjoy expansive, premium quality sound. A threeway design of high-performance capabilities, it incorporates all the groundbreaking innovations of the 12th generation Uni-Q driver array with Metamaterial Absorption Technology (MAT).

Pairing the Uni-Q MF/HF driver array with the 165mm (6.5 inch) aluminium cone bass driver, Reference 1 Meta creates a compellingly realistic soundstage out of all proportion to its relatively modest size.

Mounted on shelves or the KEF S-RF1 floor stands, the

inherently wide, even dispersion the Uni-Q driver array also makes Reference 1 Meta an ideal rear channel home theatre speaker in a system with the power to touch your heart as well as your mind.



REFERENCE 4 Meta









As the main source of dialogue and vocals, the centre channel is critical to the realism of the home theatre experience and your emotional engagement with what is on screen.

Uni-Q point source driver array with MAT between four 165mm (6.5 inch) bass drivers, Reference 4 Meta reproduces every last detail of what the director or the artist intended with total fidelity spatially precise, stunningly clear and with a dynamic range that

takes rapid transitions effortlessly in its stride. This centre speaker can also be used as Left-Centre-Right speaker for home theatre setup.

For movie lovers looking for total By placing the latest 12th generation immersion, Reference 4 Meta is the last word in absolute quality. For clarity, detail and emotional depth, it is a revelation.



REFERENCE 2 Meta



With the same 12th generation
Uni-Q point source driver array
with MAT flanked by two powerful
165mm (6.5 inch) bass drivers in
a close-box design, Reference 2
Meta has the uncanny ability to
completely immerse you in both
music and movies.

Designed for people with smaller rooms but demand full-scale, high-performance sound, Reference 2 Meta delivers on both fronts.

It reveals all the subtleties embedded in movie soundtracks and music recordings with the same astonishing realism and clarity as the larger Reference 4 Meta. The dynamics, spatial precision and dispersion characteristics are just as outstanding, with the innovative configuration of advanced drivers flawlessly integrating LF, MF and HF response to reproduce every detail of the recorded signal with total fidelity.



PERFORMANCE PLINTHS AND STANDS



To prevent any vestigial cabinet vibrations from being transmitted through the floor of the listening area, Reference 5 Meta and Reference 3 Meta are solidly grounded on a performance plinth and spike set developed with attention to detail. The precisionengineered plinth has a built-in spirit level, and the spike sets are cleverly designed for ease of adjustment, with the screws neatly concealed by a smart machined cap.

The S-RF1 Floor Stand provides the perfect platform for your speakers to perform. Designed to partner Reference 1 Meta speakers, they boast a mounting system with integrated cable management that allows wires to be hidden.



SPECIFICATIONS







Model

Design

Drive units

Frequency range free field (-6dB)

Frequency range typical in room bass response (-6dB)
Frequency response (±3dB)

Crossover frequency

Amplifier requirements
Sensitivity (2.83V/ 1m)

Harmonic distortion 2nd & 3rd harmonics (90dB, 1m)

Maximum output (peak sound pressure level at 1m with pink noise)

Impedance

Weight

Dimensions (H \times W \times D) (with grille and terminal)

Dimensions (H \times W \times D) (with grille, terminal & plinth)

Standard finishes

FI / (/		
Three-way bass reflex	Three-way bass reflex	Three-way bass reflex
Uni-Q driver array:	Uni-Q driver array:	Uni-Q driver array:
HF: 25 mm (1 in.)	HF: 25 mm (1 in.)	HF: 25 mm (1 in.)
aluminium dome with MAT	aluminium dome with MAT	aluminium dome with MAT
MF: 125 mm (5 in.)	MF: 125 mm (5 in.)	MF: 125 mm (5 in.)
aluminium cone	aluminium cone	aluminium cone
Bass units:	Bass units:	Bass units:
LF: 165 mm (6.5 in.)	LF: 2 x 165 mm (6.5 in.)	LF: 4 x 165 mm (6.5 in.)
aluminium cone	aluminium cone	aluminium cone
Short port: 40 Hz - 45 kHz	Short port: 38 Hz - 45 kHz	Short port: 35 Hz - 45 kHz
Long port: 37 Hz - 45 kHz	Long port: 35 Hz - 45 kHz	Long port: 32 Hz - 45 kHz
30 Hz	28 Hz	25 Hz
45 Hz - 35 kHz	43 Hz - 35 kHz	40 Hz - 35 kHz
450 Hz, 2.1 kHz	450 Hz, 2.1 kHz	450 Hz, 2.1 kHz
50 - 200 W	50 - 300 W	50 - 400 W
85 dB	86 dB	88 dB
<0.5% 40 Hz - 100 kHz	<0.5% 40 Hz - 100 kHz	<0.5% 40 Hz - 100 kHz
<0.2% 200 Hz - 2 kHz	<0.2% 200 Hz - 2 kHz	<0.2% 200 Hz - 2 kHz
<0.1% 2 kHz - 20 kHz	<0.1% 2 kHz - 20 kHz	<0.1% 2 kHz - 20 kHz
111 dB	113.5 dB	116 dB
4 Ω (min. 3.2 Ω)	4 Ω (min. 3.2 Ω)	4 Ω (min. 3.2 Ω)
18.2 kg (40.1 lbs.)	51.3 kg (113.1 lbs.)	60.2 kg (132.7 lbs.)
440 x 205 x 422 mm	1155 x 205 x 462 mm	1350 x 205 x 462 mm
(17.3 x 8.1 x 16.6 in.)	(45.5 x 8.1 x 18.2 in.)	(53.1 x 8.1 x 18.2 in.)
N/A	1207 x 323 x 467 mm	1402 x 323 x 467 mm
N/A	(47.5 x 12.7 x 18.4 in.)	(55.2 x 12.7 x 18.4 in.)








REFERENCE 2 Meta	REFERENCE 4 Meta	Model	REFERENCE 8b
Three-way closed box	Three-way bass reflex	Design	Force cancelled closed box
Uni-Q driver array:	Uni-Q driver array:	LF Drive unit	2 × 225mm (9 in.)
HF: 25 mm (1 in.) aluminium dome with MAT MF: 125 mm (5 in.)	HF: 25 mm (1 in.) aluminium dome with MAT MF: 125 mm (5 in.)	Frequency range at 90dB output in free-space mode (-6dB)	18Hz
aluminium cone Bass units: LF: 2 x 165 mm (6.5 in.)	aluminium cone Bass units: LF: 4 x 165 mm (6.5 in.)	Frequency response at 90dB output in free-space mode (±3dB)	24Hz
aluminium cone	aluminium cone	Amplifier	2 × 500W Class D with switched
65 Hz - 45 kHz	Short port: 43 Hz - 45 kHz Long port: 40 Hz - 45 kHz		mode power supply and DSP based control section
46 Hz	33 Hz	Maximum output (peak sound pressure level at 1m 50Hz)	110dB
80 Hz - 35 kHz	48 Hz – 35 kHz	— Low pass filter variable	Variable frequency: 40Hz to 160Hz
450 Hz, 2.1 kHz	450 Hz, 2.1 kHz	Low pass filter variable	Variable slope: 12dB/oct, 18dB/oct,
50 - 300 W	50 - 400 W	_	24dB/oct LFE mode: 350Hz, 18dB/oct
86 dB	88 dB	Inputs	RCA phono sockets
<0.5% 40 Hz - 100 kHz	<0.5% 40 Hz - 100 kHz		Analogue XLR socket Speaker level inputs
<0.2% 200 Hz - 2 kHz <0.1% 2 kHz - 20 kHz	<0.2% 200 Hz - 2 kHz <0.1% 2 kHz - 20 kHz	Link out	RCA phono sockets
113.5 dB	116 dB	Net internal volume	23L
	110 db	Weight	34kg (75.0lbs.)
4 Ω (min. 3.2 Ω)	4 Ω (min. 3.2 Ω)	Dimensions (H × W × D)	398 × 365 × 429 mm
22.8 kg (50.3 lbs.)	45.2 kg (99.6 lbs.)		(15.7 × 14.4 × 16.8 in.)
205 x 630 x 335 mm (8.1 x 24.8 x 13.2 in.)	205 x 1090 x 463 mm (8.1 x 42.9 x 18.2 in.)	Power requirements	100V - 120V / 220V - 240V ~50/60Hz
N/A	N/A	Power consumption	1000W
		Cabinet finish	Deep Piano Black
High-Gloss White/Blue, High-Gloss White/Champagne, High-Gloss Black/ Grey, High-Gloss Black/Copper, Satin Walnut/Silver		Kent Engineering and Foundry Edition	N/A

KEF reserves the right, in line with continuing research and development, to amend or change specifications. E&OE

FINISHES



The expertly engineered cabinets are finished in a sumptuous high-gloss or richly detailed, pair-matched wood veneers to complement the strikingly distinctive front baffle. Five finishes are available, a combination of three cabinet finishes and five drive unit colours: High-Gloss Black/Copper, High-Gloss Black/Grey, High-Gloss White/Blue, High-Gloss White/ Champagne, and Satin Walnut/ Silver.



High-Gloss Black/Copper



High-Gloss White/Blue



Satin Walnut/Silver



High-Gloss Black/Grey



High-Gloss White/Champagne

REFERENCE 8b



To experience the full impact of dramatic on-screen effects in a home theatre system, bass precision heavily braced, acoustically inert and control are as important as its extension. You want powerful and articulate, not vague or smudged. That's why the Reference 8b subwoofer boasts two 500W Class D amplifiers, each driving a 228mm (9 inch) long-throw, ultra-low distortion driver.

Using KEF's ingenious forcecancelling technology, these

formidably powerful drive units are connected back-to-back in the cabinet. By cancelling out the forces they generate, this configuration allows both driver units to operate more effectively, giving noticeably greater defintion to low frequency effects. If you have not experienced a truly great subwoofer, you will be amazed what a difference it makes to your viewing and listening pleasure.



EXPERIENCE THE REFERENCE

The proof is in the listening.

Hearing The Reference in all its
glory is the only way to appreciate
exactly what this loudspeaker is
capable of.

Find a retailer

