FISHER & PAYKEL

PRELIMINARY SPECIFICATION GUIDE

SINGLE DISHDRAWER™ DISHWASHER, TALL



OVERVIEW

Our built-under DishDrawer™ Dishwashers are installed flush under the countertop, ensuring minimal gaps. Designed to match the Fisher & Paykel family of kitchen appliances with recessed handles for a streamlined look. With a combination of clever technology and simple mechanics, this series 9 DishDrawer™ Dishwasher ensures greater reliability and better wash performance.

- * Energy and water rating to be confirmed
- * Noise subject to change

MODELS

Recessed Handle, Single Tall DishDrawer 60cm, Stainless Steel doors, Top of door User Interface DD24ST4NX9

SERIES & STYLE

Series 9 Contemporary



FEATURES

- Designed to be installed under the countertop, with recessed handles for a seamless look
- 2 Flush fit with cabinetry, ensuring minimal gaps
- 3 The touch-sensitive control panel is located inside, leaving an uninterrupted exterior
- (4) Place anywhere in the kitchen at bench height for easy loading and minimal bending
- (§) Six wash programs, as well as additional Quick wash, Sanitize and Extra Dry modifiers
- © Conveniently knock on the dishwasher door to pause the
- Running at a low decibel rating, this dishwasher does the job without making a fuss
- 8 Flexible racking allows for shelf customisation to suit
- With extra height for taller dishes, and customisable internal shelving
- Wi-Fi enabled and works with the SmartHQ™ app for remote control and notifications

ACCESSORIES

① Cutlery basket included

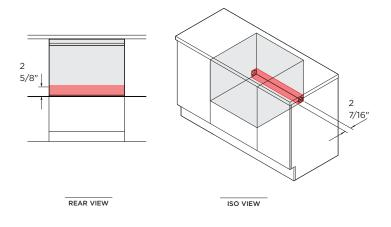
FISHER & PAYKEL

PRELIMINARY SPECIFICATION GUIDE

SINGLE DISHDRAWER™ DISHWASHER, TALL

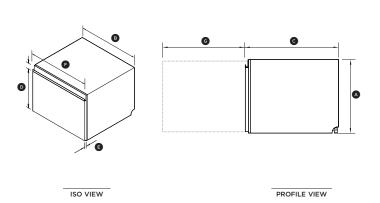
SPECIFICATIONS

Model No.	DD24ST4NX9		
Dimensions	H 17 7/8 W 23 9/16 D 22 9/16		
Weight	68lbs		
Electrical			
Supply	110-120VAC, 60Hz		
Service	9.6A		
Outlet	3-prong grounding type		
Plumbing			
Supply	Supplied hose to suit 3/8" (9mm) male compression fitting		
Pressure	Max. 1 MPa (145psi), min. 0.03 MPa (4.3psi) Max hot water temperature 140°F/60°C		



Service outlet at rear extends both sides, hoses and cords can be routed to either or both sides. Units shown in inch.

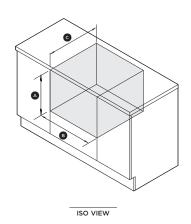
PRODUCT DIMENSIONS



	inch
Overall height	17 7/8
Overall width	23 9/16
© Overall depth*	22 9/16
Height of front panel	17 3/8
© Depth of front panel	13/16
© Width of front panel	23 7/16
Depth of open drawer	21 9/16

^{*}Including front door panel

CAVITY DIMENSIONS: STANDARD INSTALLATION



	inch
Overall height	min 18
B Overall width	23 5/8
© Overall depth	22 3/16