
# Welcome to The Modernist Collection





### The Modernist Collection

For over fifty years, Dacor's luxury appliances have built a legacy of craftsmanship and breakthrough innovations. From the first self-contained ventilation hoods for the residential market, to among the first smart ovens, our history has been defined by delightful innovations featuring beautiful design, intuitive technology, and superior performance.

Today, Dacor is once again reinventing the kitchen with visionary new cooking and cooling experiences that deliver breakthrough innovations, and beautiful and seductive design features. Its intuitive interfaces will surprise and delight today's home chefs and entertainers, making dish preparation effortless. Dacor luxury innovations will ignite your creativity and spark unique, entertaining experiences that bring people together, creating unforgettable moments.

### Dacor's Decades of Innovation

1948

Stananthony Corp. founded

Self-contained Ventilation Hood: First complete system for the residential market

1957

Indoor Electric BBQ:

Patented indoor barbecue for year-round use

1965

The birth of Distinctive Appliances Incorporated

1975

Six-burner Modular Cooking System: Created full kitchen capacity for compact kitchen areas

1977

Full-sized, Self-cleaning, Drop-in Modular Range

1980

Microwave Oven/Ventilation Hood Shelf

1981

Modular Cooking System with Overhead or Downdraft Ventilation

1982

Full-size, Self-cleaning, Drop-in & Free-standing Modular Range

1984

Solid Burner Module

1985

Four- & Six-burner Gas Cooktops with Continuous Platform Grate Design and Overhead or Downdraft Ventilation

1987

30" Pure Convection™ & Self-cleaning Wall Oven for wall or under the counter installations:

New industry category accommodated the needs of home chefs with larger oven capacity

1989

Five Burner, Sealed-gas, Glass Cooktop

Monochromatic Styling Ceran® Glass Cooktop Module with Halogen/Quick Start Elements

1990

Five-burner Ceran Cooktop with Halogen Elements

Raised Ventilation Downdraft System with Electronic Control

### 1991

30" Double Wall, Pure Convection & Self-cleaning Oven

### 1993

27" and 30" Double Electric Wall Oven with Two (Larger) Pure Convection Cells

Dual-fuel Gas & Electric Cooktop Cooking

### 1994

27" Warming Oven

### 1995

Four-sided Beveled Glass Electric Cooktop with "Touch Controls"

The Dacor Great<sup>™</sup>: 14" Grate Allows for a 40% Larger Cooking Surface

Professional Dual-fuel Ranges set the standard for luxury

### 1996

An All-gas Convection 30" Range with Self-cleaning Oven

48" Cooktop with a One-piece, Easy-to-Clean Spill Basin & Sealed Burners

### 1997

World's first patented Infrared Ceramic Gas Broiler inside a Pure Convection Self-cleaning Electric Oven

### 1999

Introduced a Butterfly Bake Element<sup>TM</sup>: Created a higher performance traditional bake mode

### 2001

First Outdoor Grill with Halogen Lights

First "Fully" Integrated Warming Oven

### 2002

Epicure 52" Outdoor Grill

### 2003

Largest Capacity Dishwasher in the Industry (30" wide): 40% greater capacity than any other dishwasher

### 2005

Wall Oven Discovery Controller

S G Cookware Collection

### 2013

Discovery iQ Wall Oven:

First smart oven with an integrated wireless tablet, creating the connected kitchen

### 2017

Modernist Collection launches new era of innovative and intelligent luxury for the kitchen



### Refrigeration

## Lights. Camera. Action.

Stylish innovation takes the stage as alluring design and intuitive technology come together in the Modernist Collection Refrigerators and Freezers.

Understated, true-flush doors in graphite brushed stainless steel open to dramatic effect. A dazzling interior, inviting LED lighting, and Cocktail Ice™ transform dinner time into show time. EPA-awarded and Energy Starcompliant, our refrigeration solutions feature powerful food preservation systems and integrated Wi-Fi and dual interior cameras make on-the-go meal planning a breeze. Available in a range of sizes, our high-touch, high-tech refrigerators and freezers are the centerpiece of any dream kitchen.

### Cool Choice

With our complete line-up of refrigerators and freezers, Dacor gives you the freedom to design your dream kitchen. True-flush installation ensures our impressively tall door exteriors will integrate beautifully into any kitchen design. Choose from multiple sizes and configurations, and install the columns separately to suit a unique space or side-by-side for a more traditional look. Whether you select our silver or graphite stainless steel finish, these sleek columns will steal the show.

### Refrigerator Columns

All of our refrigerator columns are beautiful inside and out. Available in 24", 30", and 36" widths, with right- or left-hand door swing, they feature advanced technology that preserves food at peak freshness and helps you manage your kitchen.

### Freezer Columns

Our freezer column line-up features a variety of sizes, so you can make the most of your ideal kitchen layout. From the slender 18" to the generous 36", our range of freezer models offers unparalleled selection.







30" Column Refrigerator



36" Column Refrigerator





18" Column Franza



24" Column Freezer



30" Column Freezer



36" Column Freezer

Models shown are Graphite Stainless Steel. Panels, handles and kick plates sold separately

### Refrigerator and Freezer Columns

Like the perfect host, our true-flush refrigerator and freezer columns bring people together and spark conversation. Inside, expansive LED lighting illuminates the stunning stainless steel walls and aluminum and glass accents. Intuitive features like iQ Remote View<sup>TM</sup> with dual cameras, Push-To-Open Door Assist<sup>TM</sup>, and the waist-high Hidden Touch Control Panel simplify shopping and kitchen tasks. There's refreshment on tap with our interior filtered water dispenser and dual icemaker featuring Cocktail Ice<sup>TM</sup>. PreciseCooling<sup>TM</sup> technology, along with dedicated compressors and evaporators in each column, maintain food freshness and preserve flavor – because memorable evenings begin with the best ingredients.

#### Unparalleled Design

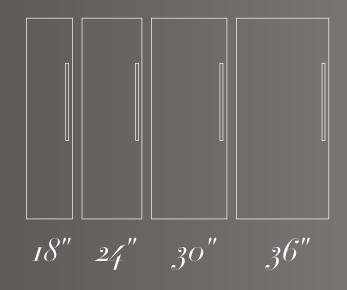
- True-flush refrigerator and freezer columns
- SpaceMax<sup>TM</sup> large capacity storage
- Authentic materials: stainless steel interior walls, glass and aluminum details
- 3DLighting<sup>TM</sup>: LED lighting flush with ceiling and walls

#### Thoughtful Innovations

- Push-To-Open Door Assist™
- · Hidden Touch Control Panel at waist height
- FreshZone<sup>™</sup> Drawer with three temperature settings for meat/fish, chilled drinks or dairy
- · iQ Remote View™ with dual cameras
- · Dedicated compressor and evaporator for each column

#### Refreshing Touches

- Interior water dispenser in every refrigerator column
- Dual Icemaker including high performance standard ice maker in every freezer column with Cocktail Ice<sup>TM</sup> Maker in 24", 30", and 36" models
- Separate water filters in every column for fresh filtered water and ice



Available Panel-ready. Graphite or Silver Stainless Steel panels sold separately. Column Refrigerators come in 24", 30", and 36" widths. Column Freezers available in 18", 24", 30", and 36" widths.



Graphite Stainless

Silver Stainless






iQ Remote View™ with Dual Cameras



Flush LED Lighting



Hidden Waist-height Touch Control Panel



True-flush Installation



Cocktail Ice™

### French Door Bottom Freezer

Whether you're throwing an intimate dinner or a lavish feast, our Energy Star-rated French door refrigerators can handle it all. Spill-proof, low-profile glass shelves easily accommodate a multitude of foods and beverages. Never run out of room with SpaceMax<sup>TM</sup> large capacity storage and a hidden freezer storage compartment. Full extension, soft-close drawers and customizable storage racks allow the refrigerator to adapt to your entertaining needs. Best-in-class food preservation technology keeps everything fresh and flavorful. The French door model houses a dedicated compressor and dual evaporators, and PreciseCooling<sup>TM</sup> ensures even airflow distribution. FreshZone<sup>TM</sup> Drawer with customizable temperature settings help you maximize the life of your ingredients for unforgettable meals.

#### Spacious and Versatile

- SpaceMax<sup>TM</sup> large capacity storage
- Full extension, soft-close doors
- Customizable storage racks
- Spill-proof, low-profile glass shelves
- Hidden freezer storage compartment
- Stainless steel interior with illuminated LED light columns

#### Fresh and Flavorful

- PreciseCooling technology minimizes temperature fluctuation
- FreshZone<sup>™</sup> Drawer with customizable temperatures for flexible food storage
- Iwo evaporators and compressor for ideal food preservation




Interior Water Dispenser



Spill-proof, Low-profile Glass Shelves

Available in Panel-ready or Silver Stainless Steel. Panels, handles and kick plate sold separately.









### Cooking

### Savor the Moment

Transform ingredients into signature dishes and meals into memories. The Modernist Collection cooking line blends innovative technology and thoughtful design for extraordinary performance. All ovens feature Real Steam<sup>TM</sup> or Steam Assist for a healthy, versatile cooking solution that preserves moisture and nutrients in food. Four Part Dual Pure Convection ovens deliver superior heat and airflow distribution for faster and more even baking, roasting, and broiling. Cooktops offer dual-stack burners and induction Flex Zones<sup>TM</sup> for maximum flexibility. Smart technology like built-in Wi-Fi and the Dacor iQ Kitchen App make multi-tasking easier. Ambient exterior lighting and beautifully functional interior lights set the mood while the VirtualFlame<sup>TM</sup> and LCD touch panels surprise and delight. Powerful, smart, and alluring, our cooking products make every meal a masterpiece.



Illumina™ knobs and ambient lighting



7" Tilt-up LCD Touchscreen Control Panel



Real Steam $^{\text{TM}}$  Oven

# Pro Dual-Fuel Steam Ranges

Get the best of both worlds in our Pro dual-fuel steam ranges. Real Steam<sup>TM</sup> offers a healthier, faster, and more versatile preparation combined with the power of convection. Complex menus are no match for the Four Part Dual Pure Convection oven where you can cook different types of food without odor transfer or uneven cool and hot zones. Dual-stack sealed burners are powerful enough to sear meat yet precise enough to melt chocolate. Warm and sophisticated ambient lighting complements our Illumina<sup>TM</sup> Knobs while BrightVue<sup>TM</sup> interior lighting gives everyone a peek into cooking progress. SoftShut<sup>TM</sup> Doors and Glide Racks keep things running smoothly, and built-in Wi-Fi gives you complete control even when you're away from the kitchen.

- Real Steam<sup>™</sup> available in 48" Pro Range (small oven)
- Steam Assist in 36" Pro Range oven
- Four Part Dual Pure Convection
- Ambient lights and Illumina™ Knobs
- BrightVue<sup>™</sup> interior lighting combines LED and halogen for clear viewing
- · Powerful 22k BTU burners and integrated electric griddle
- Wi-Fi Smart iQ Control with App
- 7" LCD touchscreen control panel





Upper Microwave Convection Over



7" LCD Touch Control Panel with Guided Cooking




Four Part Dual Pure Convection Lower Oven with Steam Assist

## Combination Speed Oven

Convenience and sleek style help make the most of your kitchen space with the combination oven. We've combined microwave convection, pure convection, and steam cooking into one, so you can defrost, proof, broil, and reheat with convenience and ease. The upper microwave convection oven features advanced cooking modes to sear with speed-convection or healthy-fry foods. Make juicier food, flakier crusts, and more vibrant vegetables in the lower oven, which offers Steam Assist for steam roasting and baking. An LCD touch panel plus remote Wi-Fi monitoring and control via the Dacor iQ Kitchen app give you precise control over the entire unit. Flush installation means only your food will stand out.

- Convection Microwave Oven (upper)
- Four Part Dual Pure Convection Oven with Steam Assist (lower)
- 7" LCD control panel with guided cooking
- Integrated Wi-Fi/iQ Control
- BrightVue<sup>™</sup> interior lighting combines LED and halogen for clear viewing (lower)
- RadiantVue<sup>™</sup> combines metal mesh and LED interior light (upper)
- Glide Racks





### Double & Single Convection Wall Ovens

Our convection wall ovens in single and double configurations blend Steam Assist and Four Part Dual Pure Convection for powerfully precise cooking and baking. Steam roast and steam bake modes use the benefits of moisture to help turn out healthy, flavorful dishes, from colorful, nutritious vegetables, to flaky pastry, to roast turkey. Interior BrightVue<sup>TM</sup> lighting and the temperature probe help you pinpoint doneness, while the LCD touch panel and iQ Control give you total command. The Modernist Collection wall ovens ensure every meal is worthy of applause.



- Steam Assist
- Large capacity of 4.8 cubic feet in each oven
- 7" LCD control panel with guided cooking
- Integrated Wi-Fi/iQ Control
- BrightVue<sup>TM</sup> interior lighting combines LED and halogen for clear viewing
- · SoftShut™ Doors and Glide Racks
- Flush installation



Water Reservoir holds up to 22 ounces




Four Part Dual Pure Convection for superior results



Steam Assist brings benefits of moisture to your cooking







Silver Stainless Steel

30'

30"






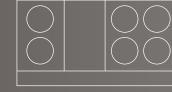
### Pro Rangetops

Our pro rangetops, available in 36" or 48", combine beauty and function to help you create unforgettable meals. Each features an electric griddle and highpowered dual-stack sealed burners with a range of 22K BTU down to precision simmering and melting at low heat. We're proud to be the first to offer a cooking surface coated in a premium Diamond-Like-Carbon finish that is highly durable, heat-resistant, and easy to clean. Not only is this finish functional, it beautifully reflects light to create warmth alongside our Illumina™ Knobs and ambient lighting. With integrated Wi-Fi for remote monitoring and Bluetooth®-enabled auto connectivity to the hood, you're in control of the kitchen, even while entertaining.

- Four (36") or six (48") dual-stack sealed brass burners
- Electric griddle
- Dual brass burner with range from Simmer to 22k BTU
- Illumina Knobs and ambient lighting
- Integrated Wi-Fi/iQ Control
- Auto-connect to hood











# Gas Cooktops

Style meets substance in our beautifully functional gas cooktops. Our 30" and 36" gas cooktops feature a central 18.5K BTU dual brass burner and four or five sealed burners, respectively. Plus, all burners automatically reignite if accidentally extinguished from gusts, water, or vibrations. Alluring Illumina<sup>TM</sup> Knobs bring sophistication, as does the elegant Diamond-Like-Carbon coating finish that stands up to intense heat, cleans up easily, and reflects light evenly with no glare. Integrated Wi-Fi and iQ control with Bluetooth® connectivity to the hood make this one smart cooktop.

- 18.5K BTU dual brass burner
- Sealed cooktop burners
- · Dishwasher-safe illuminated knobs
- Integrated Wi-Fi/iQ Control
- Auto-connect to hood







30"





### Induction Cooktops

Our induction cooktops in 30" and 36" sizes are guaranteed to stop the show. The VirtualFlame™ and LCD touch control panel with guided cooking are beautifully functional touches for dazzling control. 4800-watt power coils deliver faster heating and multiple Flex Zones™ offer accommodating pots and pans of various sizes. With the residual heat warning and child safety lock, your guests and little ones can join in the fun without holding back.

- Up to nine cooking zones (36")
- Up to six cooking zones (30")
- $VirtualFlame^{TM}$
- 7" LCD touchscreen control panel with guided cooking
- Child Lock and Residual Heat Indicator safety features












### Microwave Drawer

Signature dishes come out perfectly every time with our microwave drawer. Featuring pre-set modes for proofing, slow baking, and warming, it monitors interior air humidity and automatically adjusts cooking times and power levels. Minimalist on the outside and powerful on the inside, our microwave-in-adrawer, with one-touch push-to-open door and auto-timed shut-off, is the perfect kitchen assistant.

- One-touch push-to-open door
- Premium glass touch panel
- 1.2 cubic feet capacity
- Smart Moisture Sensor determines and monitors interior air humidity and automatically adjusts cooking times





# Warming Drawer

Our beautifully designed warming drawer keeps any culinary masterpiece at its best. With a capacity of two cubic feet and temperature settings that range from 85° - 200°, our warming drawer easily accommodates multiple dishes. Convenient one-touch push-to-open doors and auto-timed shut-off leave you free to relax with your guests until ready to serve.

- · One-touch push-to-open door
- Temperature range from 85° 200°
- Auto-timed shut-off
- 1.6 cubic feet capacity
- Flush installation

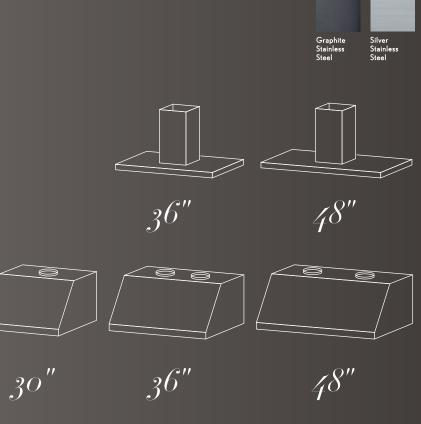




### *Ventilation*

The Modernist Collection hoods add visual drama to any kitchen. Available in wall-mounted canopy and island styles, our hoods feature three fan speeds and up to 1,200 CFM. Integrated smart functionality connects hoods to our cooktops and ranges via Bluetooth® and automatically activates them when ventilation is needed. A sleek, understated full-touch display is within easy reach and LED lighting illuminates your workspace and welcomes guests.

- Three tan speeds and up to 1,200 CFM
- Full-touch display
- LED lighting
- Auto-connect to rangetops and cooktops





### Dishwasher


After dinner, relax with your guests while our Modernist Collection dishwasher does the work. Our 24" dishwasher has three racks to accommodate up to 14 place settings. WaterWall<sup>TM</sup> Technology evenly distributes a high-pressure wall of water from corner to corner for crystal clear dishes. Our Zone Booster<sup>TM</sup> technology, featuring five nozzles, offers the industry's widest targeted cleaning zone. With quiet 42dB operation, you'll only hear the laughter and good conversation. At the end of the cycle, the AutoRelease<sup>TM</sup> feature opens the door to release steam while the fan manages moisture. Clean up beautifully with our Modernist Collection dishwasher.



- 5-Nozzle Zone Booster for targeted and effective cleaning
- WaterWall Technology
- Quiet 42dB operation
- Elegant hidden control panel
- · Three Rack System



Powerful, Versatile and Quiet Performance





Silver Stainless Steel

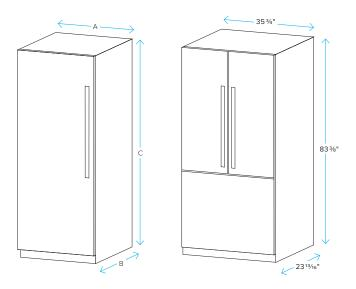
2/1

# Specifications

Column Retrigeration and Freezer / French Door Refrigerator with Bottom Freezer	pages 28 - 29
Pro Dual-Fuel Steam Range	pages 30 - 31
Wall Oven	pages 32 - 33
Rangetop / Gas Cooktop	page 34
Induction Cooktop	page 35
Ventilation	page 36
Warming Drawer / Microwave	page 37
Dishwasher	page 38

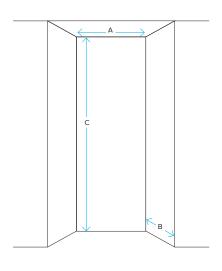
### Column Refrigeration and Freezer Specifications French Door Refrigerator with Bottom Freezer Specifications

#### Dimensions



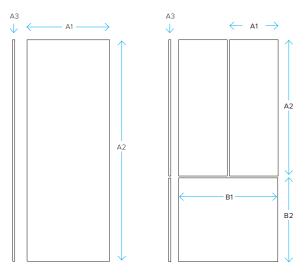
APPLIANCE DIMENSIONS	18"	24"	30"	36"	FRENCH DOOR
A (width)	175/8"	235/8"	29%"	35¾"	35¾"
B (depth)	2313/16"	2313/16"	2313/16"	2313/16"	2313/16"
C (height)	83%"	83%"	83%"	83%"	83%"

#### Cutout Dimensions



INSTALLATION CUTOUT DIMENSIONS*	18"	24"	30"	36"	FRENCH DOOR
A (width)	18"	24"	30"	36"	36"
B (depth)	25"	25"	25"	25"	25"
C (height)	84"	84"	84"	84"	84"

		REFRIGERATORS			FREE	ZERS		FRENCH DOOR
	24"	30"	36"	18"	24"	30"	36"	36"
MODEL NUMBER	DRR24980LAP/RAP	DRR30980LAP/RAP	DRR36980LAP/RAP	DRZ18980LAP/RAP	DRZ24980LAP/RAP	DRZ30980LAP/RAP	DRZ36980LAP/RAP	DRF367500AP
DOOR SWING	Left or Right	Left or Right	Left or Right	Left or Right	Left or Right	Left or Right	Left or Right	
DIMENSIONS	24"	30"	36"	18"	24"	30"	36"	36"
Appliance Dimensions (H × W × D)	83%" × 235%" × 2313/16"	83¾" × 29½" × 23⅓6"	83%" × 35¾" × 23¹¾6"	833/8" × 175/8" × 2313/16"	83¾" × 23½" × 23½"6"	83¾" × 29½" × 23¹¾6"	83%" × 35¾" × 23¹¾6"	83 <sup>3</sup> / <sub>8</sub> " × 35 <sup>3</sup> / <sub>4</sub> " × 23 <sup>13</sup> / <sub>16</sub> "
Required Cutout Size (H × W × D)*	84" × 24" × 25"	84" × 30" × 25"	84" × 36" × 25"	84" × 18" × 25"	84" × 24" × 25"	84" × 30" × 25"	84" × 36" × 25"	84" × 36" × 25"
GENERAL PROPERTIES	24"	30"	36"	18"	24"	30"	36"	36"
Panel Ready	Yes	Yes	Yes	Yes	Yes	Yes	Yes	Yes
Full-height door and hidden venting grille	Yes	Yes	Yes	Yes	Yes	Yes	Yes	N/A
Push-to-Open <sup>™</sup> Door Assist	Yes	Yes	Yes	Yes	Yes	Yes	Yes	N
Internal Water Dispenser	Yes	Yes	Yes	N/A	N/A	N/A	N/A	Yes
iQ RemoteView™ Camera	2	2	2	N/A	N/A	N/A	N/A	N
Deodorizing Filter	Yes	Yes	Yes	N/A	N/A	N/A	N/A	Yes
3DLighting <sup>™</sup>	Yes	Yes	Yes	N/A	Yes	Yes	Yes	Yes
SteelCool™ Stainless Steel Interior	Yes	Yes	Yes	Yes	Yes	Yes	Yes	Yes
Full Width Shelves	4	4	4	3	3	3	3	2
Adjustable Refrigerator Shelves	N/A	N/A	N/A	N/A	N/A	N/A	N/A	2
Tempered, Metal Trim, Spill-proof Shelves	Yes	Yes	Yes	Yes	Yes	Yes	Yes	Tempered Glass/ Metal Trim
Full Extension Drawers (at 90° Open-door Angle)	Yes	Yes	Yes	Yes	Yes	Yes	Yes	Yes
FreshZone™ Drawer - Cheese (37°F)/Cold Drinks (33°F)/Meat or Fish (29°F)	Yes	Yes	Yes	N/A	N/A	N/A	N/A	Yes
Dual Icemaker for standard and Cocktail Ice™	N/A	N/A	N/A	N/A	Yes	Yes	Yes	Yes
Standard Icemaker	N/A	N/A	N/A	Yes	N/A	N/A	N/A	N/A
Crispers	N/A	N/A	N/A	N/A	N/A	N/A	N/A	2
Hidden Box w/ Flip-up Cover	N/A	N/A	N/A	N/A	1	1	1	No
Freezer Drawer	N/A	N/A	N/A	2	2	2	2	2
Drawers	2	2	2	2	2	2	2	N/A
Door Bins	4	4	4	4	4	4	4	6
Door Open Alarm	Yes	Yes	Yes	Yes	Yes	Yes	Yes	Yes
Sabbath Mode	Yes	Yes	Yes	Yes	Yes	Yes	Yes	Yes
CAPACITY	24"	30"	36"	18"	24"	30"	36"	36"
Refrigerator Gross Capacity (cu. ft.)	13.7	17.8	21.6	9.5	13.6	17.6	21.4	14.5 Refrigerator 6.8 Freezer



CUSTOM PANEL DIMENSIONS	18"	24"	30"	36"	FRENCH DOOR
A1 (width)	173/4"	23¾"	29¾"	35¾"	17 ¾"
A2 (height)	79%"	79%"	79%"	79%"	49 3/16"
A3 (depth)	3/4"	3/4"	3/4"	3/4"	3/4"
B1 (width)	N/A	N/A	N/A	N/A	35 ¾"
B2 (height)	N/A	N/A	N/A	N/A	30 %6"
Max Weight	132.0 lbs.	110 lbs.	88.0 lbs.	66 lbs.	Fridge: 59.5 lbs.
					Freezer: 30.9 lbs.

		REFRIGERATORS			FREEZERS			
PERFORMANCE	24"	30"	36"	18"	24"	30"	36"	36"
Dedicated Evaporator & Compressor System	Yes	Yes	Yes	Yes	Yes	Yes	Yes	N/A
2 Evaporators, 1 Compressor	N/A	N/A	N/A	N/A	N/A	N/A	N/A	Yes
Power Cool	Yes	Yes	Yes	N/A	N/A	N/A	N/A	Yes
Power Freeze	N/A	N/A	N/A	Yes	Yes	Yes	Yes	Yes
Frost-free Defrost Process	N/A	N/A	N/A	Yes	Yes	Yes	Yes	Yes
Precise Cooling minimized temperature fluctuation	Yes	Yes	Yes	Yes	Yes	Yes	Yes	Yes
TEMPERATURE RANGE	24"	30"	36"	18"	24"	30"	36"	36"
Refrigerator	34°F (1°C) to 44°F (7°C)	34°F (1°C) to 44°F (7°C)	34°F (1°C) to 44°F (7°C)	N/A	N/A	N/A	N/A	34°F (1°C) to 44°I (7°C)
Refrigerator - Power Cool	34°F (1°C)	34°F (1°C)	34°F (1°C)	N/A	N/A	N/A	N/A	34°F (1°C)
Fresh Zone™ Drawer	37°F (3°C) / 33°F (1°C) / 29°F (-1°C)	37°F (3°C) / 33°F (1°C) / 29°F (-1°C)	37°F (3°C) / 33°F (1°C) / 29°F (-1°C)	N/A	N/A	N/A	N/A	37°F (3°C) / 33°F (1°C) / 29°F (-1°C)
Freezer	N/A	N/A	N/A	5°F (-15°C) to -8°F (-23°C)	5°F (-15°C) to -8°I (-23°C)			
Freezer - Power Freeze	N/A	N/A	N/A	-8°F (-23°C)				
TECHNICAL DETAILS	24"	30"	36"	18"	24"	30"	36"	36"
Current (A)	3	3	3	3	3	6	3	6
Volts (V)	115	115	115	115	115	115	115	115
Frequency (Hz)	60	60	60	60	60	60	60	60
Power Cord Length (in.)	78.34"	78.34"	78.34"	78.34"	78.34"	78.34"	78.34"	78.34"
Plug Type	120V, 3 Prong	120V, 3 Prong	120V, 3 Prong	120V, 3 Prong	120V, 3 Prong	120V, 3 Prong	120V, 3 Prong	120V, 3 Prong
EFFICIENCY	24"	30"	36"	18"	24"	30"	36"	36"
ENERGY STAR Qualified	Yes	Yes	Yes	Yes	Yes	Yes	Yes	Yes
Annual Energy Consumption	260 KWh/year	280 KWh/year	290 KWh/year	465 KWh/year	500 KWh/year	550 KWh/year	580 KWh/year	549 KWh/year

- Silver Stainless Steel: 18", 24", 30", 36" Silver Stainless Steel Door Panels Silver Stainless Steel Modernist Handle 18", 24", 30", 36" Silver Stainless Steel Kick Plates

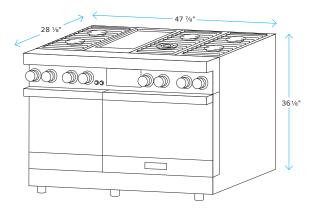
- Graphite Stainless Steel:

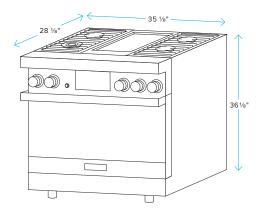
  18", 24", 30", 36" Graphite Stainless Steel Door Panels
  Graphite Stainless Steel Modernist Handle

  18", 24", 30", 36" Graphite Stainless Steel Kick Plates

Pairing Kit for Side-by-Side Installations Replacement Water Filter and Deodorizing Filter

### Pro Dual-Fuel Steam Range Specifications

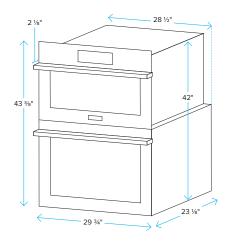


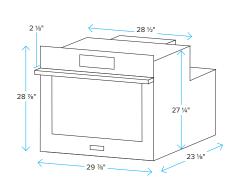


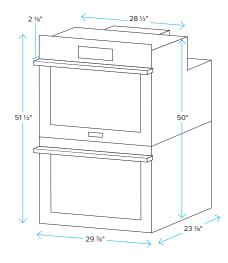
	4	36"		
Model Code	DOP4	DOP36M94D		
Color	Silver or Graphi	Silver or Graphite Stainless Steel		
Appliance Dimensions (H × W × D)	361/s" × 47	361/s" × 357/s" × 281/s"		
Required Cutout Dimensions (H × W × D)	36¾6" - 37½" × 48	36¾6" - 37½" × 48" (min.) × 24" (min.)		
OVEN FEATURES	SMALL OVEN	LARGE OVEN	36"	
Capacity	1.8 cu. ft.	4.8 cu. ft.	4.8 cu. ft.	
Rack Positions	4	6	6	
Convection Type	Single	Dual	Dual	
Lighting	BrightVue™ - LED and Halogen	BrightVue™ - LED and Halogen	BrightVue™ - LED and Halogen	
Door	SoftShut™	SoftShut™	SoftShut™	
Cleaning	GreenClean™	Self Clean, GreenClean™	Self Clean, GreenClean™	
OVEN PERFORMANCE	SMALL OVEN	LARGE OVEN	36"	
Bake (Hidden)	1,000W	3,000W - 8 pass	3,000W - 8 pass	
Broil	2,400W	4,400W - 10 Pass	4,400W - 10 Pass	
Convection Element	2,000W	1,300W + 1,300W	1,300W	
Steam Heater	2,000W	N/A	500W	
OVEN COOKING MODES	SMALL OVEN	LARGE OVEN	36"	
Bake	175°F (80°C) - 550°F (285°C)	175°F (80°C) - 550°F (285°C)	175°F (80°C) - 550°F (285°C)	
Broil	Low - High	Low - High	Low - High	
Convection Bake	175°F (80°C) - 550°F (285°C)	175°F (80°C) - 550°F (285°C)	175°F (80°C) - 550°F (285°C)	
Convection Roast	175°F (80°C) - 550°F (285°C)	175°F (80°C) - 550°F (285°C)	175°F (80°C) - 550°F (285°C)	
Convection Broil	175°F (80°C) - 550°F (285°C)	175°F (80°C) - 550°F (285°C)	175°F (80°C) - 550°F (285°C)	
Four Part Dual Pure Convection	175°F (80°C) - 550°F (285°C)	175°F (80°C) - 550°F (285°C)	175°F (80°C) - 550°F (285°C)	
Steam Bake	230°F (110°C) - 550°F (285°C)	N/A	230°F (110°C) - 550°F (285°C)	
Steam Roast	230°F (110°C) - 550°F (285°C)	N/A	230°F (110°C) - 550°F (285°C)	
Pure Convection Sear	N/A	Cooking Progress 175°F (80°C) - 475°F (245°C)	Cooking Progress 175°F (80°C) - 475°F (245°C)	
		Preheating, Searing 250°F (120°C) - 550°F (285°C)	Preheating, Searing 250°F (120°C) - 550°F (285°C)	
Steam Cooking	Real Steam™	N/A	Steam Assist	
ADDITIONAL MODES	SMALL OVEN	LARGE OVEN	36"	
Keep Warm (3HR)	Yes	Yes	Yes	
Low Proof	85°F (30°C) - Steam	95°F (35°C)	95°F (35°C)	
Proof	95°F (35°C) - Steam	105°F (40°C)	105°F (40°C)	
Stone Mode	N/A	175°F (80°C) - 550°F (285°C)	175°F (80°C) - 550°F (285°C)	
Dehydrate	N/A	105°F (40°C) - 225°F (105°C)	105°F (40°C) - 225°F (105°C)	
Gourmet Cook	N/A	Yes	Yes	
Sabbath Mode	Yes	Yes	Yes	
Fine Steam	Yes	NA	N/A	
Guided Steam Cook (Auto Steam Cook)	Yes	NA	N/A	
OPTIONAL MODES	SMALL OVEN	LARGE OVEN	36"	
Temperature Probe	Yes	Yes	Yes	
InstantHeat™ (No Preheat)	N/A	Conv.Roast / Conv.Bake	Conv.Roast / Conv.Bake	
Steam Proof (Add Steam Proof)	Yes	N/A	N/A	

	4	36"	
STEAM PROPERTIES	SMALL OVEN	LARGE OVEN	36"
Туре	Real Steam™	N/A	Steam Assist
Water Tank Size	1.5L	N/A	0.65L
Water Tank Location	Top Front	N/A	Cavity front
BURNER PERFORMANCE	4:	8"	36"
Total Number of Cooktop Burners	6 + Electr	ic Griddle	4 + Electric Griddle
Left Front (BTU)	18,000 Dua	al (Simmer)	18,000 Dual (Simmer)
Left Rear (BTU)	16,000 Stack	Dual (Simmer)	16,000 Dual (Simmer)
Center Front (BTU)	22,000 Du	al (Simmer)	N/A
Center Rear (BTU)	9,000 Stack I	Dual (Simmer)	N/A
Right Front (BTU)	16,000 Stack	Dual (Simmer)	22,000 Dual (Simmer)
Right Rear (BTU)	16,000 Stack	Dual (Simmer)	9,000 Stack Dual (Simmer)
Griddle	1,40	00W	1,400W
Sealed Burners	Ye	es	Yes
Perma-Flame™ (Auto re-ignition)	Ye	es	Yes
Type of Grate	Continuou	s Cast Iron	Continuous Cast Iron
CONTROL FEATURES	4	8"	36"
7" LCD Control Panel	Ye	es	Yes
Control Method	7" Pop-	up LCD	7" Pop-up LCD
Wi-Fi	Ye	es	Yes
Bluetooth® (Hood Connection)	Ye	es	Yes
Illumina™ Burner Knobs	Ye	es	Yes
Ambient Lighting	Ye	es	Yes
Clock	(12HR /	24HR)	(12HR/ 24HR)
Delay Start	Ye	es	Yes
Kitchen Timer	Ye	es	Yes
Sound On/Off (4 Level)	Ye	es	Yes
Manual Lighting On/Off	Ye	es	Yes
TECHNICAL DETAILS	4:	8"	36"
AMP	5	0	50
Volts (V)	240	/ 208	240 / 208
Frequency (Hz)	6	0	60
Energy Source	Gas and	Electric	Gas and Electric
Gas Type		al Gas	Natural Gas
	Natural Gas (I	High Altitude) Propane	Natural Gas (High Altitude) Liquid Propane
		(High Altitude)	Liquid Propane (High Altitude)
ACCESSORIES	SMALL OVEN	LARGE OVEN	36"
Glide Racks	N/A	2	2
Standard Rack	1	1	1
Temperature Probe	1	1	1
Steam Tray	2 N/A		N/A
Half Steam Tray	2 N/A		N/A
Brass Burner Caps	Ye	Yes	
Black Burner Caps	Ye	es	Yes
Wok Ring		1	1
Cookie Sheets (Set of 3)	Optional		Optional

### Wall Oven Specifications

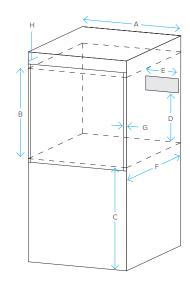


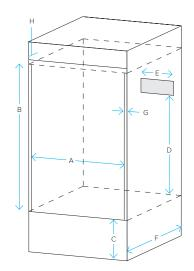




		COMBINATION SPEED OVEN	SINGLE WALL OVEN	DOUBLE W	VALL OVEN
Model Code	Model Code		DOB30M977SS/SM		977DS/DM
Available Colors		DOC30M977D Silver or Graphite Stainless Steel	Silver or Graphite Stainless Steel		e Stainless Steel
DIMENSIONS		COMBINATION SPEED OVEN	SINGLE WALL OVEN		VALL OVEN
Appliance Dimensions (H × W × D)		43 3/8" × 29 3/4" × 23 1/8"	28 %" × 29 %" × 23 1/8"		7/8" × 23 1/8"
Required Cutout Size (Standard Inst	allation) (H × W × D)	421/4" × 281/2" × 231/2"	27¼" × 28½" × 23½"	50¼" × 28	
Required Cutout Size (Flush Installat		43¹¹/₁6" × 30¹¼" × 24¾"	29" × 301/4" × 247/6"	51%" × 30	
FEATURES	aony (11 ·· W ·· D)	COMBINATION SPEED OVEN	SINGLE WALL OVEN	UPPER	LOWER
Туре		MWO Convection / Convection Steam Oven	Single	Double	2011211
Capacity (cu.ft) (Microwave Oven)		1.9	N/A	N/A	N/A
Capacity (cu.ft) (Oven)		4.8	4.8	4.8	4.8
Soft Close Door (Oven)		SoftShut™	SoftShut™	SoftShut™	SoftShut™
Cleaning (Oven)		Self-Clean, GreenClean™	Self-Clean, GreenClean™	Self-Clean, GreenClean™	Self-Clean, GreenClean™
Installation		Flush	Flush	Flu	ush
Control Panel		7" LCD Control Panel	7" LCD Control Panel		ntrol Panel
Integrated Wi-Fi / iQ Control		Yes	Yes	Yes	Yes
Convection Type (Oven)		Dual Convection with Mesh Filter	Dual Convection with Mesh Filter	Dual Convection with Mesh Filter	Dual Convection with Mesh Filter
Lighting		RadiantVue™ (upper) RadiantVue™ (lower)	BrightVue™	VueLight™ - 2 Halogen Bulbs + Door LED	BrightVue™
CONTROL FEATURES		COMBINATION SPEED OVEN	SINGLE WALL OVEN	UPPER	LOWER
Microwave Convection Oven	Clock	Yes (12HR/ 24HR)	N/A	N/A	N/A
(Upper)	Kitchen Timer	Yes	N/A	N/A	N/A
	Lamp On/Off	Yes	N/A	N/A	N/A
	Child Lock	Yes	N/A	N/A	N/A
	Sound	Yes	N/A	N/A	N/A
	Wi-Fi	Yes (Monitor Only)	IVA	IVA	IVA
Convection Oven w/ Steam Assist	Wi-Fi On/Off	Yes	Yes	Yes	Yes
Convection Oven w/ Steam Assist	Smart Control Key	N/A	Yes	Yes	Yes
	Language Options	Yes	Yes	Yes	Yes
	Clock	Yes (12HR/ 24HR)	(12HR/ 24HR)	(12HR/ 24HR)	(12HR/ 24HR)
	Delay Start	Yes (oven only)	Yes	Yes	Yes
	Kitchen Timer	Yes	Yes	Yes	Yes
	Sabbath Mode	Yes	Yes	Yes	Yes
	Child Lock	Yes	Yes	Yes	Yes
	Sound	Yes	Yes	Yes	Yes
	Energy Saving	Yes	Yes	Yes	Yes
	Demo Mode	Yes	Yes	Yes	Yes
COOKING MODES	1	COMBINATION SPEED OVEN	SINGLE WALL OVEN	UPPER	LOWER
Microwave Oven	Broil	Yes	N/A	N/A	N/A
		800W + 800W	N/A	N/A	N/A
	Convection Sear (Power Convection)	Yes (3230W)	N/A	N/A	N/A
	,	100°F (40°C) - 450°F (230°C)	N/A	N/A	N/A
	Speed Convection Sear	Yes	N/A	N/A	N/A
	Speed Broil	Yes	N/A	N/A	N/A
	Add 30 seconds	Yes	N/A	N/A	N/A
	Defrost	Yes	N/A	N/A	N/A
	Auto Cook (No Sensor)	Yes	N/A	N/A	N/A
	Sense Cook™ (Sensor Cook)	Yes	N/A	N/A	N/A
	Convection Sear Auto Cook	Yes	N/A	N/A	N/A
	Healthy Fry (Slim Fry)	Yes	N/A	N/A	N/A
	Healthy Choice (Fit Choice)	Yes	N/A	N/A	N/A

#### Cutout Dimensions





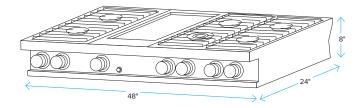
Gas or induction cooktops may be installed over this oven. See installation guides for cutout dimension information and installation instructions.

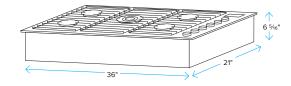
SINGLE OVEN CUT- OUT DIMENSIONS	30" SINGLE OVEN CUTOUT, STANDARD INSTALLATION	30" SINGLE OVEN CUTOUT, FLUSH INSTALLATION
A	28 ½"	30 ¼"
В	27 1/4"	29"
С	Min. 31"	Min. 31"
D	Min. 22"	Min. 22"
E	Max. 9 ½"	Max. 9 ½"
F	23 ½"	24 %"
G	N/A	7/e"
Н	N/A	1 3/8"

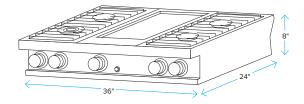
CUTOUT DIMENSIONS	30" COMBINATION OVEN STANDARD INSTALLATION	30" COMBINATION OVEN FLUSH INSTALLATION	30" DOUBLE WALL OVEN STANDARD INSTALLATION	30" DOUBLE WALL OVEN FLUSH INSTALLATION
Α	28 ½"	30 ¼"	28 ½"	30 ¼"
В	42 1/4"	43 11/16"	50 ¼"	51 %"
С	12"	12"	12"	12"
D	Min. 30 1/2"	Min. 30 ½"	Min. 47"	Min. 47"
E	Max. 9 1/2"	Max. 9 1/2"	Max. 9 ½"	Max. 9 1/2"
F	23 ½"	24 %"	23 ½"	24 %"
G	N/A	7/s"	N/A	7/s"
Н	N/A	1 3/8"	N/A	1 3/8"

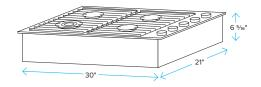
COOKING MODES		COMBINATION SPEED OVEN	SINGLE WALL OVEN	DOUBLE WALL OVEN - UPPER	DOUBLE WALL OVEN - LOWER
Oven	Rack Positions	6	6	6	6
	Bake	175°F (80°C) - 550°F (285°C)			
	Broil	Low - High	Low - High	Low - High	Low - High
	Convection Bake	175°F (80°C) - 550°F (285°C)			
	Convection Roast	175°F (80°C) - 550°F (285°C)			
	Convection Broil	175°F (80°C) - 550°F (285°C)			
	Steam Bake	230°F (110°C) - 550°F (285°C)	230°F (110°C) - 550°F (285°C)	230°F (110°C) - 550°F (285°C)	N/A
	Steam Roast	230°F (110°C) - 550°F (285°C)	230°F (110°C) - 550°F (285°C)	230°F (110°C) - 550°F (285°C)	N/A
	Four Part Dual Pure Convection	175°F (80°C) - 550°F (285°C)			
	Pure Convection Sear		Cooking Progress	Cooking Progress	Cooking Progress
		175°F (80°C) - 550°F (285°C)	175°F (80°C) - 475°F (245°C)	175°F (80°C) - 475°F (245°C)	175°F (80°C) - 475°F (245°C)
			Preheating, Searing	Preheating, Searing	Preheating, Searing
			250°F (120°C) - 550°F (285°C)	250°F (120°C) - 550°F (285°C)	250°F (120°C) - 550°F (285°C)
	Additional Modes				
	Keep Warm	YES	YES	YES	YES
	Proof 1	95°F (35°C)	95°F (35°C)	95°F (35°C)	95°F (35°C)
	Proof 2	105°F (40°C)	105°F (40°C)	105°F (40°C)	105°F (40°C)
	Pizza Stone Bake Mode	Yes	Yes	YES	YES
	Dehydrate	Yes	Yes	YES	YES
	Gourmet Cook	Yes	Yes		
	Instant Heat™	Yes	Yes	YES (Conv.Bake / Conv.Roast)	YES (Conv.Bake / Conv.Roast)
	Temperature Probe	Yes	Yes	YES	YES
ACCESSORIES		COMBINATION SPEED OVEN	SINGLE WALL OVEN	DOUBLE WALL OVEN - UPPER	DOUBLE WALL OVEN - LOWER
Microwave Oven	Turn Table (OptiTray™)	1	N/A	N/A	N/A
	Wire Rack (MWO)	2	N/A	N/A	N/A
	EvenPlate™	1	N/A	N/A	N/A
Oven	Standard Racks (Oven)	1	1	1	1
	Glide Racks	2	2	2	2
	Water Reservoir	1 (Lower)	1	1	N/A
	Temperature Probe	1	1	1	N/A
	Cookie Sheets (3)	Optional	Optional	Optional	Optional
TECHNICAL DETAILS		COMBINATION SPEED OVEN	SINGLE WALL OVEN	DOUBLE WALL OVEN - UPPER	DOUBLE WALL OVEN - LOWER
Microwave Oven	Power Level	950W			
Oven	AMP	40	30		0
	Volts (V)	240/208	240/208	240/208	
	Frequency (Hz)	60	60	60	
	Energy Source	Electric	Electric	Ele	ctric

### Rangetop / Gas Cooktop Specifications

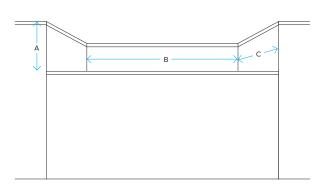


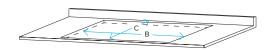






Cutout Dimensions

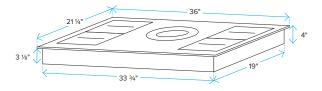


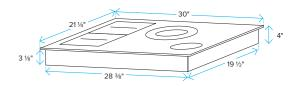


CUTOUT DIMENSIONS	48" RANGETOP	36" RANGETOP	36" GAS COOKTOP	30" GAS COOKTOP
Α	7 3/4"	7 3/4"	N/A	N/A
В	47"	35"	34 11/16"	28 11/16"
С	24" (Min.)	24" (Min.)	19 ¾"	19 ¾"

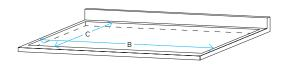
	48" RANGETOP	36" RANGETOP	36" GAS COOKTOP	30" GAS COOKTOP
Model	DTT48M976	DTT36M974	DTG36M955	DTG30M954
Color	Silver or Graphite Stainless Steel			
DIMENSIONS	48" RANGETOP	36" RANGETOP	36" GAS COOKTOP	30" GAS COOKTOP
Cooktop Dimensions (H × W × D)	8" × 48" × 24"	8" × 36" × 24"	6 5/16" x 36" x 21"	6 5/16" × 30" × 21"
Required Cutout Dimensions (H × W × D)	7 3/4" × 47" × 24" (min.)	7 ¾" × 35" × 24" (min.)	- × 34 11/16" × 19 3/4"	- × 28 11/16" × 19 3/4"
BURNER PERFORMANCE	48" RANGETOP	36" RANGETOP	36" GAS COOKTOP	30" GAS COOKTOP
Total Number of Cooktop Burners	6	4	5 (Brass)	4 (Brass)
Left Front Burner (BTU)	18,000, Dual burner	18,000, Dual burner	9,500 Dual-stack, sealed	18,500, Dual burner
Left Rear Burner (BTU)	16,000, Dual-stack, sealed	16,000, Dual-stack, sealed	9,500 Dual-stack, sealed	13,000, Dual-stack, sealed
Center Burner Power (BTU)	N/A	N/A	18,500 Dual burner	N/A
Center Front (BTU)	22,000 Dual burner	N/A	N/A	N/A
Center Rear (BTU)	16,000 Dual-stack, sealed	N/A	N/A	N/A
Right Front Burner (BTU)	9,000 Dual-stack, sealed	22,000, Dual burner	13,000 Dual-stack, sealed	9,500 Dual-stack, sealed
Right Rear Burner (BTU)	16,000 Dual-stack, sealed	9,000, Dual-stack, sealed	13,000 Dual-stack, sealed	9,500 Dual-stack, sealed
GRIDDLE	48" RANGETOP	36" RANGETOP	36" GAS COOKTOP	30" GAS COOKTOP
Electric	1400W	1400W	N/A	N/A
CONTROL FEATURES	48" RANGETOP	36" RANGETOP	36" GAS COOKTOP	30" GAS COOKTOP
Illumina™ Knobs	Yes	Yes	N/A	N/A
LED Ambient Lighting	Yes	Yes	N/A	N/A
Wi-Fi Hood Connectivity	Yes	Yes	Yes	Yes
Automatic Reignition	Yes	Yes	Yes	Yes
INSTALLATION	48" RANGETOP	36" RANGETOP	36" GAS COOKTOP	30" GAS COOKTOP
Gas Type	Natural Gas/ Liquid Propane	Natural Gas/ Liquid Propane	Natural Gas	Natural Gas
Installation Type	Slide-in	Slide-in	Low-Profile (Flush)	Low-Profile (Flush)
AMP	15	15	15	15
Volts (V)	120	120	120	120
Frequency (Hz)	60	60	60	60
Energy Source	Gas	Gas	Gas	Gas
ACCESSORIES	48" RANGETOP	36" RANGETOP	36" GAS COOKTOP	30" GAS COOKTOP
Grates	Indluded	Included	Included	Included
Wok Ring	Included	Included	Included	Included
Brass Burner Caps	Included	Included	Included	Included
Black Burner Caps	Included	Included	Included	Included
LP Conversion Kit	N/A	N/A	Yes	Yes

### Induction Cooktop Specifications





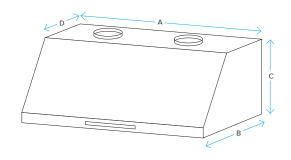
Cutout Dimensions

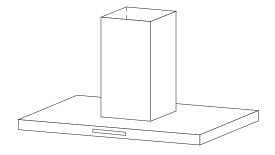


CUTOUT DIMENSIONS	36" INDUCTION COOKTOP	30" INDUCTION COOKTOP
A	N/A	N/A
В	33 %" - 34"	28 ½" - 28 11/16"
С	19 1/8" - 19 3/16"	19 %6" - 19 5/8"

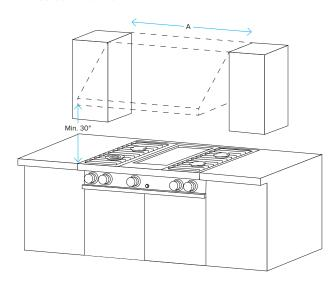
SIZE	36"	30"
Model Number	DTI36M977BB	DTI30M977BB
DIMENSIONS	36"	30"
Appliance Dimensions (H × W × D)	4" × 36" × 21 1/4"	4" × 30" × 21 1/4"
Required Cutout Dimensions (W × D)	33%" - 34" × 191⁄s" - 19¾6"	28½" - 281¼6" × 19¾6" - 195%"
Minimum Distance from Counter Front	11/2"	11/2"
Minimum Distance from Rear Wall	11/7"	11/5"
CONTROLS	36"	30"
7" LCD Control Panel with Guided Cooking	Yes	Yes
SURFACE	36"	30"
Color	Black Glass	Black Glass
FEATURES	36"	30"
Residual Heat Indicator	Yes	Yes
Child Lock	Yes	Yes
Kitchen Timer	Yes	Yes
Guided Cooking w/ Video	15	15
Pause	Yes	Yes
Power Level setting	9 + Power Boost	9 + Power Boost
Quick stop	Yes	Yes
Simmer/Melt	Yes	Yes
Power On/Off	Yes	Yes
ADDITIONAL FEATURES	36"	30"
Auto Pan Detection	Yes	Yes
Sound On/Off	Yes	Yes
Demo Mode	Yes	Yes
Bluetooth® Connect	Yes	Yes
Integrated Wi-Fi / iQ Control	Yes	Yes
Hood Auto Connectivity	Yes	Yes
VirtualFlame™	Yes	Yes
POWER	36"	30"
Total Number of Cooktop Zones	9	6
Flex Zone™ Left Front	1800W / 2600W(B)	1800W / 2600W(B)
Flex Zone Left Rear	1800W / 2600W(B)	1800W / 2600W(B)
Power Coil Center	3600W / 4800W(B)	3600W / 4800W(B)
Flex Zone Right Front	1800W / 2600W(B)	1400W / 1800W (B)
Flex Zone Right Rear	1800W / 2600W(B)	N/A
Zones with Booster	7	5
ELEMENT SIZE	36"	30"
Flex Zone Left	81/s"W × 15%25"D	7¹9⁄20"W × 15 ⁄⁄25" D
Flex Zone Right	81/s"W × 15%25"D	7¹½20"W × 15½5" D
Center Heating Element	7"/11" Power Coil™ (VF)	7"/11" Power Coil™ (VF)
Right Rear Heating Element	N/A	6" Power Coil ™ (VF)
TECHNICAL DETAILS	36"	30"
Flex Zone Power	3300W / 3600W (B)	3300W / 3600W (B)
Watts (W)	10.8 kW / 9.5 kW	10.8 kW / 9.5 kW
Volts (V)	240V/280V	240V/280V
AMP	40	40
Frequency (Hz)	60	60
Energy Source	Electric	Electric


### Ventilation Specifications





Cutout Dimensions





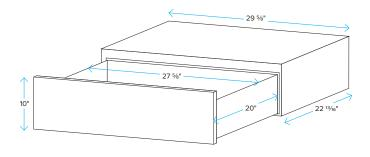
Island Hood dimensions coming soon

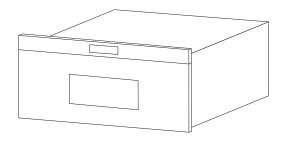
WALL HOOD PRODUCT DIMENSIONS	30"	36"	48"
A	29 %"	35 %"	47 %"
В	24"	24"	24"
С	18"	18"	18"
D	11 %"	11 %"	11 1/8"

TYPE	WALL MOUNT PRO RANGE HOOD	ISLAND HOOD	
Available Sizes	30" / 36" / 48"	36" / 48"	
Color	Silver or Graphite Stainless Steel	Silver or Graphite Stainless Steel	
Product Dimensions (H × W × D)	30" Wall Hood Dimensions: 18" × 29½" × 24" 36" Wall Hood Dimensions: 18" × 35½" × 24" 48" Wall Hood Dimensions: 18" × 47½" × 24"	TBD	
Model Number	DHD30M967 DHD36M987 DHD48M987	DHD36M967 DHD48M967	
GENERAL FEATURES			
Venting Type	Exterior	Exterior / Recirculation	
HOOD TYPE			
Fan CFM	699 CFM (30" / 36") / 1200 CFM (48")	600 CFM (36") / 1200 CFM (48")	
Light Type	LED ×4 light intensities	LED ×4 light intensities	
Number of Fan Speeds	4 (3-Step + Booster)	4 (3-Step + Booster)	
Removable Filter	Yes	Yes w/ Aspirational Cover	
Filter Type	Baffle Filter	Mesh Filter	
CONTROL FEATURES			
Control Location	Front - centered	Front - centered	
Control Type	Touch	Touch	
Auto Sensing Control	Yes - Heat Sensor	Yes - Heat Sensor	
Bluetooth®	Hood Connectivity	Hood Connectivity	
Bluetooth® On/Off Button	Control Display	Control Display	
Auto Connectivity Button	Control Display	Control Display	
Mobile Monitoring	Yes	Yes	
Mobile Fan Speed	Yes	Yes	
Mobile Lighting On/Off	Yes	Yes	
Mobile Power Control	Yes	Yes	

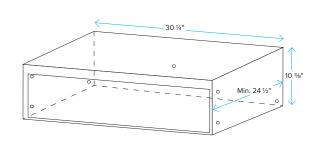
### Warming Drawer & Microwave Specifications

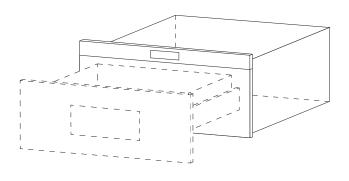
#### Dimensions





#### Cutout Dimensions

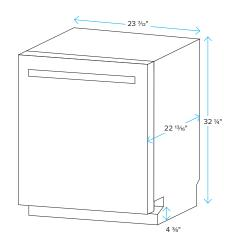


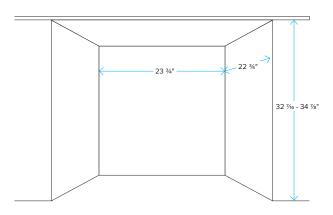


	WARMING DRAWER
Model Number	DWR30M977
Available Colors	Silver or Graphite Stainless Steel
DIMENSIONS	
Appliance Dimensions (H × W × D)	10" × 29 5/8" × 22 <sup>13</sup> /16"
Required Cutout Dimensions (H × W × D)	10 3/8" × 30 1/4" × 24 1/2" (Min.)
GENERAL FEATURES	
Capacity (cu. ft.)	1.6
One-Touch Push-to-Open Door	Yes
Telescopic Rail	Yes
Anti-Slip Mat	Yes
Automatic Shut-Off Timer	Yes
Half Racks	Yes
MODES	
Proof	85°F - 120°F
Low	121°F - 160°F
Medium	161°F - 190°F
High	191°F - 220°F
MENU	
Bread Proofing	Yes
Slow Cooking	Yes
Food Warming	Yes
Rapid Heat Up	Yes
CONTROL FEATURES	
Touch Control	Yes - Electric (LED Display)
Settings	1 Hr., 2 Hr., 3 Hrs., 4 Hrs., Set Time (Max 12 Hrs.)
TECHNICAL DETAILS	
Heat Element	500W
AMP	15
Volts (V)	120
Frequency (Hz)	60
Energy Source	Electric

	MICROWAVE IN-A-DRAWER
Model	DMR30M977
Design	Silver or Graphite Stainless Steel
DIMENSIONS	
Appliance Dimensions (H $\times$ W $\times$ D) (in.)	TBD
Required Cut-out Dimensions (H $\times$ W $\times$ D) (in.)	TBD
GENERAL FEATURES	
Capacity	1.2 Cu. Ft.
Size	30"
Drawer	Open / Close Touch Control
Rail	Telescopic rail
Control Panel	Touch Control
Auto Start	Yes
Child Lock Feature	Yes
MODES	
Beverage	Yes
Defrost	Yes
Easy Minute	Yes
Keep Warm	Yes
Melt	Yes
Popcorn	Yes
Reheat	Yes
Sensor Cook	Yes
Soften	Yes
Warm	Yes
TECHNICAL SPECIFICATIONS	
Max power consumption	950W
AMP	15
Volts (V)	120
Frequency (Hz)	60

Dimensions Cutout Dimensions





MODEL NUMBER		DDW24M999US	
Color		Silver or Graphite Stainless Steel	
DIMENSIONS			
Appliance Dimensions (H × W × D)		32 ¼" × 23 ¾2" × 22 ¹¾6"	
Appliance Dimensions with Legs Extended (H × W × D)		34 ½" × 23 ½" × 22 ¾"	
Cutout Dimensions (H		32 % <sub>6</sub> - 34 %" x 23 ¾" x 22 ¾"	
DESIGN FEATURES	2,	52 /N 51 /N X25 /4 X22 /4	
Install Type		Built under	
Control Type		Hidden touch	
Washing Type		WaterWall™ 2.0	
Integrated Wi-Fi/iQ C	ontrol	Yes	
GENERAL FEATURES		163	
Tub Material		Stainless Steel	
Leakage Sensor		Yes	
Cancel & Drain Butto	in.	Yes	
PERFORMANCE	11	ies	
Capacity (Place Setting	20	14	
Energy Star	ng)	Yes	
Annual Consumption	(I/Mh/yoar)	239	
Water Consumption (		3.2	
	(galloris/cycle)		
Auto Release™ Dry		Yes 42	
Noise Level (dBA)			
Cycle time @ Normal	(min)	114 - 150	
PROGRAMS			
Auto		Yes	
Normal		Yes	
Heavy		Yes	
Delicate		Yes	
Express 60		Yes	
Rinse Only		Yes	
Self Clean		Yes	
OPTIONS			
Half Load (Lower Rac		Yes	
Zone Booster (Left or	nly)	Yes	
Speed Booster		Yes	
Hi-Temp Wash		Yes	
Sanitize (NSF Certifie	ed)	Yes	
Delay Start		Yes (1-24H)	
Upper Rack	Basket Handle	Yes (Metal Plate)	
	Foldable cup shelves	Yes (Wire)	
	Adjustable Height	Yes (One-touch)	
	Adjustable Tines (Number)	Yes (2)	
Lower Rack	Basket Handle	Yes (Metal Plate)	
	Fold Down Tines	Fully fold-down	
	Max Dish loading	12"	
Cutlery Basket	Cutlery Tray (3rd Rack)	Yes (3rd Rack)	
Cutlery Basket		Yes (Mini)	
TECHNICAL DETAILS			
Electrical(Volts/Hz/Amps)		120/60/15	
Heater Watts		1100 W	
Heater Watts		60~100 W	
Heater Watts Circulation Motor		60~100 W	
		60~100 W 30 W	



### Contact Dacor

TOLL FREE: 800.793.0093

MAIN: 626.799.1000

customerservice@dacor.com

www.dacor.com

14425 Clark Avenue City of Industry, CA 91745

### Limited Warranty Information

#### Refrigerators and Freezers

Limited, entire appliance, parts and labor on any part of the refrigerator or freezer: 2 Year

Limited warranty for sealed refrigeration or freezer system; parts and labor: 3rd to 6th Year

Limited Warranty for sealed refrigeration or freezer system; parts only: 7th to 12th Year

#### Pro Dual-Fuel Steam Ranges

Limited, parts and labor: 1 Year

#### Wall Ovens

Limited, parts and labor: 1 Year

#### Pro Rangetops

Limited, parts and labor: 1 Year

#### Induction Cooktops

Limited, parts and labor: 1 Year

#### Gas Cooktops

Limited, parts and labor: 1 Year

#### Ventilation

Limited, parts and labor: 1 Year

#### Dishwasher

Limited, parts and labor: 1 Year

<sup>©</sup>Copyright 2017 Dacor, Inc. All rights reserved

 $<sup>^{\</sup>text{TM}}$  and  $^{\text{C}}$  terms are registered trademarks of Dacor.

Bluetooth® is a registered trademark owned by Bluetooth SIG, Inc.



