LORENZO 44401


PALLISER[®]



SOFABED MECHANISM



SINGLE NEEDLE TOP STITCHING



STANDARD PREMIUM FOAM



ESPRESSO WOOD

OPTIONS

Espresso Wood Leg Chrome Leg Spindle Wood Espresso Leg Black LED Cup Holder Stainless Steel Cup Holder Antique Brass Cup Holder Metal Table With Grommet Black Table With Grommet Grommet Only

FRAME

All Palliser frames are constructed from engineered wood products, hardwood or softwood; joints are pinned and glued for uniformity and strength.

SEATING COMFORT

Attached seat cushions feature a high-resiliency, high density foam core with a polyester wrap Semi-attached back cushions with fibre filling Back Suspension: 100% premium elastic webbing to provide consistent comfort and support. Seat Suspension: 100% premium elastic webbing, engineered to provide consistent comfort and endurance.

FUNCTION


USB charging Power recline with button switch and USB Charging COVERS

Fabric Leather Like

Measurements displayed here represent the standard for this series. Some pieces may vary. Options and Add-ons may have an upcharge.

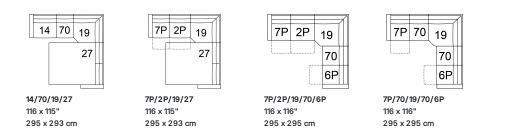
LORENZO 44401

PALLISER[®]



POPULAR CONFIGURATIONS

IA: 32" / 81 cm



DIMENSIONS

Seat Depth: 20" / 51 cm Seat Height: 19" / 48 cm Arm Depth: 38" / 97 cm Arm Height: 27" / 69 cm Reclined Depth: N/A

Dimensions shown as Width x Depth x Height.

Dimensions are correct at the time of printing and are subject to change without notice. Actual measurements for each item may vary from what is shown here. Please allow up to a +/- 1 inch difference. Availability may vary by region.