





Integrated Solid

### **Additional Options**

• Accessory panels are designed for easy installation on Integrated models



### **Key Features**

Nugget Cube:

- Industry Exclusive: U-Choose<sup>™</sup> feature allows you to select ice density
- Industry Exclusive: Interior water dispenser
- Industry Exclusive: Single water filter for ice and water
- Industry Leading: Produces up to 90 lb / 40.8 kg of ice per day
- Industry Leading: Stores 30 lb / 13.6 kg of ice
- Makes cylindrical compressed ice bits approximately  $\,^{3}\!\!/\!\!/\,''$  / 19 mm L x  $\,^{4}\!\!/\!\!2''$  / 13 mm H
- Eco friendly most efficient type of specialty ice
- Adjustable bright white or blue LED lighting (on non-BrightShield models)
- Soft close door with articulating hinge

- Black interior
- Digital touch pad control with blue LED display
- Indicator alert notifies user when cleaning is needed
- Easiest nugget ice machine cleaning process in the industry
- Integrated model requires 3/4" custom door panel and handle (not supplied by U-Line)
- Field reversible door is shipped right-hand hinged
- Built-in or freestanding
- Four adjustable leveling legs
- Factory installed drain pump model recommended if a gravity drain is not accessible

### **Model Details**

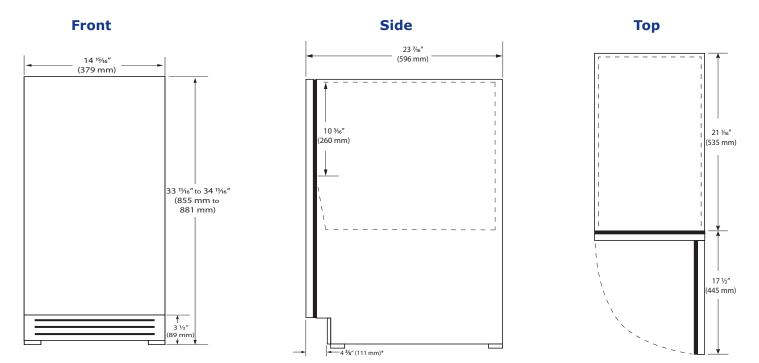
Model	Voltage/Hz	Door Swing	Pump	Finish	Shipping Weight
UHNP315-IS02A	230 / 50	Field Reversible	Pump Included	Integrated Solid	107 lb / 48.5 kg

## Accessories

Model	Description	Finish	Shipping Weight
ULANUGGETCLEAN	Nugget Ice Cleaner (Single 8 oz. bottle)	N/A	1 lb / .45 kg
ULANUGGETFILTER	Replacement Water Filter (3 Class Nugget Ice)	N/A	2 lb / .9 kg
ULAWATERHOOKUP	Braided Water Supply Line Kit	N/A	2 lb / .9 kg
ULASHP15SOLID*	Stainless Handleless Panel Solid	Stainless	6 lb / 2.7 kg

\*Installs on integrated models.

# HNP315 • 15" Nugget Ice Machine • 230v



# **Specifications**

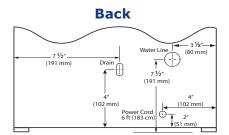
Model	UHNP315-IS02A	
Amps: Running	3	
Dimensions: Product Depth	23 7⁄16″ / 596 mm	
Dimensions: Product Height	33 <sup>11</sup> /16" / 855 mm	
Dimensions: Product Width	14 <sup>15</sup> / <sub>16</sub> " / 379 mm	
ENERGY STAR	Yes	
Ice Production Per Day	90 lb / 40.8 kg	
Ice Storage	30 lb / 13.6 kg	
Panel Height	30" / 762 mm	
Panel Thickness	<sup>3</sup> /4" / 20 mm	
Panel Type	Solid Panel	
Panel Width	14 <sup>15</sup> /16" / 379 mm	
Product Weight: Max	112 lb / 55.3 kg	
Refrigerant Type:	R600a	
Sabbath (Star K Certified)	Yes	

Water Mineral Content Requirements:

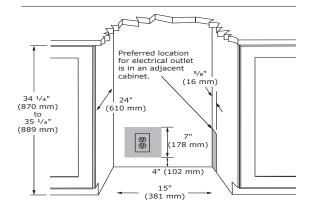
• TDS: Greater than 5 ppm (mg/l) but less than 400 ppm (mg/l)

• Hardness: Less than 200 mg/l (12 gpg) Not recommended for use with softened water

Visit u-line.com/waterfilters to learn about water quality solutions.



## **Cabinet Cut-Out**



### **Installation Notes**

- 15" cutout width sufficient if door protrudes beyond adjacent cabinetry
- No additional clearance is needed for ventilation
- Do not obstruct front grille air flow



Please visit u-line.com to view this model's User Guide & Service Manual. All Specifications are subject to change without notice.